



**April 2024** 

## Letter from the President: Q1 2024



As City National Rochdale's newly appointed President, I am excited to take this opportunity to formally introduce myself and share with you what we have in store for the coming year. Since joining this firm in 2007, I have had the pleasure of working with top-tier investment management and research professionals to deliver the very best solutions to help Advisors and their clients meet their goals. I remain committed to delivering positive changes and ensure that we continue to earn your trust and partnership.

We are investing in people to help lead improved investment performance. We are launching new capabilities to provide more investment insights aligned with a goals-based approach to help clients achieve their personal aspirations. We are introducing improved digital experiences to make staying connected to your relationships easier. We are introducing new communication channels to enhance interactions with portfolio management teams. And we are focused on superior client experience.

These are some of the changes I am committed to delivering. I am dedicated to continuous improvements and always welcome your feedback, which you can share by emailing me directly at gregg.giaquinto@cnr.com. I am confident our future is bright and look forward to what we will achieve together.





**April 2024** 

# Market Update: Markets Adjusting to Higher for Longer



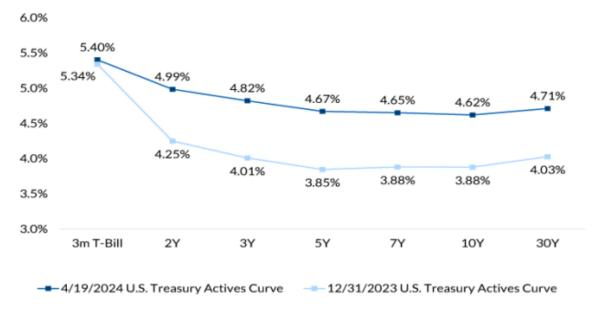
**Charles Luke** 

### **Key Points**

- Expecting positive, but more modest returns ahead and greater volatility
- Sticky inflation likely to keep the Fed patient on rate cuts
- Remain focused on holding quality positions in portfolios

As the calendar turned to 2024, fears of a recession had faded and the U.S. economy was bound for a soft landing. Economic growth was resilient, inflation was cooling and the Federal Reserve was poised to cut interest rates, providing a catalyst for market returns. Goldilocks was back! But we would soon learn that the economy wasn't paying attention to the speed limit. As the data rolled in, Q4 2023 GDP, inflation, retail sales and activity indexes surged above expectations, derailing hopes for rate cuts and sending U.S. Treasury yields back up to 4.7%. As luck would have it (...or not), inflation is sticky and can be volatile, reinforcing our belief in a higher-for-longer environment, and, while it appeared repricing was inevitable, the market shrugged and continued to advance on positive economic data.

### **Chart 1: U.S. Treasury Curve Comparison**



Sources: Bloomberg, CNR Research, as of April 2024.

Information is subject to change and is not a guarantee of future results.

Our work suggests the U.S. economy is on solid footing, and we have recently lowered our risk of recession from 50% to 30%. However, growth is likely to moderate from the robust pace seen over the second half of 2023. We can't change the laws of physics. What goes up must come down, even if this economic environment stands out for its unique ability to resist gravity. The tried-and-true methods for understanding the economy are in a serious slump, and it's clear that high interest rates alone are insufficient to cause a recession. For now, there are no clear short-term vulnerabilities, which underpins our belief that an expansion can continue. But the same forces that power growth can put pressure on inflation, which is likely to keep rates high for longer than anticipated. This may not be the worst problem for the market, but it does change the dynamics for the Fed.

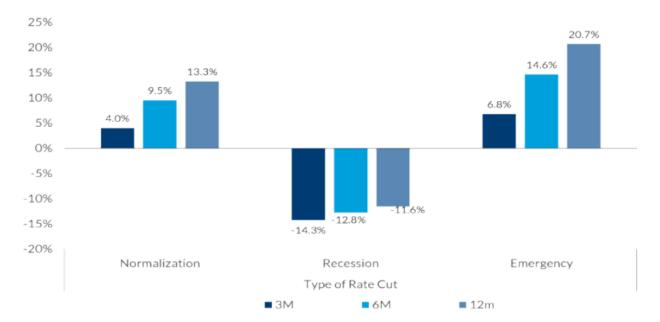
The markets are eager for the first rate cut, but the data dependency of the Fed is making it tough to stay on the projected path of two to three cuts this year. We would prefer the Fed act when there is clear confirmation of sustainably lower inflation instead of risking an overheated scenario. It's reasonable to assume the Fed is acutely aware of the double inflation top of the 1970s and is not interested in seeing double inflation for itself. The good news is that high policy rates will continue to create opportunities in the bond market, and current rate levels are attractive as an entry point for our clients comfortable with extending maturities. Given a consensus that the 10-year U.S. Treasury yield will fall before the end of 2024, we have high conviction it's a good trade.

What is very clear to us is that the Fed is done hiking interest rates. The big picture is still one in which monetary policy will become looser over the next 12 months, a helpful force for the economy and financial markets. Stock market performance is influenced by the stance of the Fed and, when rates are being normalized as opposed to being slashed in an emergency, stocks tend to do well. Going back to 1984, when rates were cut as part of a normalization process, the S&P500 rose 13.25% on average. There is a strong case that the equity market can continue to move higher, but at current valuations and with a more patient Fed, scrutiny of the current run is intensifying.

Over the past five months, the S&P500 is up 25.3%, which is the seventh time the index has gained more than 25% since WWII over a five-month span. The near-term historical experience is mixed and over one-month periods after hitting peak returns, the market has been essentially flat. However, over 12 months, the average return is 21.1%. So, it wouldn't be out of the ordinary to see a decline in the market, especially in light of the intensifying geopolitical conflicts, but we believe investors should stay the course and use any significant pullbacks as an opportunity to add to equity exposure. While we can't ignore the elevated anxiety over what's happening globally, a sustained selloff in stocks is much more likely to be caused by a U.S. domestic economic problem than an international war.

**Chart 2: S&P 500 Performance** 

**After First Fed Rate Cut** 

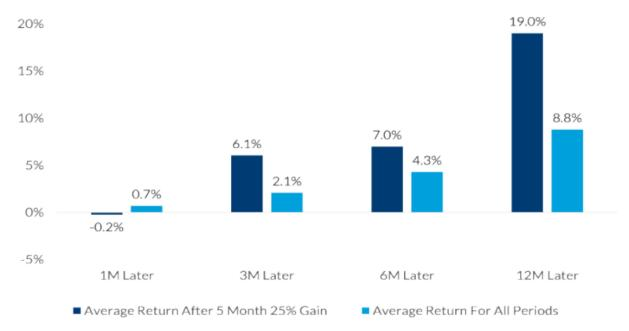


Sources: FactSet, St. Louis Fed, as of April 2024.

Information is subject to change and is not a guarantee of future results.

Still, valuation is quite high at over 21x, and the biggest risk to the market is likely twofold. First, any unwind of earnings expectations or a stumble during earnings season could result in a move lower. Second, the current level of interest rates will eventually become a headwind, especially if the Fed stays on hold. With very high expectations, earnings growth will need to come through to justify extended valuations; at market consensus above 11% for FY2024, there's quite a bit of downside to the estimates and limited upside. Given the amount of the liquidity that came into the market during the pandemic, the increase in rates has not been felt fully, but that clock is ticking. Together with rising geopolitical risk, it's very likely that we will see a stumble or two this year.

### **Chart 3: S&P 500 Performance**



Source: Ned Davis Research, as of February 2024.

Indices are unmanaged, and one cannot invest directly in an index. Index returns do not reflect a deduction for fees or expenses.

Past performance is no guarantee of future results.

But we think we're ready for this. While our defensive exposure has come down, our core equity portfolio remains focused on quality, holding reasonably valued companies with strong fundamentals and growth prospects. For clients seeking additional capital appreciation, we've increased exposure to mid- and small-cap companies, which have lagged the rally but should benefit from improved confidence in the economic outlook and a broadening in market participation. History also suggests dividend stocks are attractively priced, and dividend growth can provide more income-oriented investors with the potential for a hedge against inflation.

In Fixed Income, we have yet to materially extend duration on a relative basis, but we are just fine with benchmark duration. The key is for investors with long-term time horizons and income needs to take the plunge into longer maturity strategies, especially if they are holding cash. While price appreciation in bonds may be limited until inflationary pressures abate, yield levels on high-quality fixed income continue to provide attractive opportunities. In fact, this is the first time in many years that investors have been able to take advantage of a divergence in asset classes. We see a rich set of opportunities across the bond market that was previously only a pipe dream two years ago.

Given the current economic advantages, asset allocation options and higher rates, we do expect positive returns to continue for well-balanced portfolios. However, going forward we expect more modest returns, and we are positioning portfolios to remain durable in an environment with structurally higher interest rates. As investors reset expectations within a longer-term market advance, more divergence is likely, which will demand greater flexibility and active management with an opportunistic approach to take advantage of any dislocations the market offers. We will be looking for such opportunities at some point in the months ahead to add quality investments to portfolios, as well as to think about diversifying portfolios for a potential broadening of market leadership.

### **Important Information**

The views expressed represent the opinions of City National Rochdale, LLC (CNR) which are subject to change and are not intended as a forecast or guarantee of future results. Stated information is provided for informational purposes only, and should not be perceived as personalized investment, financial, legal or tax advice or a recommendation for any security. It is derived from proprietary and non-proprietary sources which have not been independently verified for accuracy or completeness. While CNR believes the information to be accurate and reliable, we do not claim or have responsibility for its completeness, accuracy, or reliability. Statements of future expectations, estimates, projections, and other forward-looking statements are based on available information and management's view as of the time of these statements. Accordingly, such statements are inherently speculative as they are based on assumptions which may involve known and unknown risks and uncertainties. Actual results, performance or events may differ materially from those expressed or implied in such statements.

All investing is subject to risk, including the possible loss of the money you invest. As with any investment strategy, there is no guarantee that investment objectives will be met, and investors may lose money. Diversification may not protect against market risk or loss. Past performance is no guarantee of future performance.

There are inherent risks with equity investing. These risks include, but are not limited to stock market, manager, or investment style. Stock markets tend to move in cycles, with periods of rising prices and periods of falling prices.

There are inherent risks with fixed income investing. These risks may include interest rate, call, credit, market, inflation, government policy, liquidity, or junkbond. When interest rates rise, bond prices fall.

### **Index Definitions**

S&P 500 Index: The S&P 500 Index, or Standard & Poor's 500 Index, is a market-capitalization-weighted index of 500 leading publicly traded companies in the US It is not an exact list of the top 500 US companies by market cap because there are other criteria that the index includes.

Non-deposit investment Products are: • not FDIC insured • not Bank guaranteed • may lose value

© 2024 City National Bank. All rights reserved.





**April 2024** 

Core Equity: Increasing
Cyclical Exposure in
Response to Improved
Economic Outlook



Amy Chen
Director

### **Key Points**

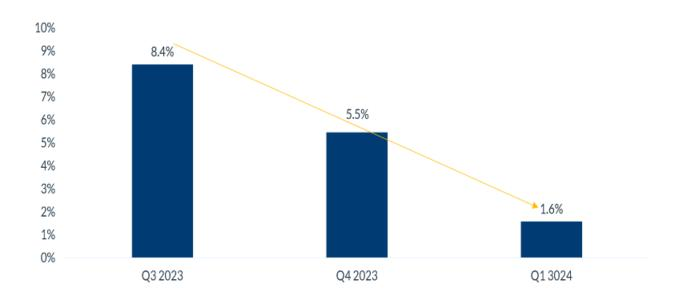
- Continue to focus on beneficiaries of key Digital Revolution theme.
- Proactive steps taken increase quality and upside return potential.

Since last fall, our confidence in the outlook for the U.S. economy has improved, as a resilient consumer and prospects for a normalization of monetary policy materially lower recession risk. Given this backdrop, the outlook for corporate profit growth has improved as well, and we have been methodically lowering our defensive tilt in core equity portfolios while increasing our exposure to stocks that would benefit from prospects of better and more sustained economic growth. We have also narrowed our focus on stocks in our digital revolution theme to those that are best positioned for spending on artificial intelligence.

The nonstop upward momentum in the equity markets from the October lows continued over the first quarter, with the S&P 500 rising 10.5%. Our Core Equity Strategy increased 8%, net of fees, while our Aggressive Core Strategy increased 9.6%, net of fees. As we exited Q1, our largest industry group overweights were in Financial Services +3.5% and Semiconductors +2.1%, and our largest underweights were Tech Hardware -2.7% and Health Care Equipment and services -1.9%. Performance lagged in the Core strategy as a result of negative stock selection in semiconductors, healthcare and pharmaceutical stocks that more than offset outperformance in Capital Goods, Financial Services and Consumer Staples.

### **Chart 1: CNR Core Equity Strategy**

### **Defensive vs. Cyclical Tilt**



Source: FactSet, CNR Research, as of March 2024. Information is subject to change and is not a guarantee of future results.

In addition to increasing cyclical exposure in strategies, we have taken proactive steps to lower our tracking error, raise our quality rank and increase the upside potential of the portfolio by either taking profits in stocks that did very well in 2023 or selling stocks with fundamental disappointments. We are optimistic these adjustments will enhance the return potential of the strategy on both an absolute and relative basis.

### **Chart 2: Quality Rank**



Source: FactSet, CNR Research, as of March 2024. Information is subject to change and is not a guarantee of future results. Indices are unmanaged, and one cannot invest directly in an index.

### **Important Information**

The views expressed represent the opinions of City National Rochdale, LLC (CNR) which are subject to change and are not intended as a forecast or guarantee of future results. Stated information is provided for informational purposes only, and should not be perceived as personalized investment, financial, legal or tax advice or a recommendation for any security. It is derived from proprietary and non-proprietary sources which have not been independently verified for accuracy or completeness. While CNR believes the information to be accurate and reliable, we do not claim or have responsibility for its completeness, accuracy, or reliability. Statements of future expectations, estimates, projections, and other forward-looking statements are based on available information and management's view as of the time of these statements. Accordingly, such statements are inherently speculative as they are based on assumptions which may involve known and unknown risks and uncertainties. Actual results, performance or events may differ materially from those expressed or implied in such statements.

Investing involves risk including loss of principal. The market price of a security may move up and down, sometimes rapidly and unpredictably. The securities of mid-cap companies may have greater price volatility and less liquidity than the securities of larger capitalized companies. Larger, more established companies may be unable to attain the high growth rates of successful, smaller companies during periods of economic expansion. Current and future holdings are subject to risk. There is no guarantee the fund will achieve its stated objective.

### **Index Definitions**

S&P 500 Index: The S&P 500 Index, or Standard & Poor's 500 Index, is a market-capitalization-weighted index of 500 leading publicly traded companies in the US It is not an exact list of the top 500 US companies by market cap because there are other criteria that the index includes.

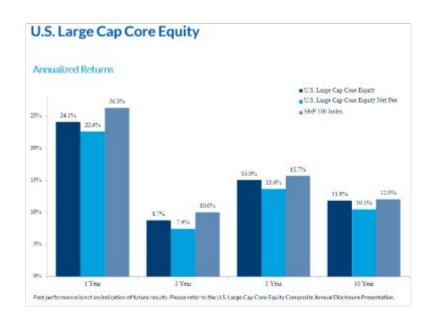
### **Definitions**

P/E Ratio: The price-to-earnings ratio (P/E ratio) is the ratio for valuing a company that measures its current share price relative to its earnings per share (EPS).

City National Rochdale Proprietary Quality Ranking formula: 40% Dupont Quality (return on equity adjusted by debt levels), 15% Earnings Stability (volatility of earnings), 15% Revenue Stability (volatility of revenue), 15% Cash Earnings Quality (cash flow vs. net income of company) 15% Balance Sheet Quality (fundamental strength of balance sheet).

\*Source: City National Rochdale proprietary ranking system utilizing MSCI and FactSet data.

\*\*Rank is a percentile ranking approach whereby 100 is the highest possible score and 1 is the lowest. The City National Rochdale Core compares the weighted average holdings of the strategy to the companies in the S&P 500 on a sector basis. As of September 30, 2022. City National Rochdale proprietary ranking system utilizing MSCI and FactSet data.





U.S. Large Cap C	OICL	quity						
GIPS Report								
	2022	2021	2000	2029	2018	2017	2058	2015
Composite Gross Return (N)	-20.4	30.2	15.1	35.6	-0.0	26.2	6.7	16
Composite Net Setum (N)	-215	20.7	13.8	342	-6.5	24.7	64	2.4
Beachmark Return (N)	18.1	26.7	184	355	44	21.8	12.0	14
Internal Dispersion (N)	14	20	9.9	1.9	0.7	90	0.0	1.7
Composite 3-Year Standard Deviation (90)	205	16.2	16.9	26.7	30.6	10.1	110	11.1
Bonchmark 3-Year Standard Deviation (NI	21.2	17.4	18.8	12.1	11.0	10.1	10.7	10.6
Number of Portfolios at Year End	18	22	14	23	6	35	25	35
Composite Assets at Year-End (5 ME	368	496	444	357	273	267	219	222
from Asserts at Year-End (E.M.)	53,106	55,007	46,003	42.731	34,379	32.662	26.272	77584
and precedures for constrying with all the equilicable no toral maintenance, as well as the calculation, presented the U.S. takes Cap Core Equilty Composite has hed a pe	gainsments of the Green, and distribution	Phistonianis, Wo of partonness, h	offication provides are been designed	sexuses or what in completes wit	that the firm's pake It the GPS standar	ins and procedures to and have been in	related to compo replacemented on a t	ohis and pool ion-wide-bar
and an confusion for committing with all the applicable for their meditions as a well as the calculation, present at the U.S. tedge Cap Care Expoly Companies has had a pa- cellable signs relocated. 2 Cry stational location, LLC is a global multi-exect ma- inimateness station and is an efficient of Cay Indicard Man Investment and a superior of Cay Indicard Man, and or Management with a supposed by Cay Indicard Man, and or	gainprents of the G law, and distribution of formation examine agar that invents in I fank, its parent, com- celland with City Is	PS standards, We of participance, It slips for the period this treat informa- pare. City festion scional Asset Han	offication provides are been designed to become \$ 2012 bornd Developed, t and Starik in an affili	essurance on what if in compliance with through Decombs observational Energy late of Royal Black	that the Green pake is the GRS standar of 21, 1920. The se ring and Alternative of Caredo, its part	ins and procedures to and have been in diffication and parts accurties; City Hat art company, On A	related to compo- replacion to discover of common examinal formal Rochdists, 122 dy 2, 2012, Rochs	olto and pool fero wide bar fee reports a fee registers also recentral
and procedures for comparing with all the condicate on the LOS caused for a wind at the condicate personnel. The LOS caused for Care Capital Communities the LOS caused the LOS caused for Care Capital Communities has been de- condicated representations and the condition of the condi- cated the condition of the condition of the following conditions are with an amount of the condition of the temperature with an amount of the condition of the Capital Capital Capital Capital Capital Capital Capital Capital Capital Capital Capital Capital Capital Capital Section Capital Capital Capital Capital Capital Capital Section Capital Cap	gainments of the G ere, and distribution or formerica examine ager that invents in it for it, its parent com- partition of security in informationary in foliage capitalization.	Phistondards. We of partnersers. It fries for the period this tasect into me period (by iterior scional asset into scional asset into scional asset into period good bis. The misimum seco.	offication provides new boser designed to be seen y 1, 2011 tornal Developed, v all thank is an artifi- agencest, a discolo of that made to provi and side for compo-	escuratos on what if is compliance will informational Emergians of Royal Bank of the bank. For the control approximation in \$50 of the bank of \$50 of the bank of \$50.	that the farm's pake is the COPS strategy at 21, 2000. The sering and Altertatives of Corondo, the part COPS compliance at COPS compliance at COPS. The correspondence of COPS. The correspondence of COPS. The correspondence of the corresponden	les and procedures the and have been in elification and part eccurities. City Hat er compens, Or. A erposes, that below the east created, an	miletel to compo- aplamented on a to comerce examined turnel Rochtele, LD Ay S. 2012. Rocht leveld mond Minag y ebjective, fricag i incusted on Deco	ofte and pools from wide has den registers this a registers often and Co rement and Co rement and Co
and procedures for comprising with all the condicate on their involvations, as well as the colorability, presented the U.S. catage Cap Care Capity Companies has had a pa- ceptibility against a Capity Companies has had a pa- ceptibility against a Capity Companies has had a pa- ceptibility of the Capity Capity Capity (Capity Capity Capity Capity Capity Capity Capity Missignment were appeared to Capity Capity Capity and a Physical Capity Capity Capity Capity 2. The U.S. Large Cap Capity Capity Capity 2. Secretary Capity Capity 2. Secretary Capity Capity Capity 2. Secretary Capity Capity 3. Secretary Capity 3. Secretary Capity 3. Secretary Capity 3. Secretary Capity 5. Secretary Capity 5. Secretary Capity 5. Secretary Capity 5. Secretary Capity 5. Secretary 5. Se	paintenants of the Gray, and distribution for the three constitution of the three constitution of lark. Its present coin present with Clin to white three three presents for the three three presents the present of the present of the present of the constitution to the constitution of the present of the constitution the present of the constitution the constitution of the co	Phintendance. We of partnersence is close for the peaker this based, into real game. City Herition account head than order 20, 2003. In previous portfolio The previous account account to the country. Large Carc.	offication provides any bear designed to learning 1, 281.7 foral Developed, i all their is an artifi- agences, a discision of that mak to previously size for artificial for compo- one flourity Compo- one flourity Compo-	encurses on what is compliance with a through Decembe interesting the or foreign time or foreign time. For the bank. For the fact, and includes a State of the control against a State of the complete and the com	that the Sewis palice is the COPS strategy at 21, 2000. The sering and Afternative of Cornells, the part of the Cornells are compliance at COPS. The cornells of COPS. The cornells of cornells described the cornells of cornells described the cornells of cornells described.	Fig. and procedures to and have been in elification and part securities. City Hat or posses, the felties of composes, the felties of composes, the felties of the reason or settled as posses, and through the posses, and the posses, and the posses, and the posses, the	miletel te compo- replanented on a to communication at a larger Rochelsky, LLI Jy S. 3012, Rochel seculation of Minney of Indiana and Minney of Indiana and Communication of Indiana and Indiana or Indiana and Indiana	oths and pools from wide has been reports a C to a register tall meeting onest, and C in insulational colors (in, 201 and), and trip and), and trip
and procedures for comparing with all the condicate on the fundamental as well as the condicate personnel for the U.S. stage Cap Care Capity Companies has had a po- condide speciment and a surface of Capity Companies has had a procedure speciment of the surface of Capity Indicated to Capity Capi	paleoneants of the 6 en, and filter fluction of bottomers acception again that invents in 1 family, the present coin actioner with City to a figure score; the begin capitalization families or resourced the constraint by acception which the contract of the second part of the con- traction of the con- tr	Whiteholders, We of partitionance, it is too for the parties of the parties of the parties of the parties of the toward informational second from socional second from socional second from socional second from the parties of the toward second from the second from the complete second toward second	offication provides and bear designed in bearing 1, 2011 to have been provided to the provided	returneds or what is consolitons will in consolitons will intrough December through December of the Bank. For the Bank of the Bank	that the first pake is the CRM standard or 31,000 to the call the	ins and procedure to and how bears it inflocation and parts accuration. Our has not compare. Our has any compare, the factor are any and associated any compared to any accurate the compared to the factor and the compared to any any accurate the compared to any accurate the compared to a factor and a factor and any accurate the compared to a factor and a factor and a factor and a factor and a factor and a process and a factor and a factor and a factor and a factor and a process and a factor and a factor and a factor and a factor and a process and a factor and a factor and a factor and a factor and a factor and a factor and	related to compare repetition and a compare property of the compare of the compar	who and pools from with has been expected at the expected the expected at the expected at the expected at the expected
and particulation for comparing with all the applicable or interferent interferent control of the control of the U.S. Latge Cap Care Capits C	galeronams at the G are, and filteralisation of bottomics accepting again that invents in it there, it is parent com- ceptional wick Clay in the Charlest Company for halls discretionary for hope calculations for hope calculations for these resurrent the comment of the con- ception of the con- tension of the con- ception of the con- tension of the con- ception of t	White representation to the property of part for memory. A finance of the problem of the problem of the transport of the problem of the transport of the problem of the pro	officiality provides and bear designed in the person of the resigned bear an agent of the person of the resigned bear an agent of the person of the resigned bear an agent of the person of the resigned bear an agent obtained as the person of the resigned bear an agent obtained as the resigned bear an agent of the person of	retrained on what is a completion with the region December of the region December of the region of the their. For the capital approximation of the their. For the capital approximation is 50 time. A complete field and of the feature is 45 time. A complete field and of their features in 45 times and other features and other features are december in the second of their features and other features are december in the second of their institutes and a 500 times.	that the Sevic palicit is the CERS strandle of 31,0000. The series and Albertachies of Cavado, the part EERS clarifolders of Cavado, the part EERS clarifolders of CAVADO. The composition of composition of composition of cavado of composition of cavado of c	ins and procedure to and procedure to and have been in diffication and parts securities. Other has not company, the factor to company, the factor to company, the factor to company, the factor to an a second who was constant and poores and to could be factor to the factor to company to company to the factor to company to company to the factor to company to comp	miletal to compare products of the compare products of	who and pools from with has been expected at the expected the expected at the expected at the expected at the expected
and particularies for comparing with all the applicable on the USA stage Cape Care Capith Companies had been the USA stage Cape Care Capith Companies had a po- laries of the Capith Capith Companies had been COMPANIES of the Capith Companies of Capith Companies (COMPANIES AND ASSESSED ASSESSED AND ASSESSED AND ASSESSED AND ASSESSED AND ASSESSED AND ASSESSED AND ASSESSED ASSESSED AND ASSESSED AND ASSESSED ASSESSED AND ASSESSED ASSESSED AND ASSESSED ASSESSED ASSESSED ASSESSED ASSESSED AND ASSESSED ASSESSED ASSESSED AND ASSESSED	galeraments of the Go in, and distribution of tensives a coatribu- sport that invents in a tare. The parent coat- tion of the parent coat- parent coatribution of the parent coat- parent coatribution of the parent coatribution of the parent coatribution of the parent coatribution of the pa	White indicates, we of performance, it is followed to the period of the	officialism are white as who been designed in between 5, 2011 more of Developmen, 5, 2011 more of Developmen, 2, 2011 more of Development, 2,	consequence on what is a compliance with it is compliance with the right December of Reyal Black in of the bank. For the bank, For the bank, For the bank, For the bank, For the bank provide including in 2004, a complete indicate the bank provided by the Accordance that is seen of the facultary that is willing and in 2004, porthing that we to bank provide a bank provided by the bank provided by the bank provided by the bank provided by the complete in the war.	that the Sevil public is the Carlo Sevil public is standing at 21,0000. The earling and Alterhalber of Canada, the part EPPS Completions is Sevil public in the Canada, the part of Canada, the part of Canada, the Carlo Sevil public is sevil public in the Carlo Sevil public is sevil public in the Carlo Se	les and procedures to and procedures to and have been in difficultion and part securities. Other has not company. On A securities a company, On A securities are procedured as each constant are procedured as each constant are procedured to each of the control of	related to company application of the company ap	other and pools from wide has been register to a register to the control of the c
and procedures for comprising with all the condicate on the development of the condicate on the mediant through the condicate personnel for U.S. cauga Cape Care Capelly Companies has held up condidate upon recognition. The condicate for the condicate control of the condicate condicate control of the condition of Capelland and the Capell	galeronares et the Gra- ier, and distribution of the second and the again that fewers in a larger than the second and professional and the second and the second and distribution of the second of the second and and the second and and the second and the second and and the second and and the second and and the second and the second and and and and and and and a	White headers to the operation of performance, is close for the period of the control of the period of the control of the cont	officiality are visited as whose designed is because it. 2011 to read Developed, if all the first is an artifact in a previous for the province flag all the Composite flag all the conjusted of the composite flag all the composite	consequence on what is a compliance with it is compliance with the right December of Reyal Black in of the bank. For the bank, For the bank, For the bank, For the bank, For the bank provide including in 2004, a complete indicate the bank provided by the Accordance that is seen of the facultary that is willing and in 2004, porthing that we to bank provide a bank provided by the bank provided by the bank provided by the bank provided by the complete in the war.	that the Sevil public is the Carlo Sevil public is standing at 21,0000. The earling and Alterhalber of Canada, the part EPPS Completions is Sevil public in the Canada, the part of Canada, the part of Canada, the Carlo Sevil public is sevil public in the Carlo Sevil public is sevil public in the Carlo Se	les and procedures to and procedures to and have been in difficultion and part securities. Other has not company. On A securities a company, On A securities are procedured as each constant are procedured as each constant are procedured to each of the control of	related to company application of the company ap	who and pool from which has been reduced to the control of the reduced to the red
treaf maintenament, as well as the calculations presented. The U.S. Casing Conf. or Equility Consider has held a pos- positional presentation of the Conf. of	galeroments of the Green in, and distribution of brother and the shadow of bottomers according to the shadow of the shadow larger and the shadow of the shadow of the shadow of the shadow of the shadow of the shadow of the shadow of shadow	White conduction, we or performance, in close for the period of the period of the conduction of the period of the conduction and the conduction are conducted as the impact of the conduction and the condu	officialities are visible as and bear designed for immunity 5, 2013, consideration of the properties of all thanks to an artifi- ial thanks to provious and the sample of the and the sample of the analysis of analysis of analysi	retrained on white in compliance will the reigh December the reigh December the original properties of Regul Bank. For the Cartel against the side includes the side includes the time of 500 wilder feat the december to 100 million and 500 to portfaller than were as bandwark notal 2014, 2012.	that the Sevin public is the Cell's standing of 31, 86th. The very large and After rather of Canada, the parameter of Canada, the parameter Canada, the parameter Canada of the After rather development of composition described and the impact, of a splitter amount of the composition of the compositi	live and procedures to and have been in and have been in elification and parts securities. Oth that are posses, the history and posses, the history are posses, the history process and the possess process and the possess process and the possess and the possess process and the possess and the possess process and the possess possess for the code long 56-trenth period process p	incident the company of implementation of a commercial examination of some commercial examination of My 2, Mort 2, North My 2, Mort 2, North incident of Marinage or influence of Marinage or influence of Marinage or influence of Marinage in control of and a commercial examination or most of excession is possed.	who and pools from which has from which has the respect to C is a register site investigation that investigation which co. Stra which co. Stra which which co. Stra which co. Stra which
and procedures for companying with all the condicate on the development of the condition and a similar time of conditions, presented the U.S. cauge Cape Care Cape Cape Cape Cape Cape Cape Cape Cap	agionemento et the dis- rice, used distribution or to menure a contribu- tion service a contribu- lagar. But il invento i ci- lataria. Sin paesar con- senting and single stage shall be dispersionally stage shall be dispersionally stage shall be dispersionally stage shall be shall be shall be shall be shall be shall be shall be shall be shall be shall be shall be shall be shall be shall b	White headers with the company of the presence	officiality are visited as are been designed to be many 5, 2011 to real beyondoor, 1, 2011 to real beyondoor, 1 and 10 miles of the separate, a discision of the season of	retrained on white in compliance with the resp. Decorder for compliance with the resp. Decorder to the train. For the capital against side includes the side includes the side includes the side and side that and side side that and side side side decording the sides and side sides and sides sides and sides and sides sid	that the Sevin public is the Cell's standing of 31, 86th. The very large and After rather of Canada, the parameter of Canada, the parameter Canada, the parameter Canada of the After rather development of composition described and the impact, of a splitter amount of the composition of the compositi	live and procedures to and have been in and have been in elification and parts securities. Oth that are posses, the history and posses, the history are posses, the history process and the possess process and the possess process and the possess and the possess process and the possess and the possess process and the possess possess for the code long 56-trenth period process p	incident the company of implementation of a commercial examination of some commercial examination of My 2, Mort 2, North My 2, Mort 2, North incident of Marinage or influence of Marinage or influence of Marinage or influence of Marinage in control of and a commercial examination or most of excession is possed.	with and pool from which has been response. Cities response the response to the construction of the response of the response of the portionness and the portionness as returns. To Deviation is a portionness of the portionness o

© 2024 City National Bank. All rights reserved.

Non-deposit investment Products are: • not FDIC insured • not Bank guaranteed • may lose value





**April 2024** 

## **Equity Income: Dividend Growth and Income**



### David A. Shapiro

Director



Tony Hu
Director

### Key points:

- Over the last 10 years, attractive yielding dividend stocks have yielded an average of 4%, and grown dividend income +7% per year.
- Dividend income growth is a potential inflation offset and compounder of value.
- Attractive yielding dividend stocks provide both growing income and potential capital appreciation.

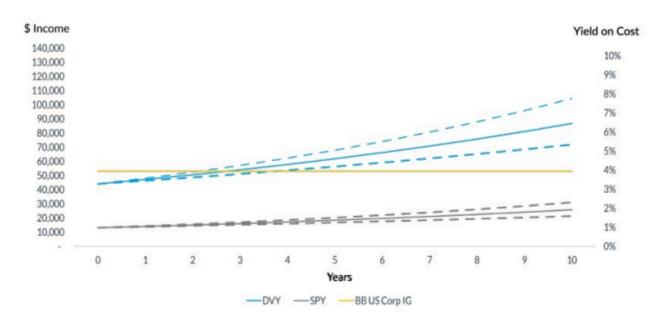
A key characteristic of our attractive dividend universe is its historically consistent, relatively high yield, which can be a meaningful contributor to overall client portfolio income while providing potential equity upside. We expect its income to grow over time, with the potential to offset inflation and compound portfolio value.

Let's take a look at the dividend universe vs. a couple of alternatives.

Over the last 10 years, our dividend universe has averaged a yield of 4%, more than twice as high as the average equity market yield<sup>1</sup> and approximately 50 bps higher than the average yield of corporate bonds<sup>2</sup>. During that time, our benchmark's dividend has increased at a 7% CAGR, slightly ahead of that of the S&P 500 and ahead of inflation (<3%). Fixed income is fixed.

The accompanying chart plots the hypothetical experience looking forward 10 years for these three asset classes using current yields and historical growth rates (the range around each solid line accounts for variance of +/-2% vs. the historical average) and assuming an initial investment in each of \$1m. Within three years, dividend growth raises portfolio income of the attractive dividend universe above that of corporate bonds, even at today's compelling rates, and continues to grow from there. Income from the market portfolio never catches up.

### **Chart 1: Dividend Growth and Income**



Source: Bloomberg, as of March 2024.

Past performance is no guarantee of future results.

Indices are unmanaged, and one cannot invest directly in an index. Index returns do not reflect a deduction for fees or expenses.

DVY: The iShares Select Dividend ETF seeks to track the investment results of an index composed of relatively high dividend paying U.S. equities. The ETF has a fee of .038%.

SPY: The SPDR S&P 500 ETF Trust aims to track the Standard & Poor's (S&P) 500 Index, which comprises 500 large-cap U.S. stocks. The ETF has a fee of .09%.

Moreover, while yield to cost in this example ends up at an approximate 9% yield, history shows that the dividend portfolio is unlikely to trade there. Rather, history suggests it is more likely that the portfolio continues to be priced around that 4% yield. In order for that to be the case, for the yield to remain around that historical average, with income having roughly doubled, portfolio value would have to roughly double as well.

The appropriate mix of income, potential equity appreciation, and volatility is part of the mosaic that our portfolio managers build for clients. That mix can and should be adjusted, as appropriate, over time, based on evolving market conditions and client needs. That our dividend universe provides consistently meaningful and historically growing income gives it an ongoing place in the conversation, in our view.

Within the equity income strategy, given today's normalizing rates and inflation, we have biased stock selection in favor of dividend growth over yield, all else equal, to maximize its potential benefit as an inflation offset.

### **Important Information**

The views expressed represent the opinions of City National Rochdale, LLC (CNR) which are subject to change and are not intended as a forecast or guarantee of future results. Stated information is provided for informational purposes only, and should not be perceived as personalized investment, financial, legal or tax advice or a recommendation for any security. It is derived from proprietary and non-proprietary sources which have not been independently verified for accuracy or completeness. While CNR believes the information to be accurate and reliable, we do not claim or have responsibility for its completeness, accuracy, or reliability. Statements of future expectations, estimates, projections, and other forward-looking statements are based on available information and management's view as of the time of these statements. Accordingly, such statements are inherently speculative as they are based on assumptions which may involve known and unknown risks and uncertainties. Actual results, performance or events may differ materially from those expressed or implied in such statements.

All investing is subject to risk, including the possible loss of the money you invest. As with any investment strategy, there is no guarantee that investment objectives will be met, and investors may lose money. Diversification may not protect against market risk or loss. Past performance is no guarantee of future performance.

There are inherent risks with equity investing. These risks include, but are not limited to stock market, manager, or investment style. Stock markets tend to move in cycles, with periods of rising prices and periods of falling prices.

<sup>&</sup>lt;sup>1</sup> S&P 500 Index

<sup>&</sup>lt;sup>2</sup> Bloomberg U.S. High Yield Corporate Index

There are inherent risks with fixed income investing. These risks may include interest rate, call, credit, market, inflation, government policy, liquidity, or junkbond. When interest rates rise, bond prices fall.

### **Index Definitions**

S&P 500 Index: The S&P 500 Index, or Standard & Poor's 500 Index, is a market-capitalization-weighted index of 500 leading publicly traded companies in the US It is not an exact list of the top 500 US companies by market cap because there are other criteria that the index includes.

DVY: The iShares Select Dividend ETF seeks to track the investment results of an index composed of relatively high dividend paying U.S. equities. The ETF has a fee of .038%.

SPY: The SPDR S&P 500 ETF Trust aims to track the Standard & Poor's (S&P) 500 Index, which comprises 500 large-cap U.S. stocks. The ETF has a fee of .09%.

The Bloomberg US Corporate Index measures the investment grade, fixed-rate, taxable corporate bond market.

City National Rochdale, LLC, is an SEC-registered investment adviser and wholly owned subsidiary of City National Bank. Registration as an investment adviser does not imply any level of skill or expertise. City National Bank and City National Rochdale are subsidiaries of Royal Bank of Canada. City National Bank provides investment management services through its subadvisory relationship with City National Rochdale, LLC.

© 2024 City National Bank. All rights reserved.





**April 2024** 

# Taxable Strategies: Continued Momentum in Credit Powers Fixed Income Returns



Chief Investment Officer

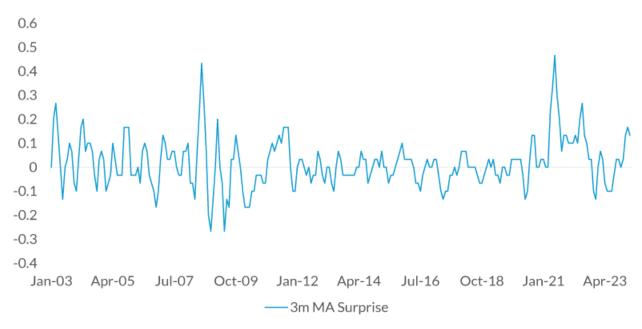
### **Key Points**

- The early-year consensus that interest rates would fall has been challenged by price measures that have moved above expectations, creating concern over a second wave of inflation.
- Led by strong performance in leveraged loans and emerging market high yield bonds, opportunistic income thrived.
- Borrowers are taking advantage of increased demand to position for the impact of higher debt costs.

The first quarter of 2024 was characterized by positive economic data, fueling a wide trading range for interest rates. The 10-Year U.S. Treasury yield finished the quarter 0.3% above its 2023 closing level, but fluctuated from a low of 3.8% to a high of 4.4% - a range of 0.6%. A portion of the volatility can be attributed to a data-dependent Federal Reserve, which continues to shift the expected timing of rate cuts. The early year consensus that interest rates would fall has been challenged by price measures that have moved above expectations, creating concern over a second wave of inflation. February CPI data marked the largest upside surprise since July 2022. In our view, this continues to place a floor on the 10-year U.S. Treasury rate around 4.0%, and we expect a range over 2024 of 4.0% - 4.5%, with an increased probability of testing last year's 5.0% peak.

### **Chart 1:CPI Surprise Index**

### (3-Month Moving Average)



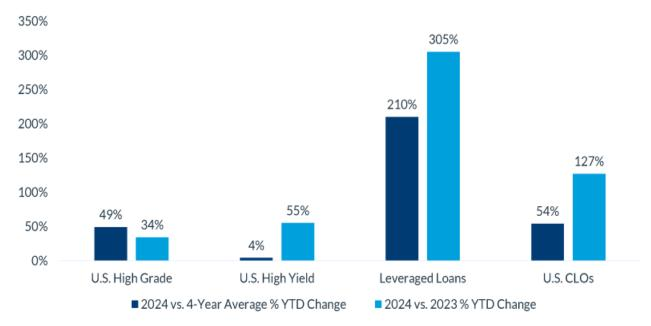
Source: Bloomberg, as of March 2024. Indexes are unmanaged and do not reflect a deduc-tion for fees or expenses. Investors cannot invest directly in an index. Past performance is no guarantee of future results.

Turning to performance, the Bloomberg U.S. Aggregate Bond Index, which represents investment grade bonds, fell -0.78%, suffering from the impact of higher interest rates.<sup>4</sup> Riskier sectors of the market rose as the economy remained resilient, and high starting yields helped to offset negative price moves. Led by strong performance in leveraged loans and emerging market high yield bonds, opportunistic income thrived. Indices for U.S. High Yield, Leveraged Loans and Emerging Market High Yield climbed substantially during the quarter, up 1.5%, 2.4% and 3.8%, respectively.<sup>5</sup>

While investors are now positioned for a soft landing, the shifting stance of the Federal Reserve is pointing to fewer rate cuts than expected. This may keep interest rates high, and, despite very little evidence to suggest credit quality is eroding, we are watching the market closely for any signs of weakness as a result. Given that concern, we prefer higher-quality positions across our bond portfolios.

Ultimately, the high yield market is performing well, based on two key factors: below-market fixed coupons locked in prior to the increase in interest rates,<sup>7</sup> and the lack of debt maturities in 2024.<sup>8</sup> Further, new issue activity in the first quarter jumped significantly, posting \$93B in high yield bonds and \$332B in Institutional Loans, 120% and 354% over Q1 2023, respectively.<sup>9</sup> Borrowers are taking advantage of increased demand to position for the impact of higher debt costs, and we expect the level of defaults to stay below the historical averages of previous credit cycles.

### **Chart 2: 2024 Issuance Comparisons**



Source: Bloomberg, as of March 2024. Indexes are unmanaged and do not reflect a deduc-tion for fees or expenses. Investors cannot invest directly in an index. Past performance is no guarantee of future results.

<sup>1,3</sup> U.S. 10-Year Treasury, Source: Bloomberg, Ticker: GT10 Govt, Closing Levels.

<sup>2</sup> U.S. Bureau of Labor Statistics, U.S. Personal Consumption Expenditure Core Price Index YoY, Source: Bloomberg, Ticker: PCE CYOY.

<sup>4</sup> Bloomberg U.S. Aggregate Bond Index, Source: Bloomberg, Ticker: LBUSTRUU.

<sup>5</sup> Bloomberg High Yield Corporate Bond Index, Source: Bloomberg, Ticker: LF98TRUU, Leveraged Loans: Morningstar LSTA Leveraged Loan Index, Source: Bloomberg, Ticker: SPBDAL, Emerging Market High Yield: ICE BofA High Yield U.S. Emerging Markets Liquid Corporate Plus Index, Source: Bloomberg, Ticker: EMHY.

<sup>7</sup> Bloomberg High Yield Corporate Bond Index coupon field, Source: Bloomberg, Ticker: LF98TRUU, Field: CPN.

<sup>8,9</sup> JPM, High-Yield Bond and Institutional Loan Maturity Schedule, as of February 9, 2024.

Past performance is no guarantee of future results.

Index performance is provided as a benchmark. It is not illustrative of any particular investment. Indices are unmanaged, and one cannot invest directly in an index. Index returns do not reflect a deduction for fees or expenses.

Indexes are unmanaged and do not reflect a deduction for fees or expenses. Investors cannot invest directly in an index.

### **Important Information**

The views expressed represent the opinions of City National Rochdale, LLC (CNR) which are subject to change and are not intended as a forecast or guarantee of future results. Stated information is provided for informational purposes only, and should not be perceived as personalized investment, financial, legal or tax advice or a recommendation for any security. It is derived from proprietary and non-proprietary sources which have not been independently verified for accuracy or completeness. While CNR believes the information to be accurate and reliable, we do not claim or have responsibility for its completeness, accuracy, or reliability. Statements of future expectations, estimates, projections, and other forward-looking statements are based on available information and management's view as of the time of these statements. Accordingly, such statements are inherently speculative as they are based on assumptions which may involve known and unknown risks and uncertainties. Actual results, performance or events may differ materially from those expressed or implied in such statements.

All investing is subject to risk, including the possible loss of the money you invest. As with any investment strategy, there is no guarantee that investment objectives will be met, and investors may lose money. Diversification may not protect against market risk or loss. Past performance is no guarantee of future performance.

There are inherent risks with fixed income investing. These risks may include interest rate, call, credit, market, inflation, government policy, liquidity, or junkbond. When interest rates rise, bond prices fall.

Municipal securities. The yields and market values of municipal securities may be more affected by changes in tax rates and policies than similar income-bearing taxable securities. Certain investors' incomes may be subject to the Federal Alternative Minimum Tax (AMT), and taxable gains are also possible. Investments in the municipal securities of a particular state or territory may be subject to the risk that changes in the economic conditions of that state or territory will negatively impact performance. These events may include severe financial difficulties and continued budget deficits, economic or political policy changes, tax base erosion, state constitutional limits on tax increases and changes in the credit ratings.

### **Index Definitions**

The Consumer Price Index (CPI) is a measure of the average change over time in the prices paid by urban consumers for a market basket of consumer goods and services. Indexes are

available for the U.S. and various geographic areas. Average price data for select utility, automotive fuel, and food items are also available.

Bloomberg Barclays US Aggregate Bond Index (LBUSTRUU): The Bloomberg Aggregate Bond Index or "the Agg" is a broad-based fixed-income index used by bond traders and the managers of mutual funds and exchange-traded funds (ETFs) as a benchmark to measure their relative performance.

Bloomberg US High Yield Index: The Bloomberg US Corporate High Yield Index measures the performance of non-investment grade, US dollar-denominated, fixed-rate, taxable corporate bonds.

U.S. High grade: This data represents the effective yield of the ICE BofA US High Yield Index, which tracks the performance of US dollar denominated below investment grade rated corporate debt publicly issued in the US domestic market.

Bloomberg: LF98TRUU Index: The Bloomberg US Corporate High Yield Bond Index measures the USD-denominated, high yield, fixed-rate corporate bond market. Securities are classified as high yield if the middle rating of Moody's, Fitch and S&P is Ba1/BB+/BB+ or below. Bonds from issuers with an emerging markets country of risk, based on Bloomberg EM country definition, are excluded. This is the total return index level.

Bloomberg Investment Grade Index: The Bloomberg US Investment Grade Corporate Bond Index measures the performance of investment grade, corporate, fixed-rate bonds with maturities of one year or more.

A leveraged loan is a type of loan that is extended to companies or individuals that already have considerable amounts of debt or poor credit history.

The Bloomberg Global High Yield Index is a multi-currency flagship measure of the global high yield debt market. The index represents the union of the US High Yield, the Pan-European High Yield, and Emerging Markets (EM) Hard Currency High Yield Indices.

A collateralized loan obligation (CLO) is a single security backed by a pool of debt.

Non-deposit investment Products are: • not FDIC insured • not Bank guaranteed • may lose value





**April 2024** 

## Tax-Exempt Strategies: Municipals Bounce but Stay the Course





William D. Black

Managing Director

### **Key Points**

- Absolute yields tick higher, underscoring long-term value.
- Supply deficit and ample liquidity propel high-yield prices.
- Credit fundamentals benefit from extended economic glide path.

Municipal bonds carefully confronted financial market volatility to deliver favorable relative performance to begin the year. Notwithstanding the whipsaw in rates, Bloomberg indices reported investment-grade (IG) municipal bonds posted a slightly negative return of 39 bps for the quarter, while high-yield municipals (HYM) rewarded their investors with a 1.5% total return. To give perspective, U.S. Treasuries closed out the first quarter in the red 96 bps. The comparatively strong showing of IG and HYM bonds is attributable to solid investor demand, as evidenced by positive net municipal mutual fund flows YTD of nearly \$8 billion and the favorable impact of income accrual on fluctuating bond prices. **Absolute municipal bond yields remain a linchpin to their value proposition for long-term investors seeking attractive tax-efficient cash flow and forward-return potential.** According to Bloomberg indices, IG and HYM index yield-to-worst (YTW) settled at 3.5% and 5.5%, respectively, at quarter-end, translating into taxable-equivalent yields<sup>1</sup> of 5.9% and 9.3%, respectively. Municipal bonds historically benefit from a lower correlation to other asset classes, which tends to reduce portfolio volatility over time, thus currently available yields offer a compelling entry point for investor portfolios.

Chart 1: Yield-to-Worst (YTW) for IG and HYM Bonds Remain Attractive



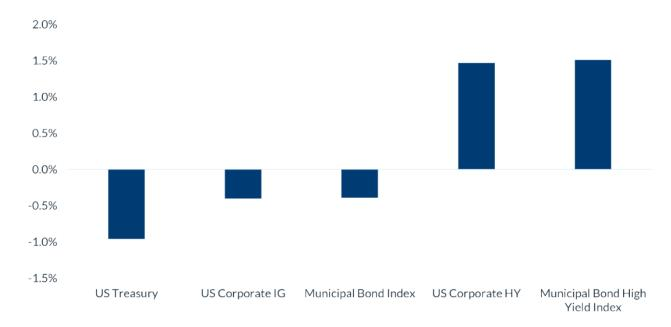
Source: Bloomberg, as of March 29, 2024.

All sources are Bloomberg indexes.

Indexes are unmanaged and do not reflect a deduction for fees or expenses. Investors cannot invest directly in an index. Information is subject to change and is not a guarantee of future results.

Technical factors often play a significant role in the price behavior of municipal bonds. Gross issuance reached approximately \$100 billion during the quarter, or a 25% increase YoY. Despite the strong trend of municipal market supply, deal flow in the HYM space underwhelmed demand. The lack of traditional HYM supply has bolstered liquidity and improved secondary market trading conditions as product scarcity benefited security prices. Moreover, as the probability of an economic correction this year dissipates, HYM investors have become more comfortable with risk. Credit spreads, as measured by the YTW differential of the Bloomberg Municipal High Yield Index relative to the Bloomberg Municipal (IG) Index AAA and BBB YTW, have declined since the beginning of the year by approximately 40 bps and 15 bps, respectively. These trends are likely to continue in the near term; however, dislocation in the Treasury market or changes in expectations for Fed policy could have implications. With the perceived belief that the rate cycle has likely plateaued, longer-duration assets have garnered increased attention, contributing to the favorable first-quarter performance.

**Chart 2: 1Q 2024 Fixed Income Asset Class Returns** 



Source: Bloomberg, as of March 29, 2024.

All indices used in the chart above are Bloomberg.

Past performance or performance based upon assumptions is no guarantee of future results. Indexes are unmanaged and do not reflect a deduction for fees or expenses. Investors cannot invest directly in an index. Information is subject to change and is not a guarantee of future results.

The resilient economy continues to underpin municipal credit conditions. Moody's reported a third consecutive year of upgrades outpacing downgrades in 2023. Reserve funds of state and local governments remain at or near record levels, while many revenue enterprises have either reached or exceeded their pre-pandemic operations. Should budget performance decelerate or turn negative, most issuers are well-positioned to manage through a period of instability. Within HYM, troubled borrower activity remains in line with the quarterly experience of last year, with continued pressure in a few sectors, like senior living, albeit trends are beginning to improve in some regions. Credit selectivity, security structure, and sector orientation are key considerations in navigating the market.

<sup>1</sup>Taxable-equivalent yield – this is based on 37% marginal + 3.8% Medicare Surcharge

### **Important Information**

The views expressed represent the opinions of City National Rochdale, LLC (CNR) which are subject to change and are not intended as a forecast or guarantee of future results. Stated information is provided for informational purposes only, and should not be perceived as personalized investment, financial, legal or tax advice or a recommendation for any security. It is derived from proprietary and non-proprietary sources which have not been independently verified for accuracy or completeness. While CNR believes the information to be accurate and reliable, we do not claim or have responsibility for its completeness, accuracy, or reliability. Statements of future expectations, estimates, projections, and other forward-looking statements are based on available information and management's view as of the time of these statements. Accordingly, such statements are inherently speculative as they are based on assumptions which may involve known and unknown risks and uncertainties. Actual results, performance or events may differ materially from those expressed or implied in such statements.

All investing is subject to risk, including the possible loss of the money you invest. As with any investment strategy, there is no guarantee that investment objectives will be met, and investors may lose money. Diversification may not protect against market risk or loss. Past performance is no guarantee of future performance.

There are inherent risks with equity investing. These risks include, but are not limited to stock market, manager, or investment style. Stock markets tend to move in cycles, with

periods of rising prices and periods of falling prices.

There are inherent risks with fixed income investing. These risks may include interest rate, call, credit, market, inflation, government policy, liquidity, or junkbond. When interest rates rise, bond prices fall.

Bloomberg risk is the weighted average risk of total volatilities for all portfolio holdings. Total Volatility per holding in Bloomberg is ex-ante (predicted) volatility that is based on the Bloomberg factor model.

Municipal securities. The yields and market values of municipal securities may be more affected by changes in tax rates and policies than similar income-bearing taxable securities. Certain investors' incomes may be subject to the Federal Alternative Minimum Tax (AMT), and taxable gains are also possible. Investments in the municipal securities of a particular state or territory may be subject to the risk that changes in the economic conditions of that state or territory will negatively impact performance. These events may include severe financial difficulties and continued budget deficits, economic or political policy changes, tax base erosion, state constitutional limits on tax increases and changes in the credit ratings.

### **Index Definitions**

Bloomberg Municipal Bond Index: The Bloomberg US Municipal Bond Index measures the performance of investment grade, US dollar-denominated, long-term tax-exempt bonds.

Bloomberg Municipal High Yield Bond Index: The Bloomberg Municipal High Yield Bond Index measures the performance of non-investment grade, US dollar-denominated, and non-rated, tax-exempt bonds.

S&P Leveraged Loan Indexes (S&P LL indexes) are capitalization-weighted syndicated loan indexes based upon market weightings, spreads and interest payments. The S&P/LSTA Leveraged Loan 100 Index (LL100) dates back to 2002 and is a daily tradable index for the US market that seeks to mirror the market-weighted performance of the largest institutional leveraged loans, as determined by criteria. Its ticker on Bloomberg is SPBDLLB.

Bloomberg US Corporate Bond Index: The Bloomberg Barclays US Corporate Bond Index measures the investment grade, fixed-rate, taxable corporate bond market. It includes USD-denominated securities publicly issued by US and non-US industrial, utility and financial issuers.

Bloomberg US High Yield Index: The Bloomberg US Corporate High Yield Index measures the performance of non-investment grade, US dollar-denominated, fixed-rate, taxable corporate bonds.

Bloomberg Investment Grade Index: The Bloomberg US Investment Grade Corporate Bond Index measures the performance of investment grade, corporate, fixed-rate bonds with maturi es of one year or more.

Investment Grade (IG) Municipal Bond Index: The Bloomberg US Municipal Bond Index measures the performance of investment grade, US dollar-denominated, long-term tax-exempt bonds.

High Yield (HY) Municipal Bond Index: The Bloomberg Municipal High Yield Bond Index measures the performance of non-investment grade, US dollar-denominated, and non-rated, tax-exempt bonds.

Non-deposit investment Products are: • not FDIC insured • not Bank guaranteed • may lose value





**April 2024** 

### The Fed: The Fed Has Its Work Cut Out for Itself



**Managing Director** 

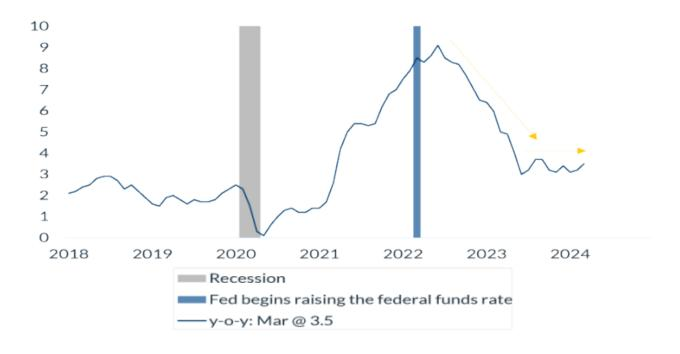
### **Key Points**

- Growth last year was 3.1%, well above the trend rate of 2.0% to 2.5%. Many elements have offset the Fed's restrictive policy.
- The lower pace of borrowing should produce less spending.

The Federal Reserve is in a challenging situation right now. Despite quickly raising the federal funds rate 525 basis points in a little over a year to 5.375%, to a level generally deemed very restrictive, economic growth has yet to show signs of slowing. Growth last year was 3.1%, well above the trend rate of 2.0% to 2.5%, with most of that growth coming from household spending (68%). This continued demand has kept pressure on inflation, helping to prevent inflation from declining toward the Fed's goal of 2.0% (see chart 1).

Chart 1: CPI

% change y-o-y, seasonally adjusted



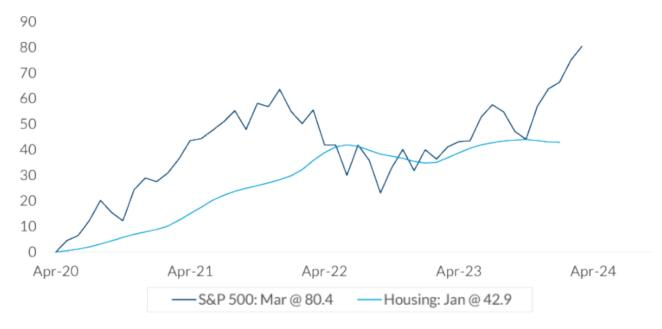
Source: Bureau of Labor Statistics, March 2024

Information is subject to change and is not a guarantee of future results.

Although the federal funds rate is a powerful monetary policy tool used by the Fed to adjust the pace of economic growth, many elements in the economy have offset the Fed's restrictive policy. The strength in labor gains (almost 3 million people have been hired in the past 12 months; anything above 2 million in a year is considered strong) and wage increases have provided households with income that is growing faster than inflation that is available for spending. The rallying stock market and home values (see chart 2) have created additional wealth for households. With its sizeable annual deficit, the federal government has offered more economic stimulus. With its enormous balance sheet derived from its quantitative easing, the Fed increased bank reserves, helping to make bank loans more acceptable for borrowers.

### **Chart 2: Change in the Value of Assets**

% cummulative change since recession end (April 2020)



Source: S&P Dow Jones Indices, S&P/Case-Shiller, as of March 2024.

Information is subject to change and is not a guarantee of future results.

Despite all that offsetting stimulus to the high level of interest rates, it appears the increases in interest rates are beginning to take their toll on the economy. Consumers have been increasingly complaining about the high-interest rates on loans. This has helped reduce the demand for credit, which has been declining for well over a year. The growth rate in the first quarter was just a 2.9% annual rate, which is about the same pace as last year's 2.3% but well below the 2022 pace of 11.9%, and the multi-decade average is 8.2%.

The lower pace of borrowing should produce less spending, helping to reduce inflationary pressures and allow the Fed to lower interest rates in the year's second half.

### **Important Information**

The views expressed represent the opinions of City National Rochdale, LLC (CNR) which are subject to change and are not intended as a forecast or guarantee of future results. Stated information is provided for informational purposes only, and should not be perceived as personalized investment, financial, legal or tax advice or a recommendation for any security. It is derived from proprietary and non-proprietary sources which have not been independently verified for accuracy or completeness. While CNR believes the information to be accurate and reliable, we do not claim or have responsibility for its completeness, accuracy, or reliability. Statements of future expectations, estimates, projections, and other forward-looking statements are based on available information and management's view as of the time of these statements. Accordingly, such statements are inherently speculative as they are based on assumptions which may involve known and unknown risks and uncertainties. Actual results, performance or events may differ materially from those expressed or implied in such statements.

All investing is subject to risk, including the possible loss of the money you invest. As with any investment strategy, there is no guarantee that investment objectives will be met, and investors may lose money. Diversification may not protect against market risk or loss. Past performance is no guarantee of future performance.

There are inherent risks with equity investing. These risks include, but are not limited to stock market, manager, or investment style. Stock markets tend to move in cycles, with periods of rising prices and periods of falling prices.

There are inherent risks with fixed income investing. These risks may include interest rate, call, credit, market, inflation, government policy, liquidity, or junkbond. When interest rates rise, bond prices fall.

City National Rochdale, LLC, is a SEC-registered investment adviser and wholly owned subsidiary of City National Bank. Registration as an investment adviser does not imply any level of skill or expertise. City National Bank and City National Rochdale are subsidiaries of Royal Bank of Canada. City National Bank provides investment management services through its subadvisory relationship with City National Rochdale, LLC.

### **Index Definitions**

S&P 500 Index: The S&P 500 Index, or Standard & Poor's 500 Index, is a market-capitalization-weighted index of 500 leading publicly traded companies in the US It is not an exact list of the top 500 US companies by market cap because there are other criteria that the index includes.

The Dow Jones Industrial Average (DJIA) is a stock market index that tracks 30 large, publicly-owned blue-chip companies trading on the New York Stock Exchange (NYSE) and Nasdaq.

The Case-Shiller Index, formally known as the S&P CoreLogic Case-Shiller U.S. National Home Price NSA Index, is an economic indicator that measures the change in value of U.S. single-family homes on a monthly basis.

Non-deposit investment Products are: ● not FDIC insured ● not Bank guaranteed ● may lose value