



January 2008 - Present

CNR Speedometers® History

Global Economic & Market Summary Indicators

CNR Speedometers® – July 2025

Economic and Financial Indicators That Are Forward-Looking Six to Nine Months

- The global outlook for growth remains dynamic while tariffs continue to be hashed out.
- The Federal Reserve will remain on hold, unless price impacts are clear or unemployment rises.
- Consumer financials remain strong, sentiment is recovering from recent lows, and spending has slightly slowed.
- Despite the concern on tariffs, fiscal stimulus through deregulation and tax policy is on the horizon.
- U.S. stock valuations are lower but have not corrected to attractive levels.
- The tariff situation continues to be a key concern, especially approaching July 9 extension expiration.

Impact on Economy and Financial Markets

Yield Curve



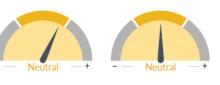
US Economic

Outlook



Consumer

Sentiment









Disposable Personal

Income

Business Outlook Spending/Surveys

Monetary Policy

Leading Indexes

Mortgages

Corporate Profit

International Fconomic Outlook

Political **Environment**





Availability



Energy Costs





Impact on investment: ■ Positive ■ Neutral ■ Negative



Timeframe: ■ Current ■ Change from last month

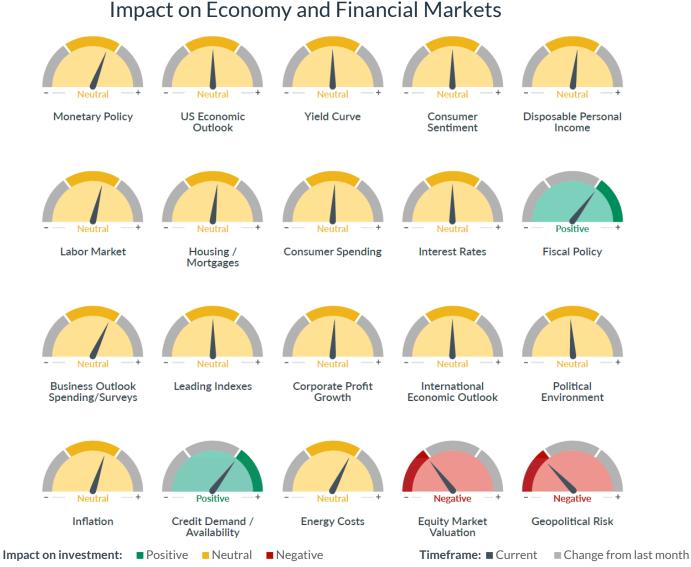
Source: Proprietary opinions based on CNR Research, as of July 2025. Information is subject to change and is not a guarantee of future results.



CNR Speedometers® – June 2025

Economic and Financial Indicators That Are Forward-Looking Six to Nine Months

- The global outlook for growth has changed significantly due to tariffs.
- The Federal Reserve will remain on hold, unless price impacts are clear or unemployment rises.
- Consumer financials remain strong, but sentiment is weakening, which may impact spending.
- Despite the concern on tariffs, fiscal stimulus through deregulation and tax policy is still on the horizon.
- U.S. stock valuations are lower but have not corrected to attractive levels.
- The tariff situation remains fluid with China at 30% and Europe on the clock for 50%.



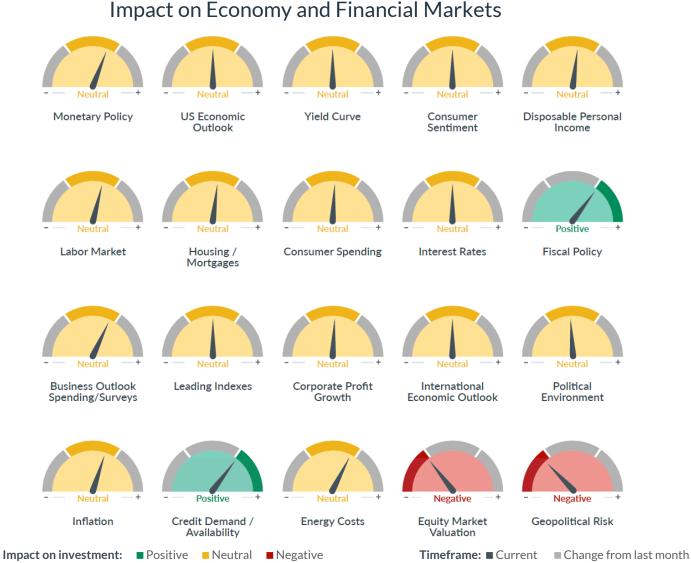
Source: Proprietary opinions based on CNR Research, as of June 2025. Information is subject to change and is not a guarantee of future results.



CNR Speedometers® - May 2025

Economic and Financial Indicators That Are Forward-Looking Six to Nine Months

- The global outlook for growth has changed significantly due to tariffs.
- The Federal Reserve will remain on hold, unless price impacts are clear or unemployment jumps.
- Consumer financials remain strong, but sentiment is weak, which may impact spending.
- Despite the concern on tariffs, fiscal stimulus through deregulation and tax policy is still on the horizon.
- U.S. stock valuations are lower but have not corrected to attractive levels.
- The 124% Chinese tariff rate may fuel negative global foreign policy effects, but negotiations are ongoing.

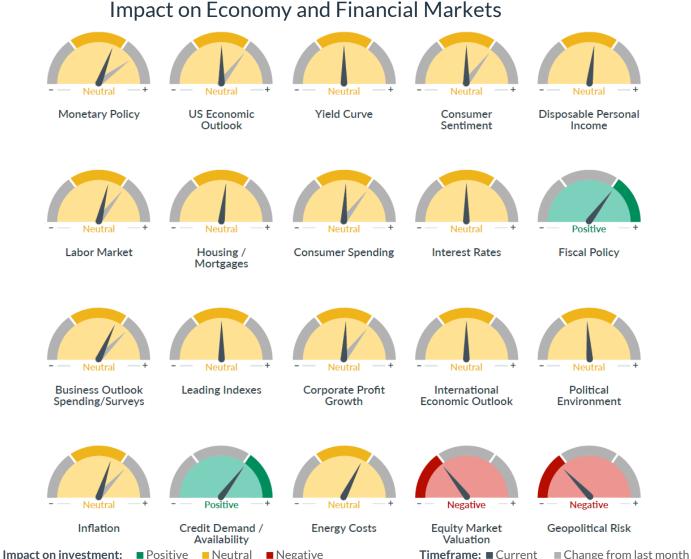


Source: Proprietary opinions based on CNR Research, as of May 2025. Information is subject to change and is not a guarantee of future results.

CNR Speedometers® – April 2025

Economic and Financial Indicators That Are Forward-Looking Six to Nine Months

- The global outlook for growth has changed significantly due to tariffs.
- The Federal Reserve will remain on hold, unless price impacts are clear or unemployment jumps.
- Consumer financials remain strong, but sentiment has deteriorated, which may impact spending.
- Despite the concern on tariffs, fiscal stimulus through deregulation and tax policy is still on the horizon.
- U.S. equity valuations have fallen but could still move lower in the nearterm.
- The 124% tariff rate on China may fuel negative global foreign policy effects.

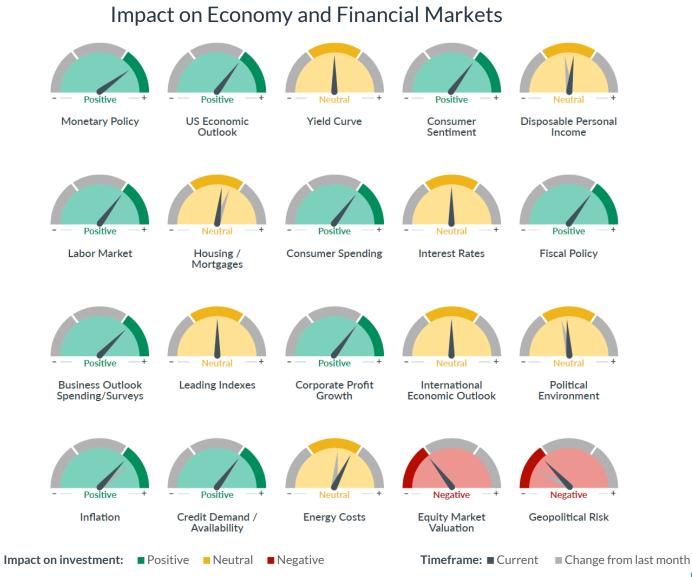


Source: Proprietary opinions based on CNR Research, as of April 2025. Information is subject to change and is not a guarantee of future results.

CNR Speedometers® - March 2025

Economic and Financial Indicators That Are Forward-Looking Six to Nine Months

- The global outlook is mixed, but US growth remains steady despite tariffs – profits grew 14% in Q4 2024.
- The Federal Reserve is still on an easing path but will not cut until inflation trends lower.
- Consumer financials are strong with net worth, interest cost and leverage supporting spending.
- Deregulation and potential tax cuts could support corporate spending.
- Elevated equity valuations are offset by substantial U.S. corporate profits.
- Geopolitical risk is decreasing based on a potential truce between Russia and Ukraine.



Source: Proprietary opinions based on CNR Research, as of March 2025. Information is subject to change and is not a guarantee of future results.

CNR Speedometers® – February 2025

Economic and Financial Indicators That Are Forward-Looking Six to Nine Months

- The global outlook is mixed, but US growth prospects are improving based on solid earnings and pro-business policy.
- The Federal Reserve is more hawkish, but still on an easing path.
- Positive job and income growth support consumer spending and sentiment.
- Deregulation and potential tax cuts support corporate spending.
- Elevated equity valuations are offset by strong corporate profits US flows.
- Geopolitical events remain a key risk.

Impact on Economy and Financial Markets



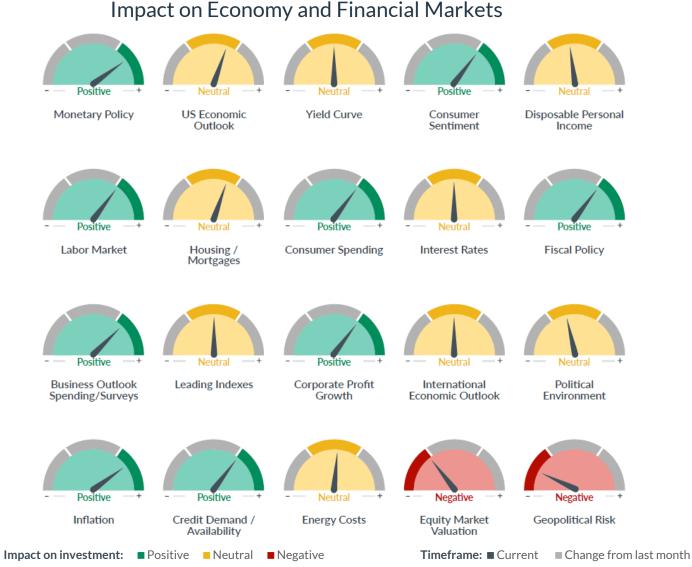
Source: Proprietary opinions based on CNR Research, as of February 2025. Information is subject to change and is not a guarantee of future results.



CNR Speedometers® – January 2025

Economic and Financial Indicators That Are Forward-Looking Six to Nine Months

- The global outlook is divergent, and the US growth prospects are most resilient and supported by fiscal policy.
- Multiyear Federal Reserve easing cycle ahead.
- Slower but positive job and income growth support consumer spending and sentiment.
- Improved credit availability and removed election uncertainty support a stronger business outlook.
- Elevated equity valuations offset by strong corporate profits.
- Geopolitical events remain a key risk to our outlook.



Source: Proprietary opinions based on CNR Research, as of January 2025. Information is subject to change and is not a guarantee of future results.



CNR Speedometers® – December 2024

Economic and Financial Indicators That Are Forward-Looking Six to Nine Months

- The global outlook is divergent, and the US growth prospects are most resilient and supported by fiscal policy.
- Multiyear Federal Reserve easing cycle ahead.
- Slower but positive job and income growth support consumer spending and sentiment.
- Improved credit availability and removed election uncertainty support a stronger business outlook.
- Elevated equity valuations offset by strong corporate profits.
- Geopolitical events remain a key risk to our outlook.

Impact on Economy and Financial Markets



Source: Proprietary opinions based on CNR Research, as of December 2024. Information is subject to change and is not a guarantee of future results.

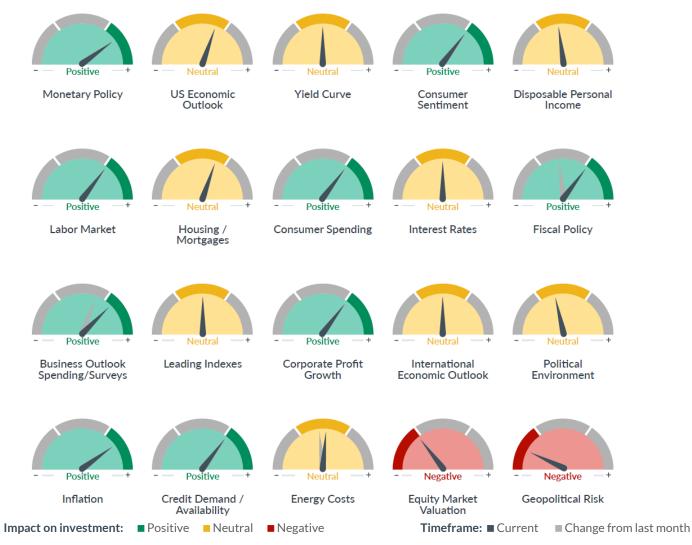


CNR Speedometers® -November 2024

Economic & Financial Indicators That Are Forward-Looking Six to Nine Months

- Global outlook divergent, US growth prospects most resilient supported by fiscal policy.
- Multi-year Federal Reserve easing cycle ahead.
- Slower but positive job and income growth support consumer spending and sentiment.
- Improved credit availability and removed election uncertainty supports stronger business outlook.
- Elevated equity valuations offset by strong corporate profits.
- Geopolitical events remain key risk to outlook.

Impact on Economy and Financial Markets



Source: Proprietary opinions based on CNR Research, as of November 2024. Information is subject to change and is not a guarantee of future results.

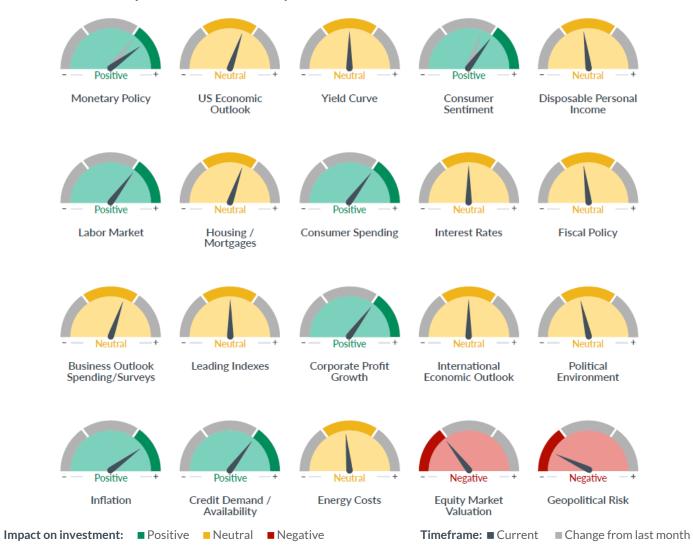


CNR Speedometers® -October 2024

Economic & Financial Indicators That Are Forward-Looking Six to Nine Months

- Global outlook divergent, US growth prospects most resilient.
- Cooling inflation paving the way for Federal Reserve easing cycle.
- Slower but positive job and income growth support consumer spending.
- Lower rates and fading post election uncertainty supportive of improved consumer/business sentiment
- Elevated equity valuations offset by strong corporate profits.
- Geopolitical events remain key risk to outlook.

Impact on Economy and Financial Markets



Source: Proprietary opinions based on CNR Research, as of October 2024. Information is subject to change and is not a guarantee of future results.

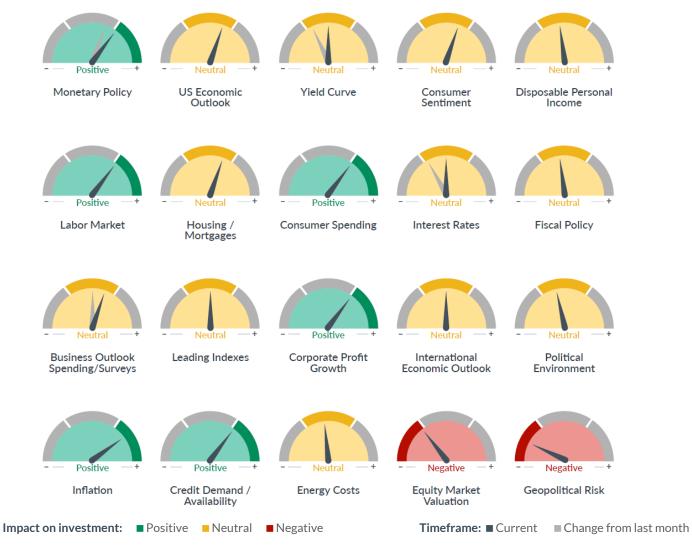


CNR Speedometers® –September 2024

Economic & Financial Indicators That Are Forward-Looking Six to Nine Months

- Global economic outlook improving, US growth prospects remain stable.
- Cooling inflation paving the way for Federal Reserve easing cycle ahead.
- Job and income growth supporting consumer spending, despite weaker sentiment.
- Housing activity struggling more with higher rates and low affordability.
- Elevated equity valuations offset by strong corporate profits.
- Geopolitical events remain key risk to outlook.

Impact on Economy and Financial Markets



Source: Proprietary opinions based on CNR Research, as of September 2024. Information is subject to change and is not a guarantee of future results.

CNR Speedometers® -August 2024

Economic & Financial Indicators That are Forward-Looking Six to Nine Months

- Global economic outlook improving, US growth prospects remain stable.
- Cooling inflation paving the way for Federal Reserve easing cycle ahead.
- Job and income growth supporting consumer spending, despite weaker sentiment.
- Housing activity struggling more with higher rates and low affordability.
- Elevated equity valuations offset by strong corporate profits.
- Geopolitical events remain key risk to outlook.

Impact on Economy and Financial Markets



Source: Proprietary opinions based on CNR Research, as of August 2024. Information is subject to change and is not a guarantee of future results.

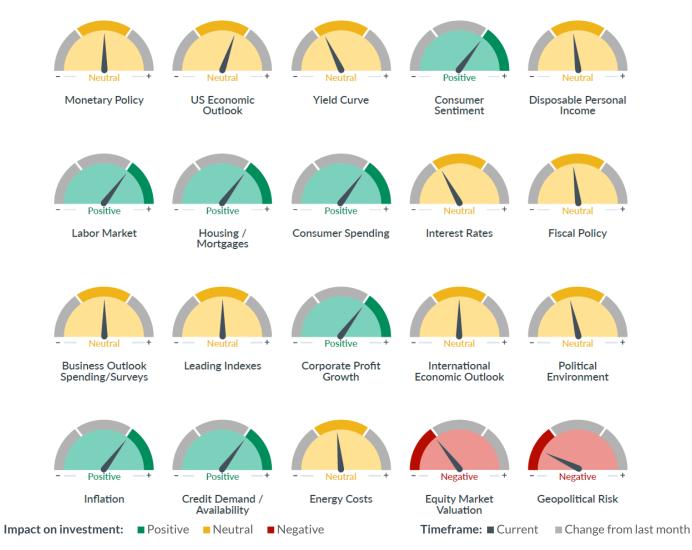


CNR Speedometers® –July 2024

Economic & Financial Indicators That are Forward-Looking Six to Nine Months

- Global economic outlook improving, US growth prospects remain more positive.
- Federal Reserve rate cutting cycle ahead, policy headwinds to moderate.
- Consumer remains resilient, job and wage growth supporting spending.
- Expecting improvements in corporate profits, inflation, credit conditions and housing.
- Geopolitical events remain key risk to outlook.

Impact on Economy and Financial Markets



Source: Proprietary opinions based on CNR Research, as of July 2024. Information is subject to change and is not a guarantee of future results.

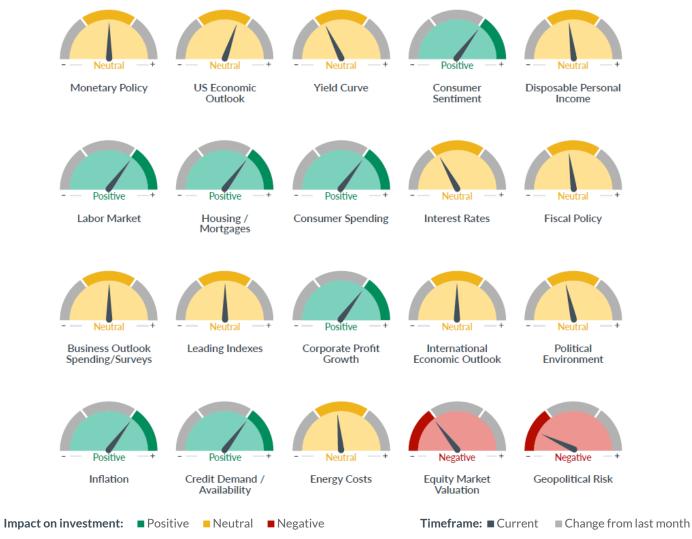


CNR Speedometers® -June 2024

Economic & Financial Indicators That are Forward-Looking Six to Nine Months

- Global economic outlook improving, US growth prospects remain more positive.
- Fed rate hiking cycle over, policy headwinds expected to moderate.
- Consumer remains resilient, job and wage growth supporting spending.
- Expecting improvements in corporate profits, inflation, credit conditions and housing.
- Geopolitical events remain key risk to outlook.

Impact on Economy and Financial Markets



Source: Proprietary opinions based on CNR Research, as of June 2024. Information is subject to change and is not a guarantee of future results.



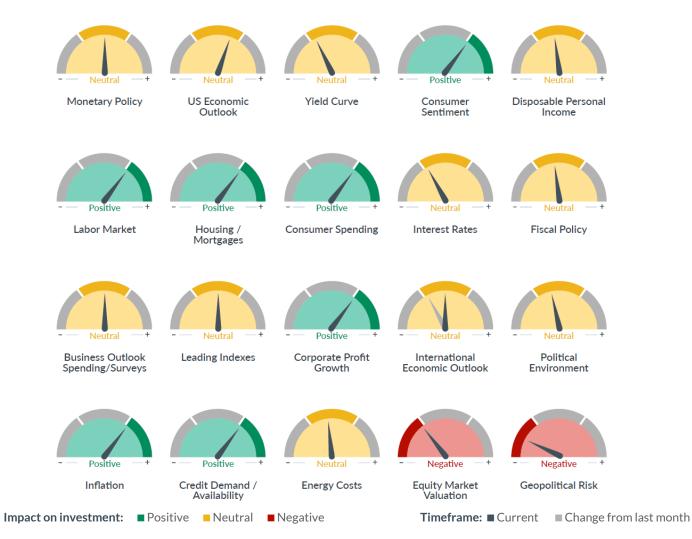
CNR Speedometers® -May 2024

Economic & Financial Indicators That are Forward-Looking Six to Nine Months

Global economic outlook improving, US growth prospects remain more positive.

- Fed rate hiking cycle over, policy headwinds expected to moderate.
- Consumer remains resilient, job and wage growth supporting spending.
- Expecting improvements in corporate profits, inflation, credit conditions and housing.
- Geopolitical events remain key risk to outlook.

Impact on Economy and Financial Markets



Source: Proprietary opinions based on CNR Research, as of May 2024. Information is subject to change and is not a guarantee of future results.

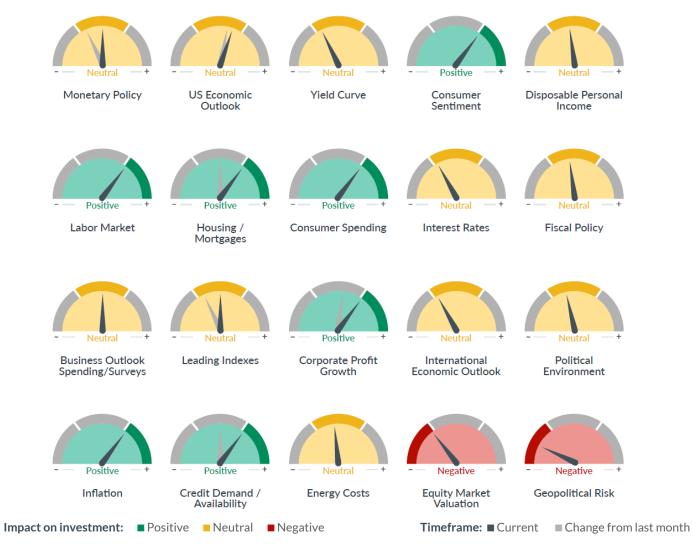


CNR Speedometers® -April 2024

Economic & Financial Indicators That are Forward-Looking Six to Nine Months

- Indicators improving, as risks to outlook diminish.
- Fed rate hiking cycle over, policy headwinds expected to moderate.
- Consumer remains resilient, job and wage growth supporting spending.
- Expecting improvements in corporate profits, inflation, credit conditions and housing.
- Geopolitical events remain key risk to outlook.

Impact on Economy and Financial Markets



Source: Proprietary opinions based on CNR Research, as of April 2024. Information is subject to change and is not a guarantee of future results.

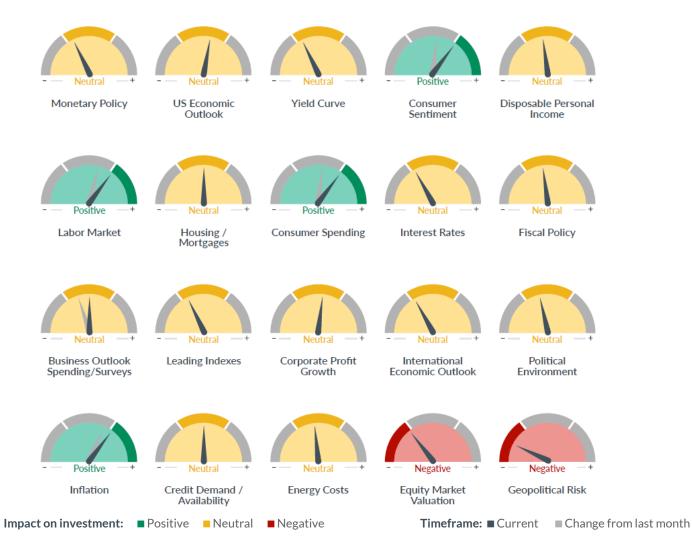


CNR Speedometers® -March 2024

Economic & Financial Indicators That are Forward-Looking Six to Nine Months

Impact on Economy and Financial Markets

- Indicators improving, as risks to outlook diminish.
- Fed rate hiking cycle over, policy headwinds expected to moderate.
- Consumer remains resilient, job and wage growth supporting spending.
- Expecting improvements in corporate profits, inflation and credit conditions.
- Geopolitical events remain key risk to outlook.



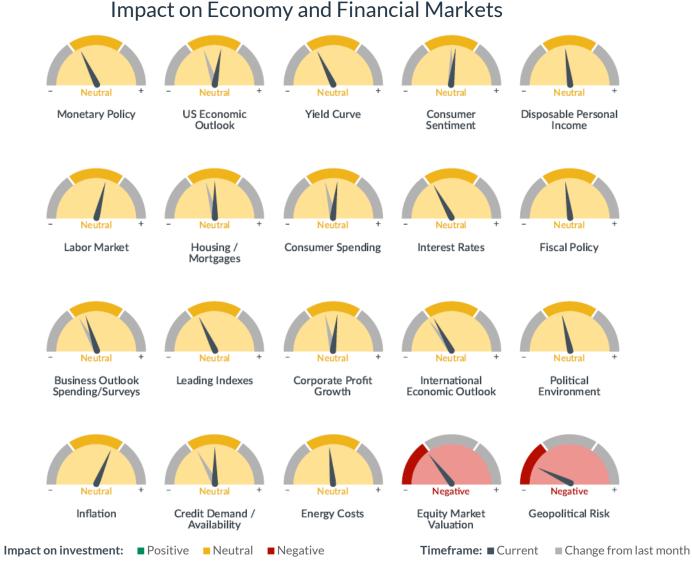
Source: Proprietary opinions based on CNR Research, as of March 2024. Information is subject to change and is not a guarantee of future results.



CNR Speedometers® –February 2024

Economic & Financial Indicators That are Forward-Looking Six to Nine Months

- Indicators improving, as risks to outlook diminish.
- Fed rate hiking cycle over, policy headwinds expected to moderate.
- Consumer remains resilient, job and wage growth supporting spending.
- Expecting improvements in corporate profits, inflation and credit conditions.
- Geopolitical events remain key risk to outlook.



Source: Proprietary opinions based on CNR Research, as of February 2024. Information is subject to change and is not a guarantee of future results.

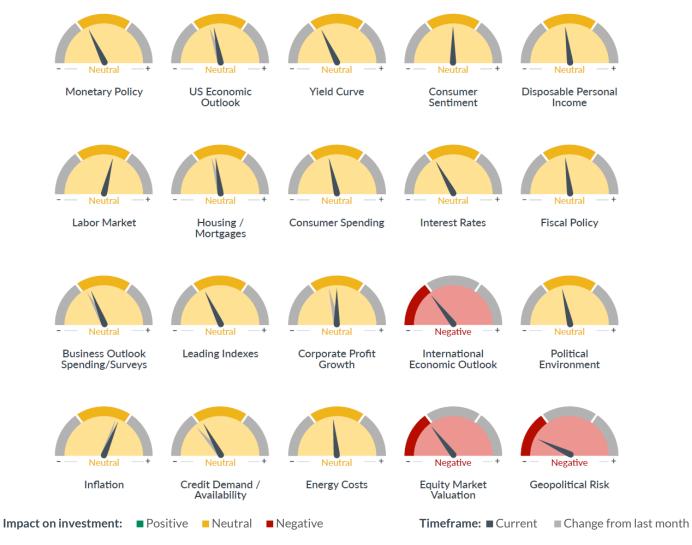


CNR Speedometers® – January 2024

Economic & Financial Indicators That are Forward-Looking Six to Nine Months

- Indicators improving, risks to outlook growing more balanced.
- Fed likely done with rate hikes, headwinds expected to moderate.
- Consumer remains resilient, but slower spending ahead likely.
- Expecting improvements in corporate profits, inflation and credit conditions.
- Geopolitical events remain key risk to outlook.

Impact on Economy and Financial Markets



Source: Proprietary opinions based on CNR Research, as of January 2024. Information is subject to change and is not a guarantee of future results.

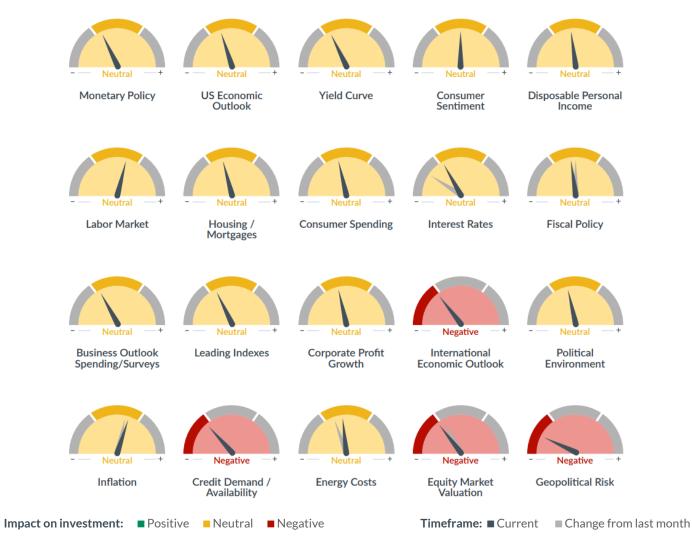


CNR Speedometers® - December 2023

Economic & Financial Indicators That are Forward-Looking Six to Nine Months

- Indicators improving, but still supportive of mild recession
- Fed rate hikes at or near peak, headwinds expected to moderate
- Consumer tailwinds abating, slower spending ahead likely
- Expecting improvements in corporate profits and inflation

Impact on Economy and Financial Markets



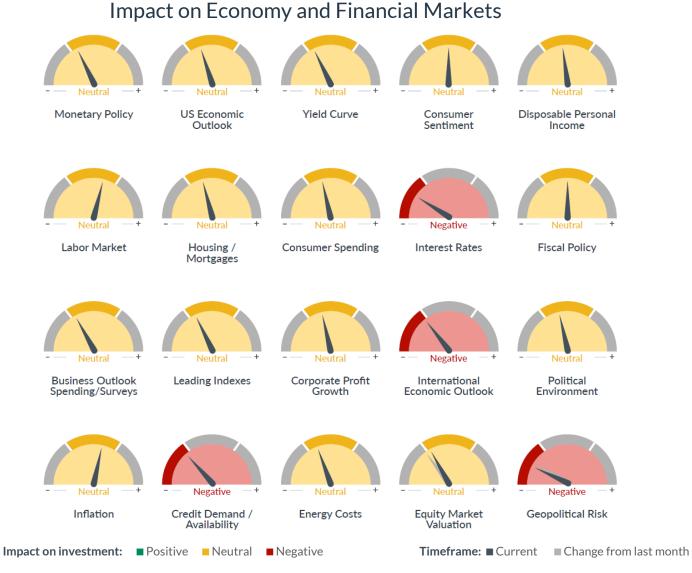
Source: Proprietary opinions based on CNR Research, as of December 2023. Information is subject to change and is not a guarantee of future results.



CNR Speedometers® -November 2023

Economic & Financial Indicators That are Forward-Looking Six to Nine Months

- Indicators improving, but still supportive of mild recession
- Fed rate hikes at or near peak, headwinds expected to moderate
- Consumer tailwinds abating, slower spending ahead likely
- Expecting improvements in corporate profits and inflation



Source: Proprietary opinions based on CNR Research, as of November 2023. Information is subject to change and is not a guarantee of future results.

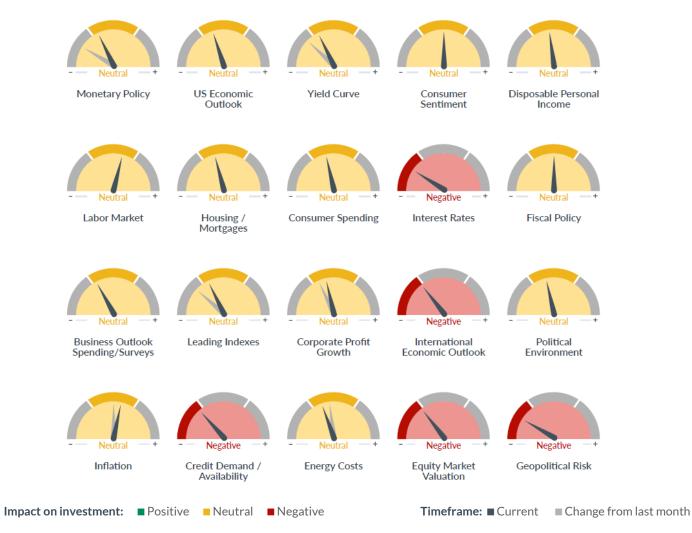


CNR Speedometers® -October 2023

Economic & Financial Indicators That are Forward-Looking Six to Nine Months

Impact on Economy and Financial Markets

- Fed rate hikes at or near peak, headwinds expected to moderate
- Indicators are supportive of mild recession
- Consumer tailwinds abating, slower spending ahead likely
- Expecting improvements in corporate profits and inflation



Source: Proprietary opinions based on CNR Research, as of October 2023. Information is subject to change and is not a guarantee of future results.

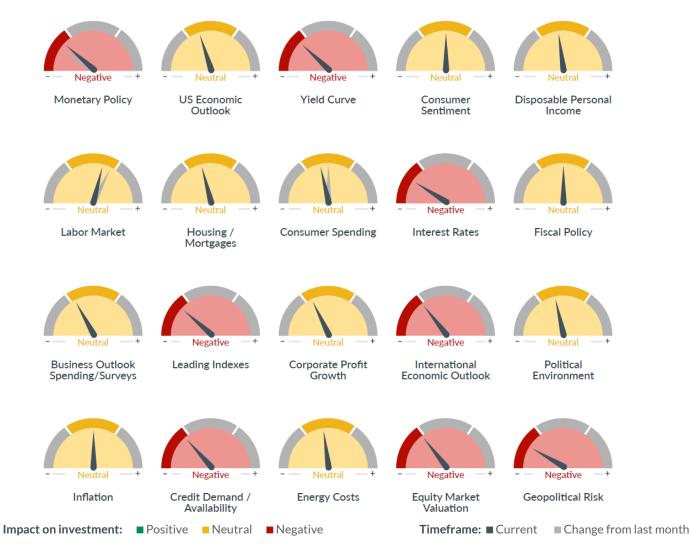


CNR Speedometers® – September 2023

Economic & Financial Indicators That are Forward-Looking Six to Nine Months

- Indicators have slowed as risk to the outlook increases.
- Recent slowing driven by higher inflation, higher interest rates and reduced credit availability.
- Consumers remain healthy, but resilience being tested.
- Indicators supportive of mild recession/slow growth outlook.

Impact on Economy and Financial Markets



Source: Proprietary opinions based on CNR Research, as of September 2023. Information is subject to change and is not a guarantee of future results.

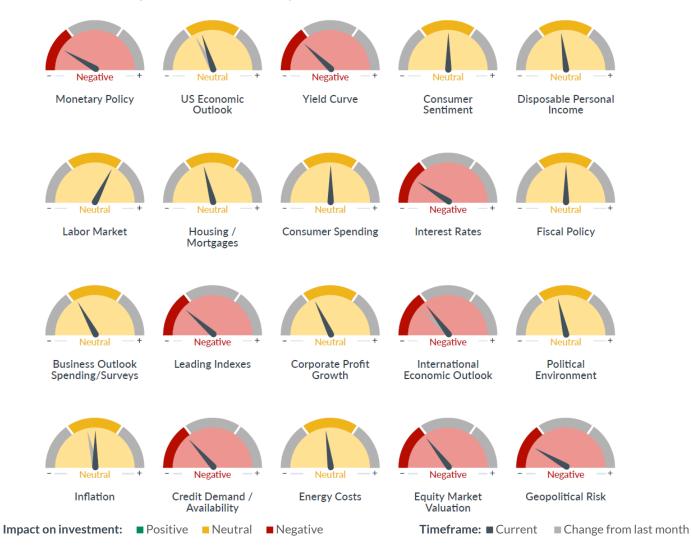


CNR Speedometers® - August 2023

Economic & Financial Indicators That are Forward-Looking Six to Nine Months

- Indicators have slowed as risk to the outlook increases.
- Recent slowing driven by higher inflation, higher interest rates and reduced credit availability.
- Consumers remain healthy, but resilience being tested.
- Indicators supportive of mild recession/slow growth outlook.

Impact on Economy and Financial Markets



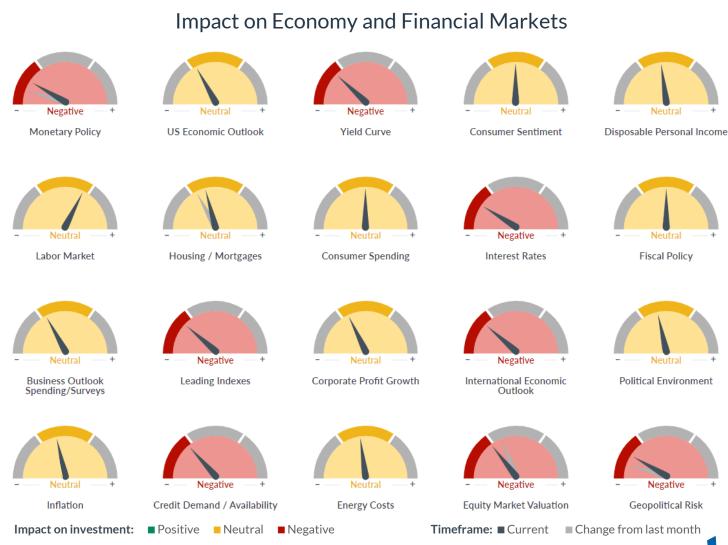
Source: Proprietary opinions based on CNR Research, as of August 2023. Information is subject to change and is not a guarantee of future results.



CNR Speedometers® – July 2023

Economic & Financial Indicators That are Forward-Looking Six to Nine Months

- Indicators have slowed as risk to the outlook increases.
- Recent slowing driven by higher inflation, higher interest rates and reduced credit availability.
- Consumers remain healthy, but resilience being tested.
- Indicators supportive of mild recession/slow growth outlook.



Source: Proprietary opinions based on CNR Research, as of July 2023. Information is subject to change and is not a guarantee of future results.

CNR Speedometers® – June 2023

Economic & Financial Indicators That are Forward-Looking Six to Nine Months

- Indicators have slowed as risk to the outlook increases.
- Recent slowing driven by higher inflation, higher interest rates and reduced credit availability.
- Consumers remain healthy, but resilience being tested.
- Indicators supportive of mild recession/slow growth outlook.

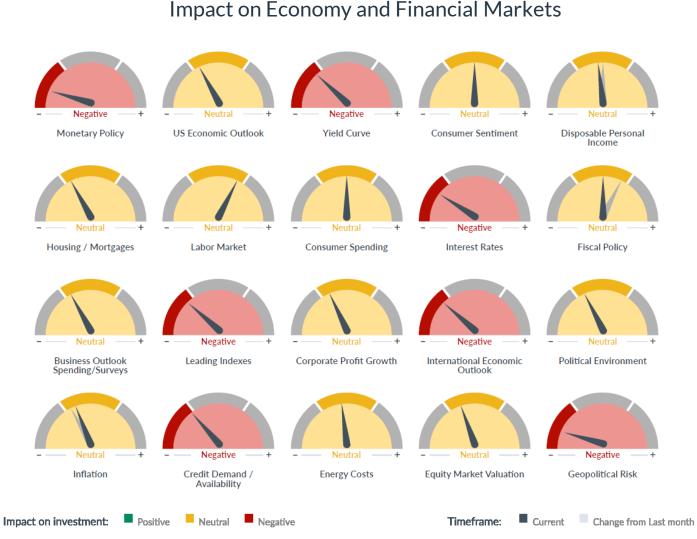
Impact on Economy and Financial Markets Monetary Policy US Economic Outlook Yield Curve Consumer Sentiment Disposable Personal Income Negative Labor Market Housing / Mortgages Consumer Spending Interest Rates Fiscal Policy Negative Negative **Business Outlook** Leading Indexes Corporate Profit Growth International Economic Political Environment Spending/Surveys Negative Negative Credit Demand / Availability Geopolitical Risk Inflation **Energy Costs Equity Market Valuation** Impact on investment: Positive Neutral Negative Timeframe: Current Change from Last month

Source: Proprietary opinions based on CNR Research, as of May 2023. Information is subject to change and is not a guarantee of future results.

CNR Speedometers® - May 2023

Economic & Financial Indicators That are Forward-Looking Six to Nine Months

- Indicators have slowed as risk to the outlook increases.
- Recent slowing driven by higher inflation, higher interest rates and reduced credit availability.
- Consumers remain healthy, but resilience being tested.
- Indicators supportive of mild recession/slow growth outlook.



Source: Proprietary opinions based on CNR Research, as of May 2023. Information is subject to change and is not a guarantee of future results.

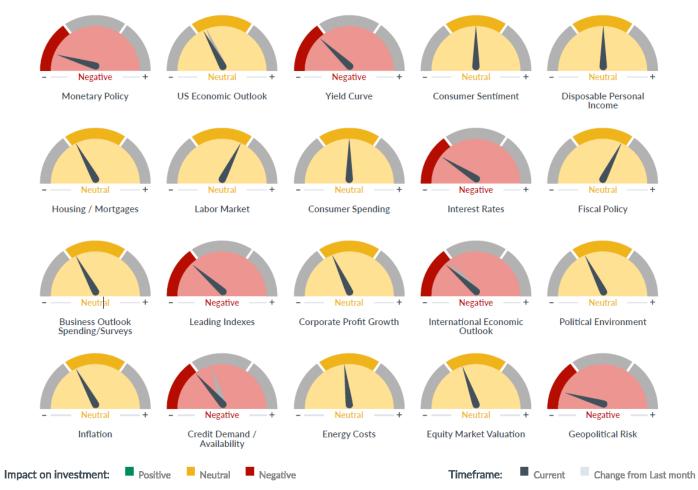


CNR Speedometers® – April 2023

Economic & Financial Indicators That are Forward-Looking Six to Nine Months

- Indicators have slowed as risk to the outlook increases.
- Recent slowing driven by higher inflation and commodity prices and more hawkish Fed policy.
- Watching geopolitical events with a heightened degree of concern.

Impact on Economy and Financial Markets



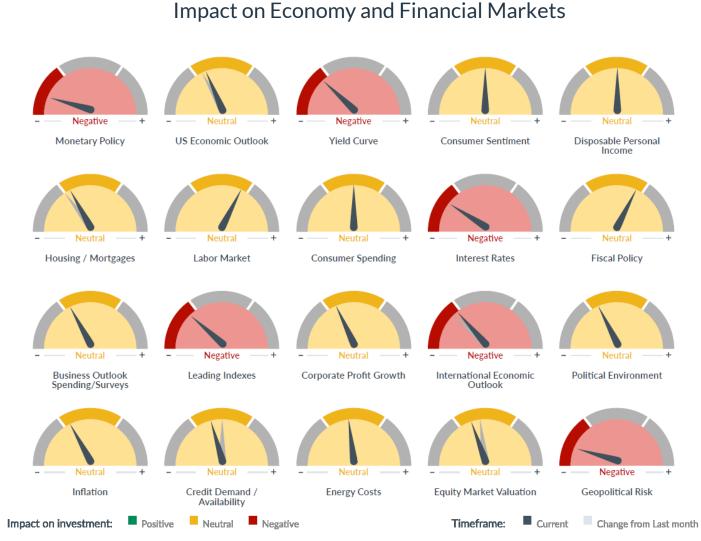
Source: Proprietary opinions based on CNR Research, as of April 2023. Information is subject to change and is not a guarantee of future results.



CNR Speedometers® - March 2023

Economic & Financial Indicators That are Forward-Looking Six to Nine Months

- Indicators have slowed as risk to the outlook increases.
- Recent slowing driven by higher inflation and commodity prices and more hawkish Fed policy.
- Watching geopolitical events with a heightened degree of concern.

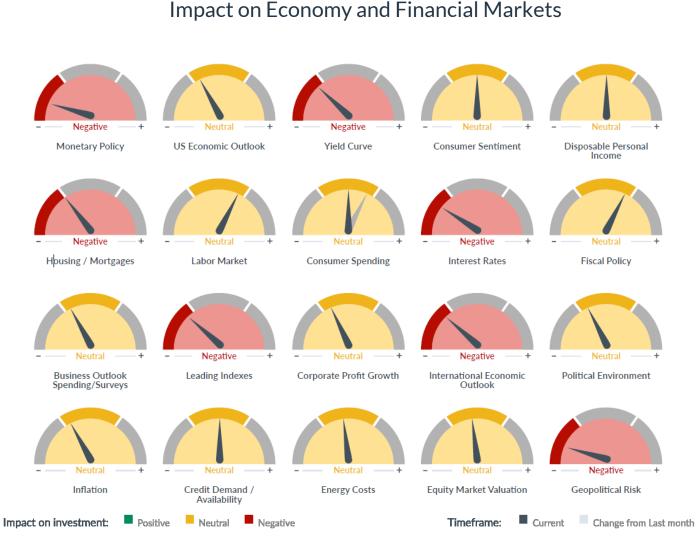


Source: Proprietary opinions based on CNR Research, as of March 2023. Information is subject to change and is not a guarantee of future results.

CNR Speedometers® – February 2023

Economic & Financial Indicators That are Forward-Looking Six to Nine Months

- Indicators have slowed as risk to the outlook increases.
- Recent slowing driven by higher inflation and commodity prices and more hawkish Fed policy.
- Watching geopolitical events with a heightened degree of concern.



Source: Proprietary opinions based on CNR Research, as of February 2023. Information is subject to change and is not a guarantee of future results.

CNR Speedometers® – January 2023

Economic & Financial Indicators That are Forward-Looking Six to Nine Months

- Indicators have slowed as risk to the outlook increases.
- Recent slowing driven by higher inflation and commodity prices and more hawkish Fed policy.
- Watching geopolitical events with a heightened degree of concern.

Impact on Economy and Financial Markets



Source: Proprietary opinions based on CNR Research, as of January 2023. Information is subject to change and is not a guarantee of future results.

CNR Speedometers® - December 2022

Economic & Financial Indicators That are Forward-Looking Six to Nine Months

- Indicators have slowed as risk to the outlook increases.
- Recent slowing driven by higher inflation and commodity prices and more hawkish Fed policy.
- Watching geopolitical events with a heightened degree of concern.

Impact on Economy and Financial Markets Monetary Policy **US Economic Outlook** Yield Curve Consumer Sentiment Disposable Personal Negative Housing / Mortgages Labor Market Consumer Spending Interest Rates Fiscal Policy **Business Outlook** Leading Indexes Corporate Profit Growth International Economic Political Environment Spending/Surveys Outlook Negative Inflation Credit Demand / **Energy Costs Equity Market Valuation** Geopolitical Risk Impact on investment: Positive Neutral Negative Timeframe: Current Change from Last month

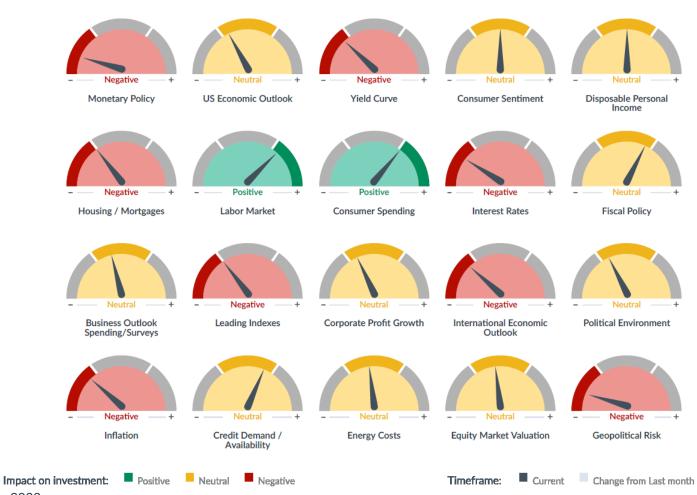
Source: Proprietary opinions based on CNR Research, as of December 2022. Information is subject to change and is not a guarantee of future results.

CNR Speedometers - November 2022

Economic & Financial Indicators That are Forward-Looking Six to Nine Months

- Indicators have slowed as risk to the outlook increases.
- Recent slowing driven by higher inflation and commodity prices and more hawkish Fed policy.
- Watching geopolitical events with a heightened degree of concern.

Impact on Economy and Financial Markets



Source: CNR Research as of November 2022.

CNR Speedometers - October 2022

Economic & Financial Indicators That are Forward-Looking Six to Nine Months

- Indicators have slowed as risk to the outlook increases.
- Recent slowing driven by higher inflation and commodity prices and more hawkish Fed policy.
- Watching geopolitical events with a heightened degree of concern.

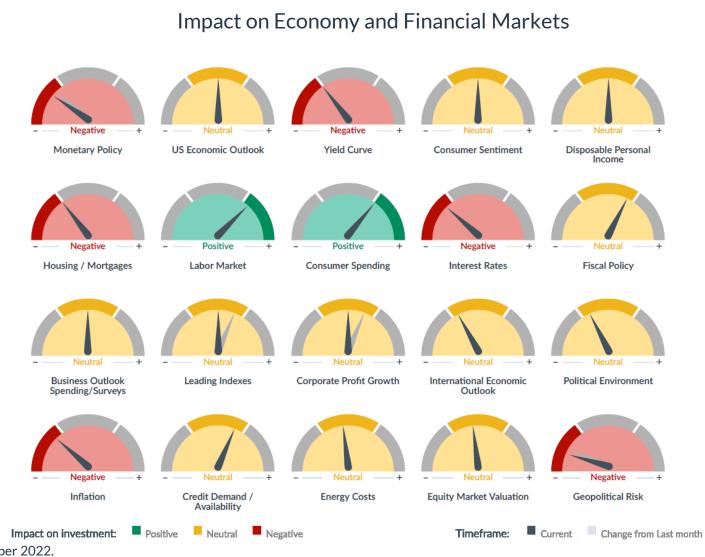
Impact on Economy and Financial Markets Monetary Policy **US Economic Outlook** Yield Curve **Consumer Sentiment** Disposable Personal Housing / Mortgages Labor Market **Consumer Spending** Interest Rates **Fiscal Policy** Negative Negative **Business Outlook Leading Indexes** Corporate Profit Growth International Economic **Political Environment** Spending/Surveys Negative Negative Credit Demand / Geopolitical Risk Inflation **Energy Costs Equity Market Valuation** Current Change from Last month Neutral Negative Positive Impact on investment:

Source: CNR Research as of October 2022.

CNR Speedometers - September 2022

Economic & Financial Indicators That are Forward-Looking Six to Nine Months

- Indicators have slowed as risk to the outlook increases.
- Recent slowing driven by higher inflation and commodity prices and more hawkish Fed policy.
- Watching geopolitical events with a heightened degree of concern.



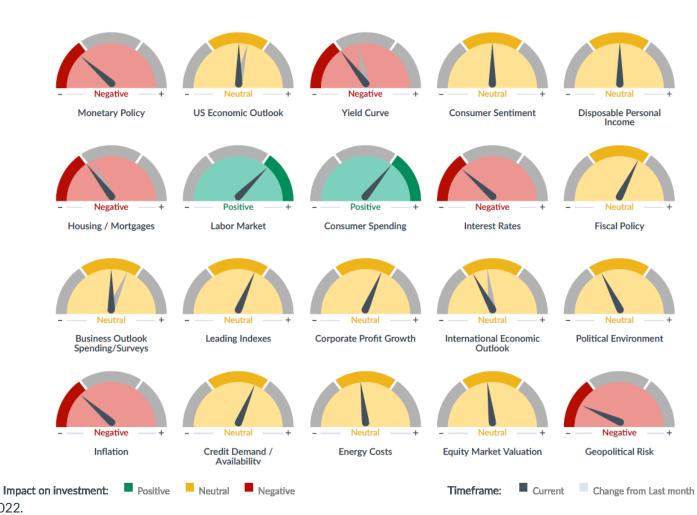
 $Source: CNR\ Research\ as\ of\ September\ 2022.$

CNR Speedometers - August 2022

Economic & Financial Indicators That are Forward-Looking Six to Nine Months

- Indicators have become more balanced as risk to the outlook increase.
- Recent moderation driven by higher inflation and commodity prices and more hawkish Fed policy.
- Watching geopolitical events with a heightened degree of concern.

Impact on Economy and Financial Markets



Source: CNR Research as of August 2022.

CNR Speedometers - July 2022

Economic & Financial Indicators That are Forward-Looking Six to Nine Months

- Indicators have become more balanced as risk to the outlook increase.
- Recent moderation driven by higher inflation and commodity prices and more hawkish Fed policy.
- Watching geopolitical events with a heightened degree of concern.

Negative **Monetary Policy US Economic Outlook Yield Curve Consumer Sentiment** Disposable Personal Income Housing / Mortgages Labor Market **Consumer Spending** Interest Rates **Fiscal Policy Business Outlook Leading Indexes** Corporate Profit Growth International Economic **Political Environment** Spending/Surveys Outlook Negative Negative Inflation Credit Demand / **Energy Costs Equity Market Valuation** Geopolitical Risk

Impact on Economy and Financial Markets

Source: CNR Research as of July 2022.

Change from Last month

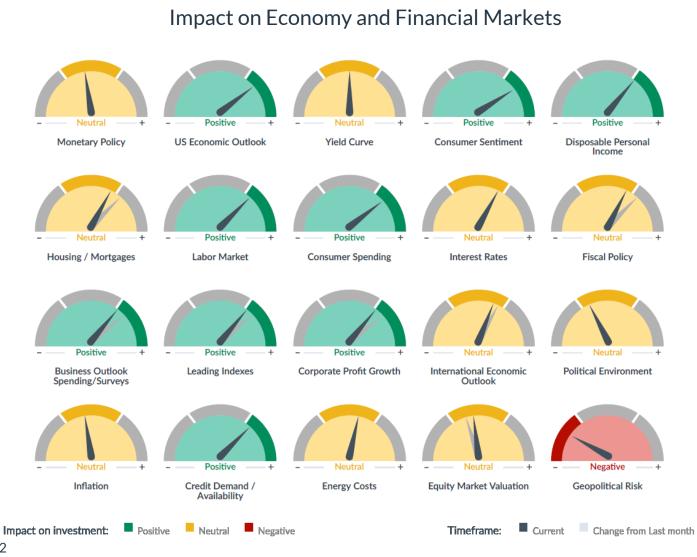
Neutral Negative

Impact on investment: Positive

CNR Speedometers - June 2022

Economic & Financial Indicators That are Forward-Looking Six to Nine Months

- 9 Green, 10 Yellow, 1 Red.
- Believe secular strength should offset cyclical inflation headwinds.
- Watching geopolitical events with a heightened degree of concern.
- All eyes on Fed

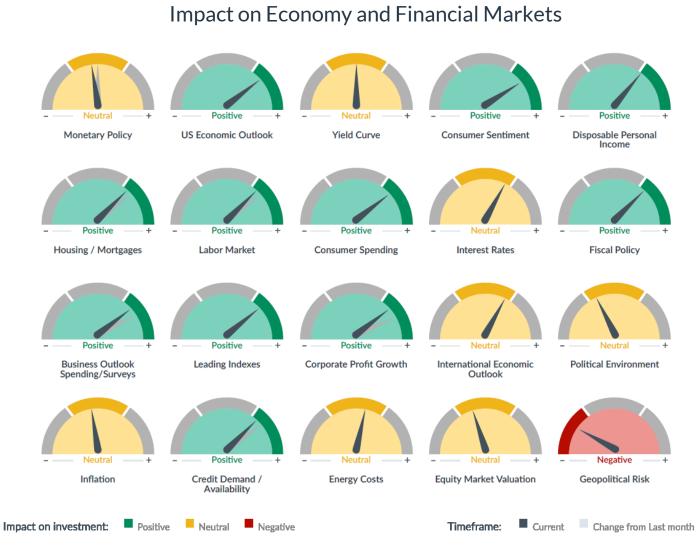


Source: CNR Research as of June 2022

CNR Speedometers - May 2022

Economic & Financial Indicators That are Forward-Looking Six to Nine Months

- Indicators
 moderating, but
 remain positive on
 balance, reflecting
 generally solid
 fundamentals.
- Recent moderation driven by higher inflation and commodity prices and more hawkish Fed policy.
- Believe secular strength in the US should offset cyclical inflation headwinds.
- Watching geopolitical events with a heightened degree of concern.



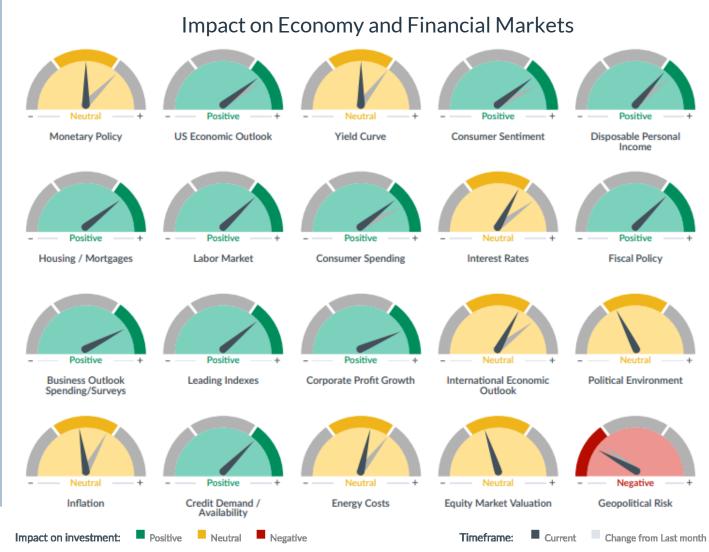
Source: CNR Research as of May 2022



CNR Speedometers - April 2022

Economic & Financial Indicators That are Forward-Looking Six to Nine Months

- Have shifted speedometers to reflect higher inflation and commodity prices and more hawkish Fed policy.
- Believe secular strength in the US should offset cyclical inflation headwinds.
- Watching geopolitical events with a heightened degree of concern.



Source: CNR Research as of April 2022



Economic & Financial Indicators - March 2022 Update

Indicators Are Forward-Looking Six to Nine Months

Indicators
support our
multiyear
economic
expansion thesis.
While growth
rates are likely to
slow, we see a
durable
expansion
continuing into
2022 and beyond.



Source: CNR Research as of March 2022



Economic & Financial Indicators - March 2022

Indicators Are Forward-Looking Six to Nine Months

Indicators
support our
multiyear
economic
expansion thesis.
While growth
rates are likely to
slow, we see a
durable
expansion
continuing into
2022 and beyond.



Source: CNR Research as of March 2022



Economic & Financial Indicators - February 2022

Indicators Are Forward-Looking Six to Nine Months

Indicators
support our
multiyear
economic
expansion thesis.
While growth
rates are likely
to slow, we see
a durable
expansion
continuing into
2022 and
beyond.



Source: CNR Research as of February 2022



Economic and Financial Indicators – January 2022

Indicators Are Forward-Looking Six to Nine Months

Indicators
support our
multiyear
economic
expansion thesis.
While growth
rates are likely to
slow, we see a
durable
expansion
continuing into
2022 and beyond.



Source: CNR Research as of January 2022.



Economic and Financial Indicators - December 2021

Indicators Are Forward-Looking Six to Nine Months



Economic and Financial Indicators - November 2021

Indicators Are Forward-Looking Six to Nine Months



Economic and Financial Indicators - October 2021

Indicators Are Forward-Looking Six to Nine Months



Economic and Financial Indicators - September 2021

Indicators Are Forward-Looking Six to Nine Months



Economic and Financial Indicators - August 2021

Indicators Are Forward-Looking Six to Nine Months



Economic and Financial Indicators - July 2021

Indicators Are Forward-Looking Six to Nine Months



Economic and Financial Indicators - June 2021

Indicators Are Forward-Looking Six to Nine Months



Economic and Financial Indicators - May 2021

Indicators Are Forward-Looking Six to Nine Months



Economic and Financial Indicators - April 2021

Indicators Are Forward-Looking Six to Nine Months



Economic and Financial Indicators - March 2021

Indicators Are Forward-Looking Six to Nine Months



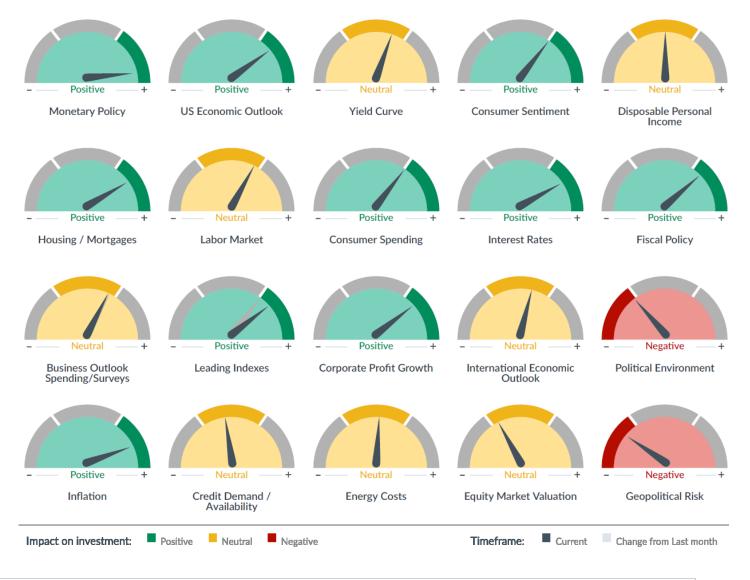
Economic and Financial Indicators - February 2021

Indicators Are Forward-Looking Six to Nine Months



Economic and Financial Indicators - January 2021

Indicators Are Forward-Looking Six to Nine Months



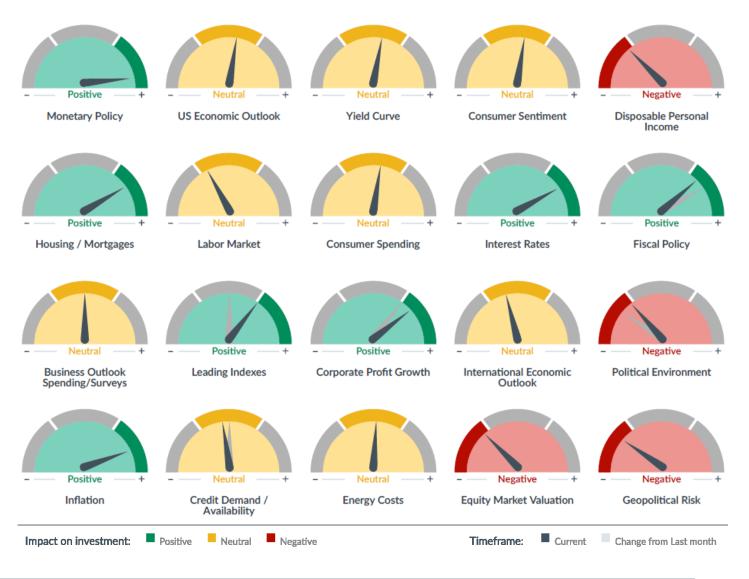
Economic and Financial Indicators - December 2020

Indicators Are Forward-Looking Three to Six Months



Economic and Financial Indicators - November 2020

Indicators Are Forward-Looking Three to Six Months



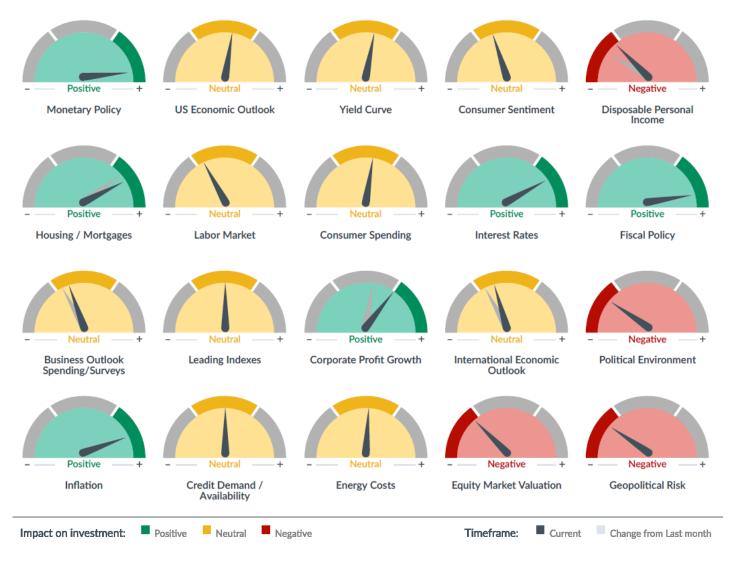
Economic and Financial Indicators - October 2020

Indicators Are Forward-Looking Three to Six Months



Economic and Financial Indicators - September 2020

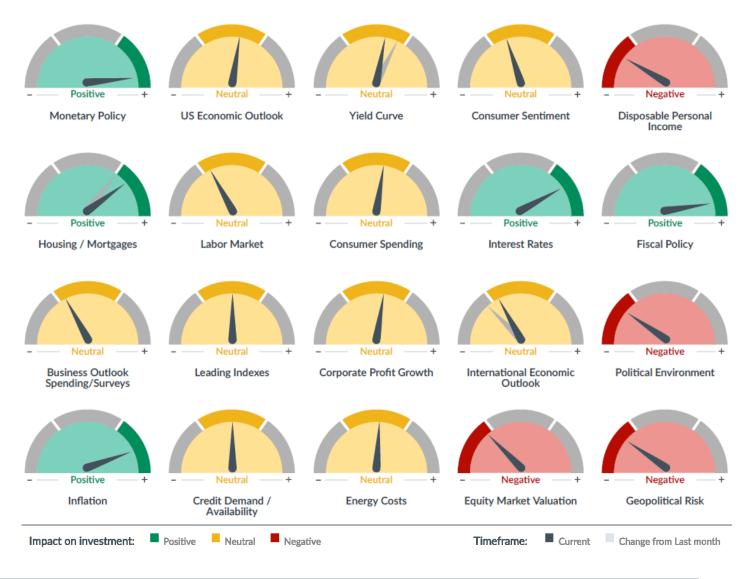
Indicators Are Forward-Looking Three to Six Months



Economic and Financial Indicators - August 2020

Indicators Are Forward-Looking Three to Six Months

Indicators are signaling a recovery from the COVID-19 crisis is underway.

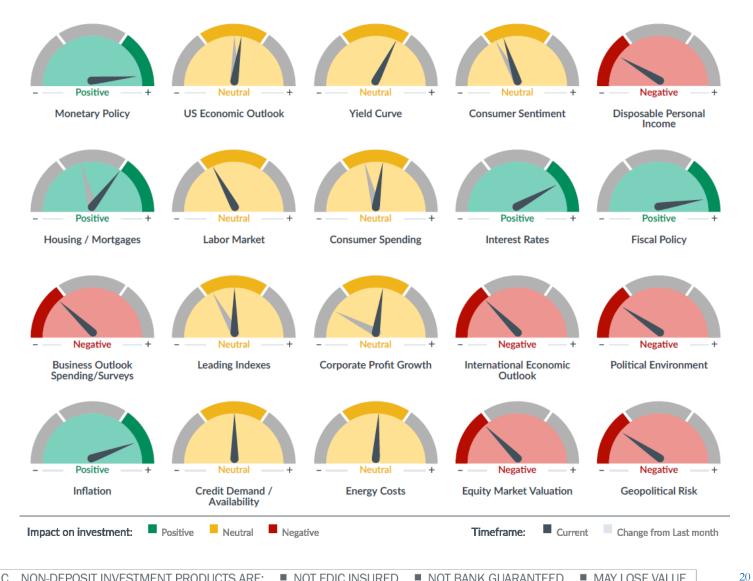


19

Economic and Financial Indicators - July 2020

Indicators Are Forward-Looking Three to Six Months

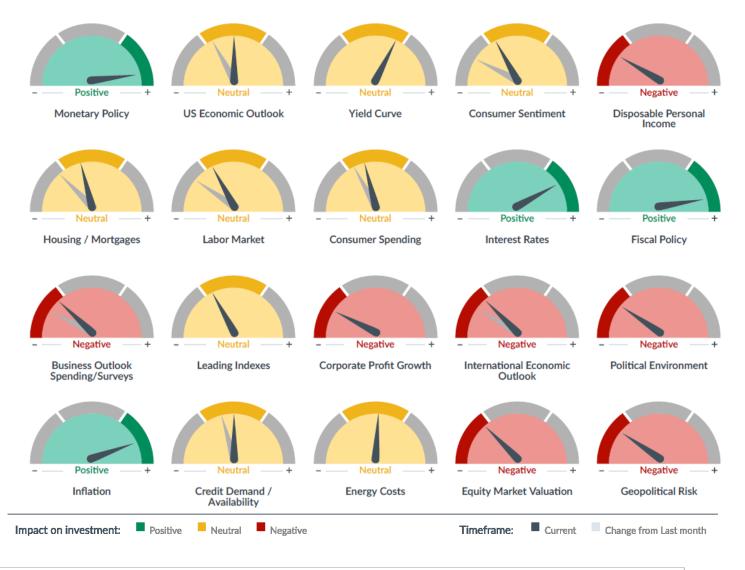
Indicators are now signaling a bottoming in economic activity from the COVID-19 crisis and a gradual recovery to normalization ahead.



Economic and Financial Indicators - June 2020

Indicators Are Forward-Looking Three to Six Months

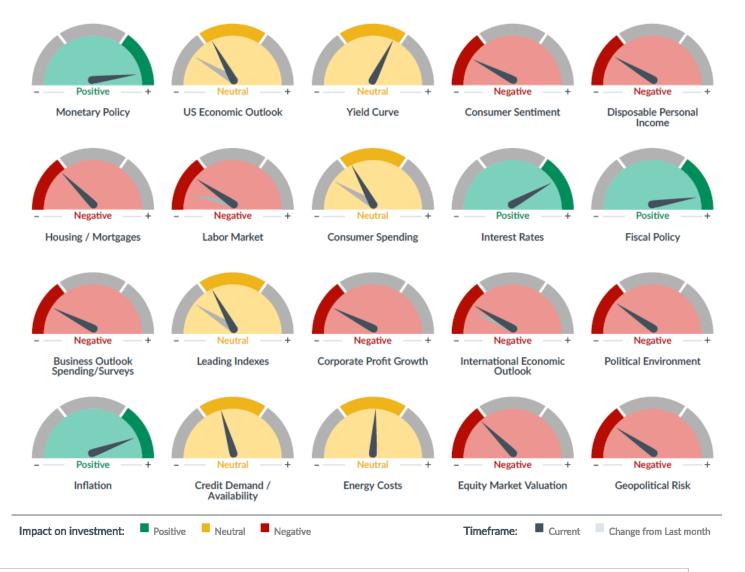
Indicators are now signaling a bottoming in economic activity from the COVID-19 crisis and a gradual recovery to normalization ahead.



Economic and Financial Indicators - May 2020

Indicators Are Forward-Looking Three to Six Months

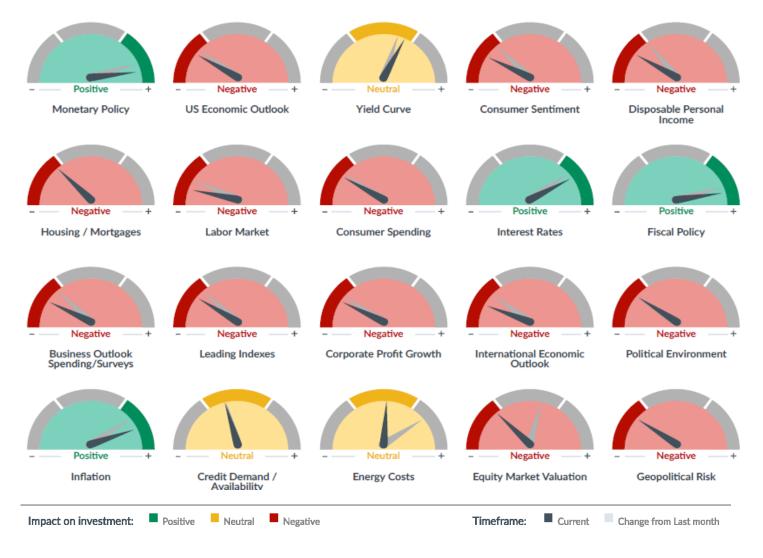
City National Rochdale indicators are signaling short but significant recession followed by slow recovery starting in Q3.



Economic and Financial Indicators - April 2020

Indicators Are Forward-Looking Three to Six Months

City National Rochdale indicators are signaling short but significant recession over the next two quarters.



Economic and Financial Indicators - March 2020

Indicators Are Forward-Looking Three to Six Months

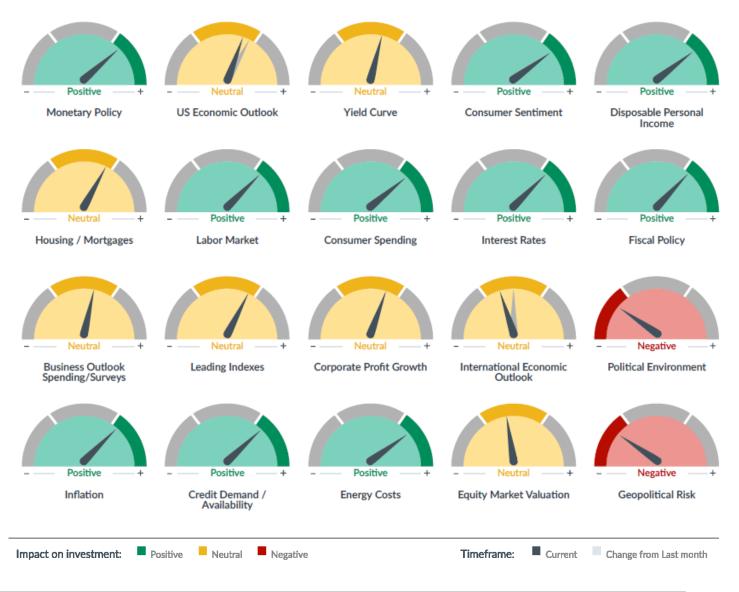
City National Rochdale indicators are signaling short but significant recession over the next two quarters.



Economic and Financial Indicators - February 2020

Indicators Are Forward-Looking Three to Six Months

City National Rochdale indicators are signaling slowing but sustainable growth ahead.



Economic and Financial Indicators - January 2020

Indicators Are Forward-Looking Three to Six Months

City National Rochdale indicators show widespread strength and continue to signal moderating but still healthy U.S. economic growth ahead.



Economic and Financial Indicators - December 2019

Indicators Are Forward-Looking Three to Six Months

City National Rochdale indicators show widespread strength and continue to signal moderating but still healthy U.S. economic growth ahead.



Economic and Financial Indicators - November 2019

Indicators Are Forward-Looking Three to Six Months

City National Rochdale indicators show widespread strength and continue to signal moderating but still healthy U.S. economic growth ahead.



Economic and Financial Indicators - October 2019

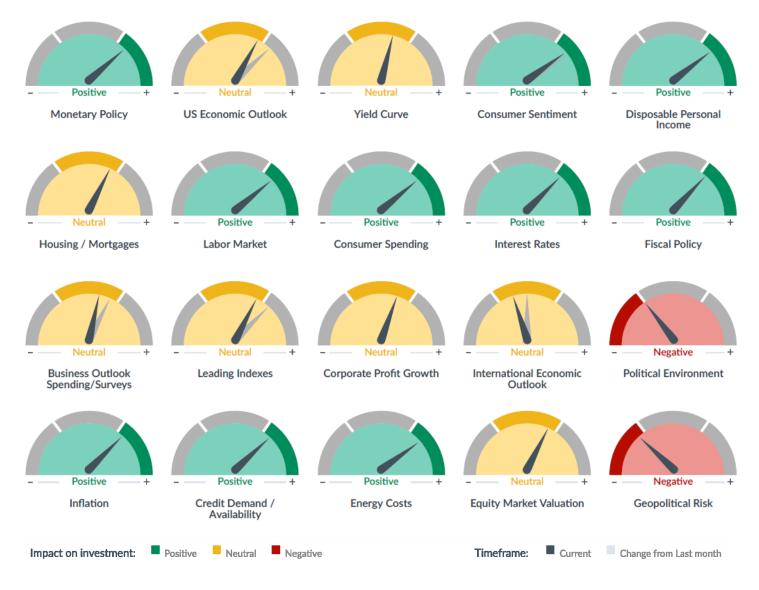
Indicators Are Forward-Looking Three to Six Months

City National Rochdale indicators show widespread strength and continue to signal moderating but still healthy U.S. economic growth ahead.



Economic and Financial Indicators – September 2019

Indicators Are Forward-Looking Three to Six Months



Economic and Financial Indicators – August 2019

Indicators Are Forward-Looking Three to Six Months



Economic and Financial Indicators – July 2019

Indicators Are Forward-Looking Three to Six Months



Economic and Financial Indicators – June 2019

Indicators Are Forward-Looking Three to Six Months



Economic and Financial Indicators – May 2019

Indicators Are Forward-Looking Three to Six Months



Economic and Financial Indicators – April 2019

Indicators Are Forward-Looking Three to Six Months



Economic and Financial Indicators – March 2019

Indicators Are Forward-Looking Three to Six Months



Economic and Financial Indicators – February 2019

Indicators Are Forward-Looking Three to Six Months



Economic and Financial Indicators – January 2019

Indicators Are Forward-Looking Three to Six Months



Economic and Financial Indicators – December 2018

Indicators Are Forward-Looking Three to Six Months



Economic and Financial Indicators – November 2018

Indicators Are Forward-Looking Three to Six Months



Economic and Financial Indicators – October 2018

Indicators Are Forward-Looking Three to Six Months



Economic and Financial Indicators – September 2018

Indicators Are Forward-Looking Three to Six Months



Economic and Financial Indicators – August 2018

Indicators Are Forward-Looking Three to Six Months



Economic and Financial Indicators – July 2018

Indicators Are Forward-Looking Three to Six Months

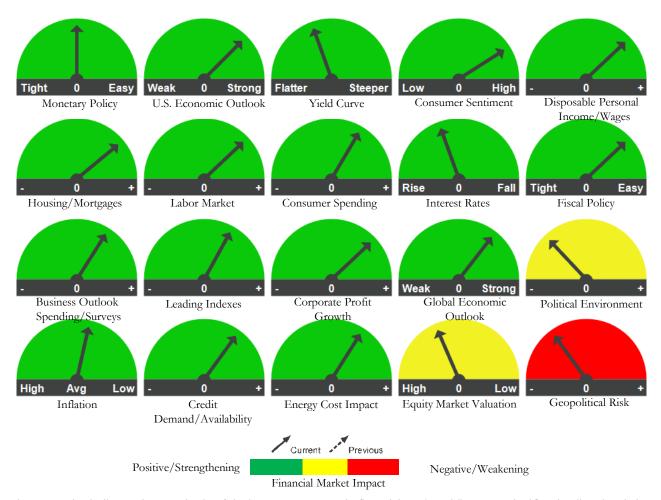




Economic and Financial Indicators – June 2018

Indicators Are Forward-Looking Three to Six Months

City National Rochdale indicators show widespread strength and continue to signal modest U.S. economic growth ahead.

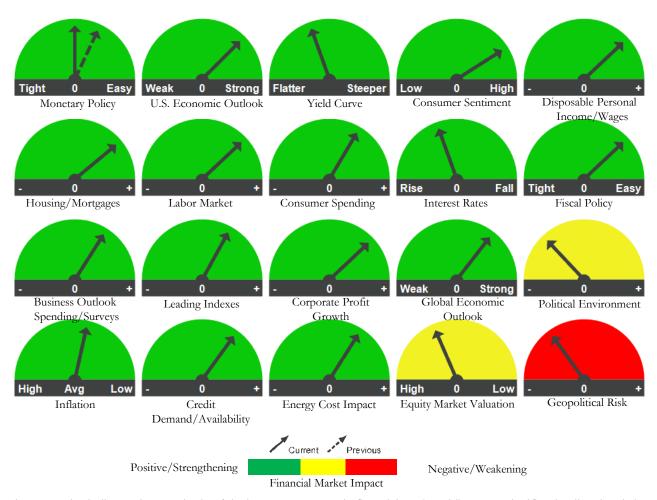




Economic and Financial Indicators – May 2018

Indicators Are Forward-Looking Three to Six Months

City National Rochdale indicators show widespread strength and continue to signal modest U.S. economic growth ahead.

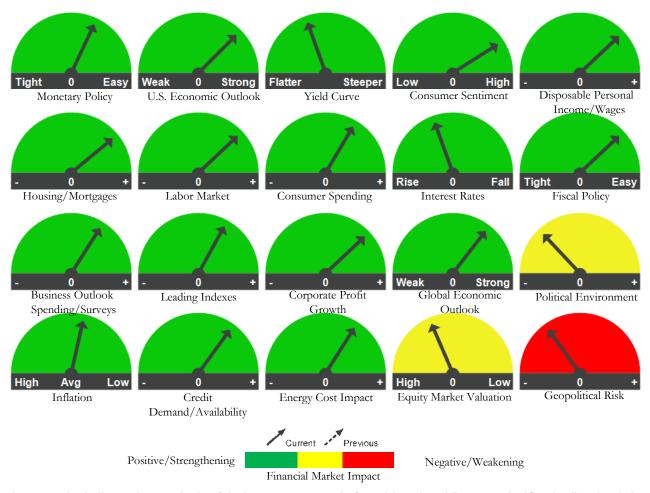




Economic and Financial Indicators – April 2018

Indicators Are Forward-Looking Three to Six Months

City National Rochdale indicators show widespread strength and continue to signal modest U.S. economic growth ahead.

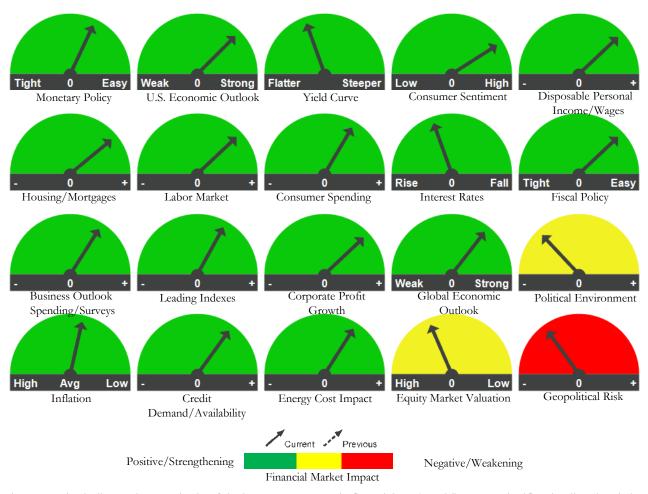




Economic and Financial Indicators – March 2018

Indicators Are Forward-Looking Three to Six Months

City National Rochdale indicators show widespread strength and continue to signal modest U.S. economic growth ahead.

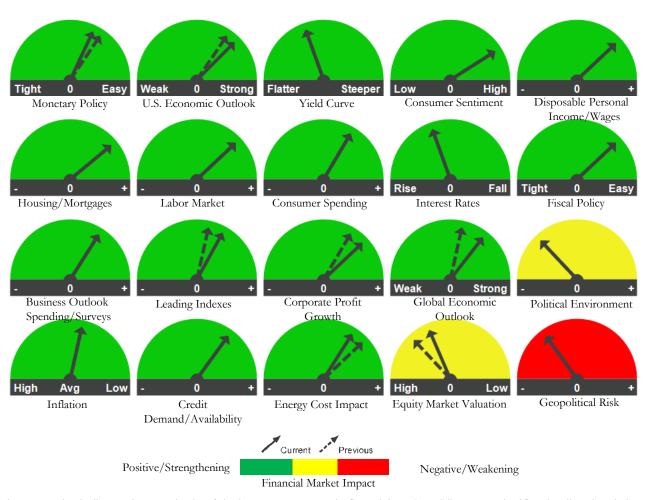




Economic and Financial Indicators – February 2018

Indicators Are Forward-Looking Three to Six Months

City National Rochdale indicators show widespread strength and continue to signal modest U.S. economic growth ahead.

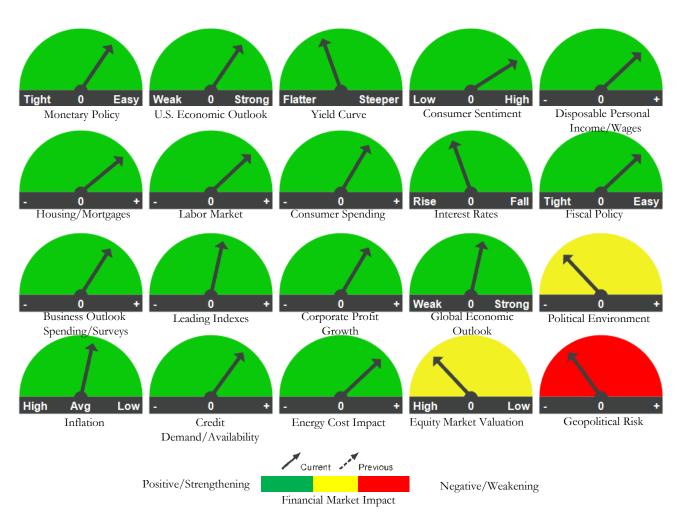




Economic and Financial Indicators – January 2018

Indicators Are Forward-Looking Three to Six Months

City National Rochdale indicators show widespread strength and continue to signal modest U.S. economic growth ahead.

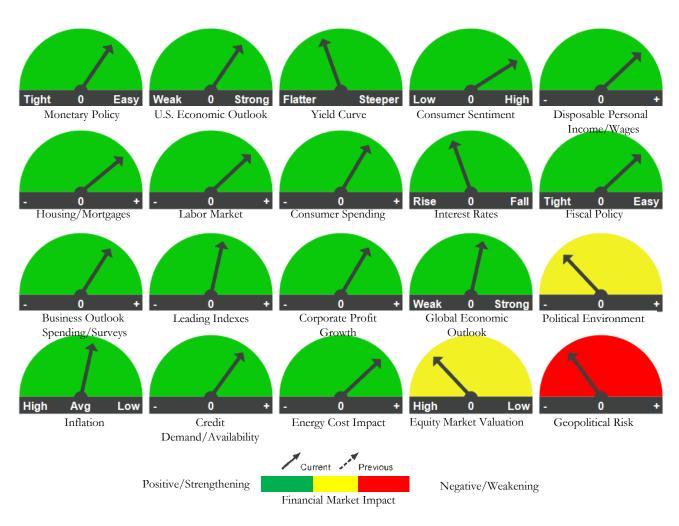




Economic and Financial Indicators – December 2017

Indicators Are Forward-Looking Three to Six Months

City National Rochdale indicators show widespread strength and continue to signal modest U.S. economic growth ahead.

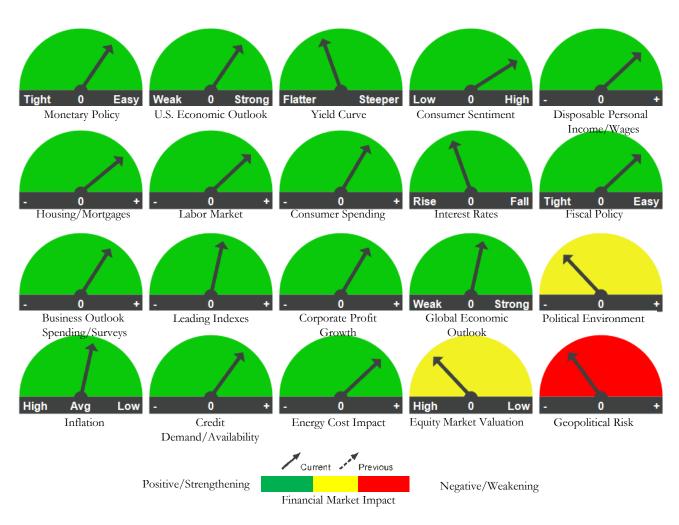




Economic and Financial Indicators – November 2017

Indicators Are Forward-Looking Three to Six Months

City National Rochdale indicators show widespread strength and continue to signal modest U.S. economic growth ahead.





Economic and Financial Indicators – October 2017

Indicators Are Forward-Looking Three to Six Months

City National Rochdale indicators show widespread strength and continue to signal modest U.S. economic growth ahead.

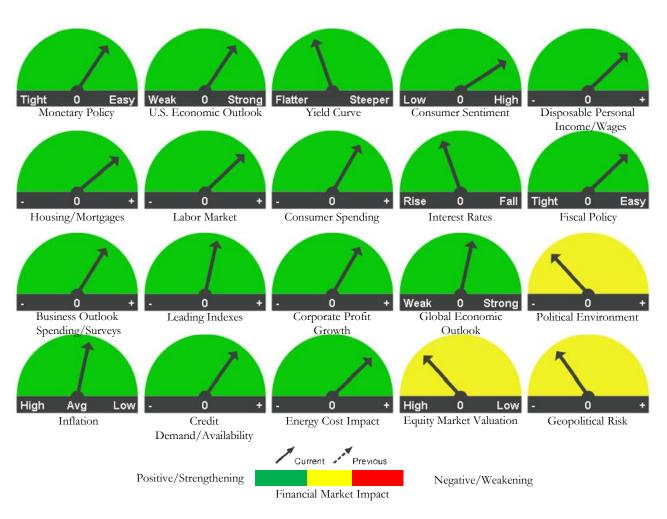




Economic and Financial Indicators – September 2017

Indicators Are Forward-Looking Three to Six Months

City National Rochdale indicators show widespread strength and continue to signal modest U.S. economic growth ahead.

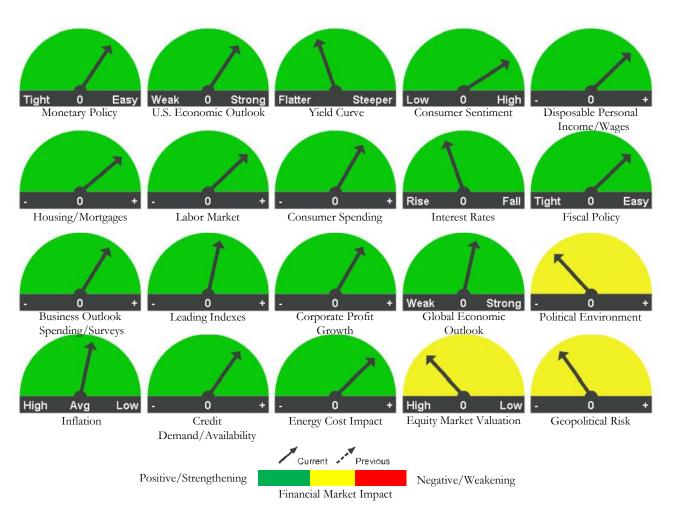




Economic and Financial Indicators – August 2017

Indicators Are Forward-Looking Three to Six Months

City National Rochdale indicators show widespread strength and continue to signal modest U.S. economic growth ahead.

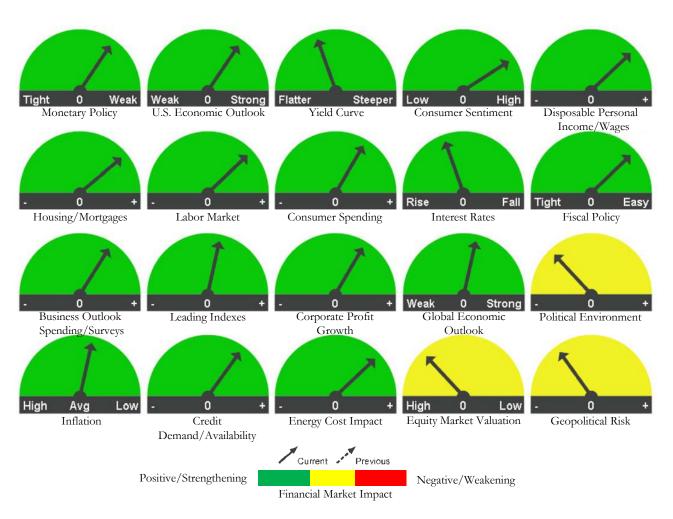




Economic and Financial Indicators – July 2017

Indicators Are Forward-Looking Three to Six Months

City National Rochdale indicators show widespread strength and continue to signal modest U.S. economic growth ahead.






Economic and Financial Indicators – June 2017

Indicators Are Forward-Looking Three to Six Months

City National Rochdale indicators show widespread strength and continue to signal modest U.S. economic growth ahead.

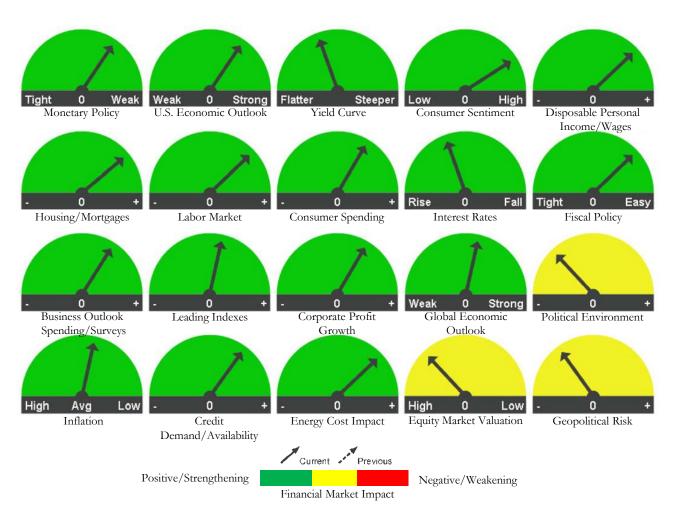




Economic and Financial Indicators – May 2017

Indicators Are Forward-Looking Three to Six Months

City National Rochdale indicators show widespread strength and continue to signal modest U.S. economic growth ahead.

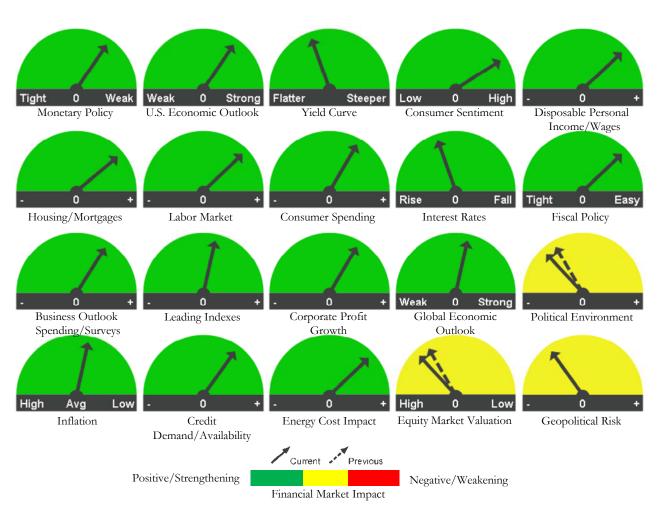




Economic and Financial Indicators – April 2017

Indicators Are Forward-Looking Three to Six Months

City National Rochdale indicators show widespread strength and continue to signal modest U.S. economic growth ahead.

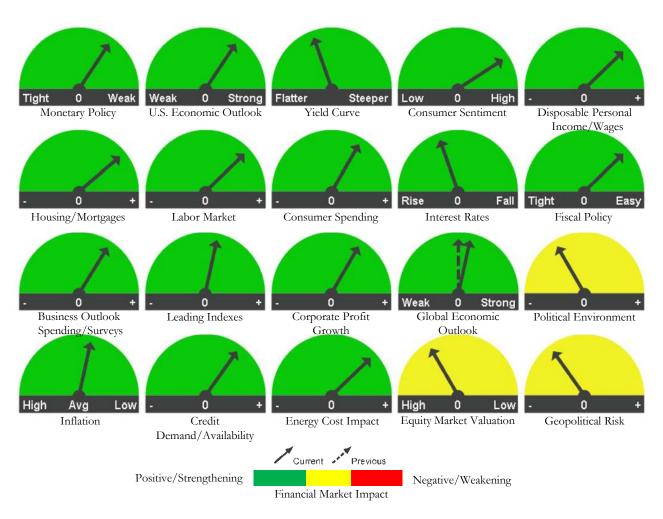




Economic and Financial Indicators – March 2017

Indicators Are Forward-Looking Three to Six Months

City National Rochdale indicators show widespread strength and continue to signal modest U.S. economic growth ahead.

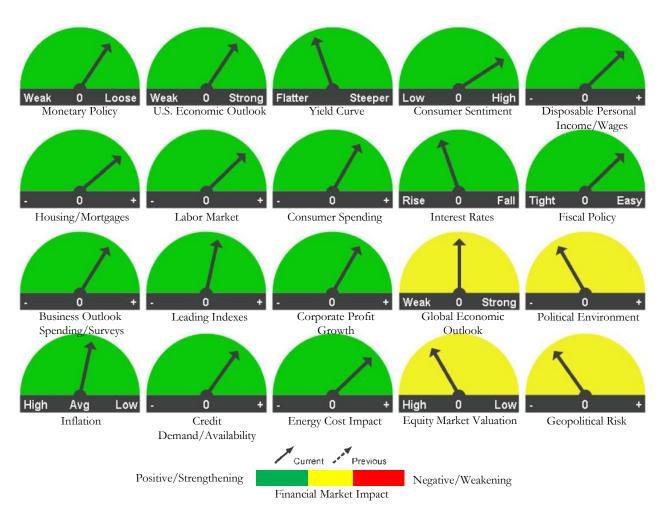




Economic and Financial Indicators – February 2017

Indicators Are Forward-Looking Three to Six Months

City National Rochdale indicators show widespread strength and continue to signal modest U.S. economic growth ahead.



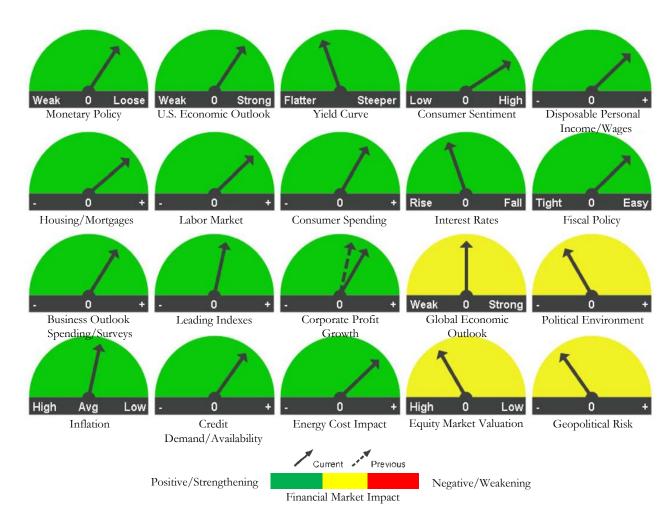


Economic and Financial Indicators – January 2017

Indicators Are Forward-Looking Three to Six Months

HIGHLIGHTS

- Indicators signal modest U.S. economic growth ahead
- Trump victory raises significant policy uncertainty
- Healthy consumer and labor fundamentals
- Fiscal stimulus should help boost growth
- Fed policy still accommodative, but effectiveness waning
- Steady housing recovery continues
- Uncertain political environment = lower business confidence
- Trade protectionism another challenge for global economy
- Valuations appear "full and fair"
- Corporate profit growth set for modest improvement



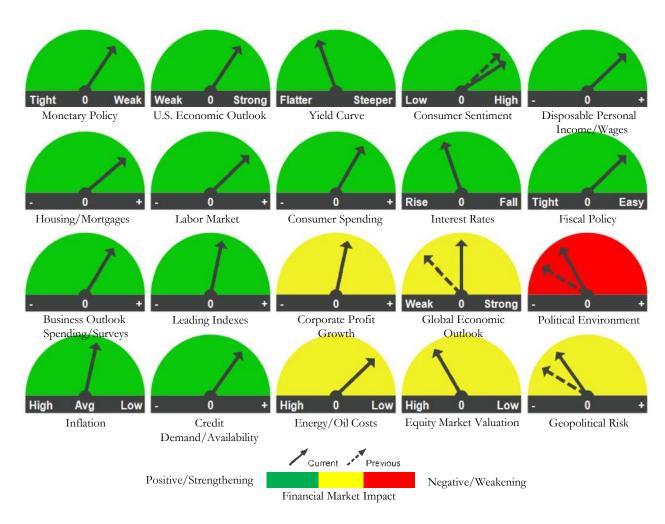


Economic and Financial Indicators – December 2016

Indicators Are Forward-Looking Three to Six Months

HIGHLIGHTS

- Indicators signal modest U.S. economic growth ahead
- Trump victory raises significant policy uncertainty
- Healthy consumer and labor fundamentals
- Fiscal stimulus should help boost growth
- Fed policy still accommodative, but effectiveness waning
- Steady housing recovery continues
- Uncertain political environment = lower business confidence
- Trade protectionism another challenge for global economy
- Valuations appear "full and fair"
- Corporate profit growth set for modest improvement



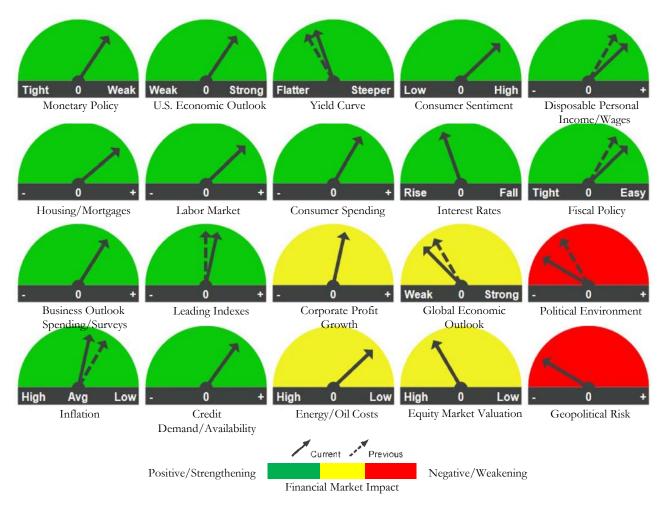


Economic and Financial Indicators – Revised November 2016

Indicators Are Forward-Looking Three to Six Months

HIGHLIGHTS

- Indicators signal modest U.S. economic growth ahead
- Trump victory raises significant policy uncertainty
- Healthy consumer and labor fundamentals
- Fiscal stimulus should help boost growth
- Fed policy still accommodative, but effectiveness waning
- Steady housing recovery continues
- Uncertain political environment = lower business confidence
- Trade protectionism another challenge for global economy
- Valuations appear "full and fair"
- Corporate profit growth set for modest improvement



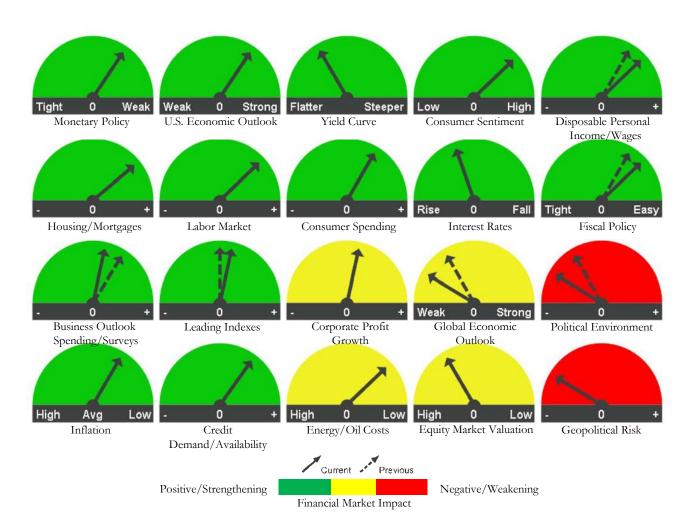


Economic and Financial Indicators – November 2016

Indicators Are Forward-Looking Three to Six Months

HIGHLIGHTS

- Indicators signal modest U.S. economic growth ahead
- Trump victory raises significant policy uncertainty
- Healthy consumer and labor fundamentals
- Fiscal stimulus should help boost growth
- Fed policy still accommodative, but effectiveness waning
- Steady housing recovery continues
- Uncertain political environment = lower business confidence
- Trade protectionism another challenge for global economy
- Valuations appear "full and fair"
- Corporate profit growth set for modest improvement



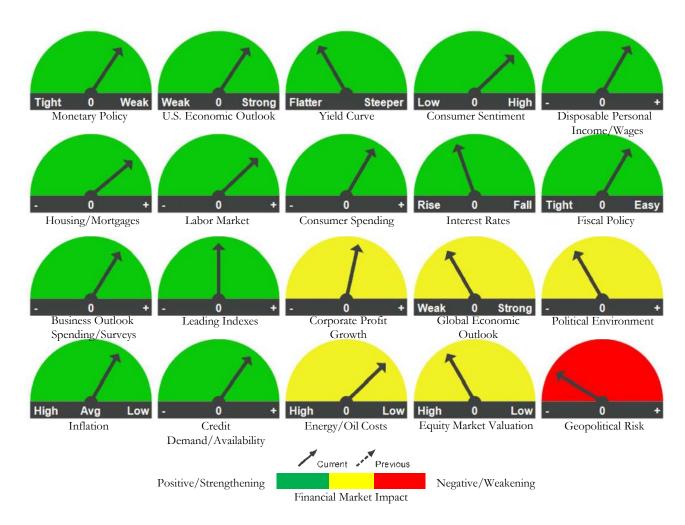


Economic and Financial Indicators – October 2016

Indicators Are Forward-Looking Three to Six Months

HIGHLIGHTS

- Overall, indicators continue to suggest steady improvement ahead in the U.S. economy.
- Better consumer fundamentals should continue to support consumption.
- Monetary policy remains accommodative, but its effectiveness looks to be waning.
- China hard landing fears, the commodities slump, and Fed tightening concerns have all diminished since earlier in the year.
- Uncertainty over the U.S. presidential election is likely to weigh on markets.
- With slowing global GDP growth, rising wages in the U.S. and prospects for the dollar to remain strong, profit growth is expected to be challenged in coming months.



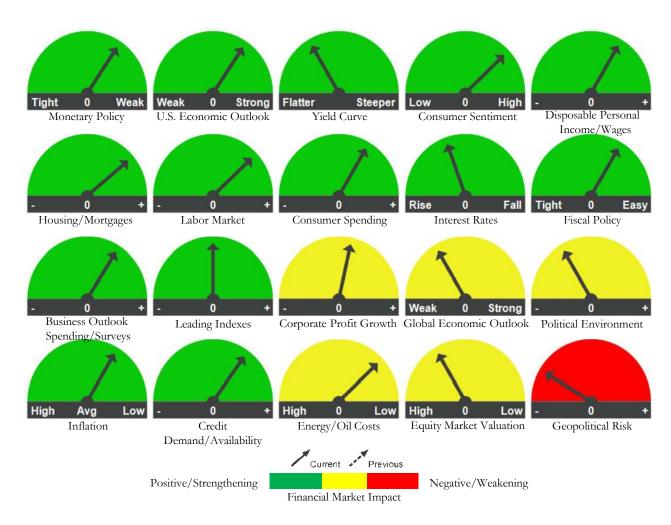


Economic and Financial Indicators – September 2016

Indicators Are Forward-Looking Three to Six Months

HIGHLIGHTS

- Overall, indicators continue to suggest steady improvement ahead in the U.S. economy.
- Better consumer fundamentals should continue to support consumption.
- Monetary policy remains accommodative, but its effectiveness looks to be waning.
- China hard landing fears, the commodities slump, and Fed tightening concerns have all diminished since earlier in the year.
- Uncertainty over the U.S. presidential election is likely to weigh on markets.
- With slowing global GDP growth, rising wages in the U.S. and prospects for the dollar to remain strong, profit growth is expected to be challenged in coming months.



Speedometer color indicates the magnitude of the impact on economic financial markets. The arrow signifies the directional change in the indicator. Two arrows indicate a change from the previous month. One arrow indicates that no change occurred.

Source: City National Rochdale. As of September 2016.

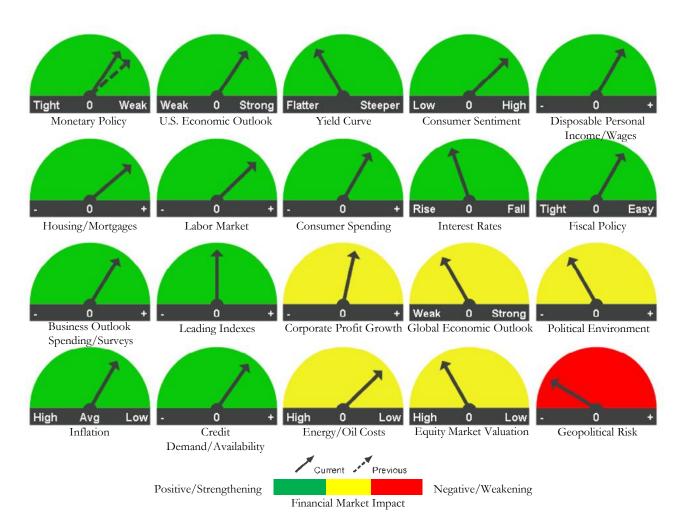


Economic and Financial Indicators – August 2016

Indicators Are Forward-Looking Three to Six Months

HIGHLIGHTS

- Overall, indicators continue to suggest steady improvement ahead in the U.S. economy.
- Better consumer fundamentals should continue to support consumption.
- Monetary policy remains accommodative, but its effectiveness looks to be waning.
- China hard landing fears, the commodities slump, and Fed tightening concerns have all diminished since earlier in the year.
- Uncertainty over the U.S. presidential election is likely to weigh on markets.
- With slowing global GDP growth, rising wages in the U.S. and prospects for the dollar to remain strong, profit growth is expected to be challenged in coming months.



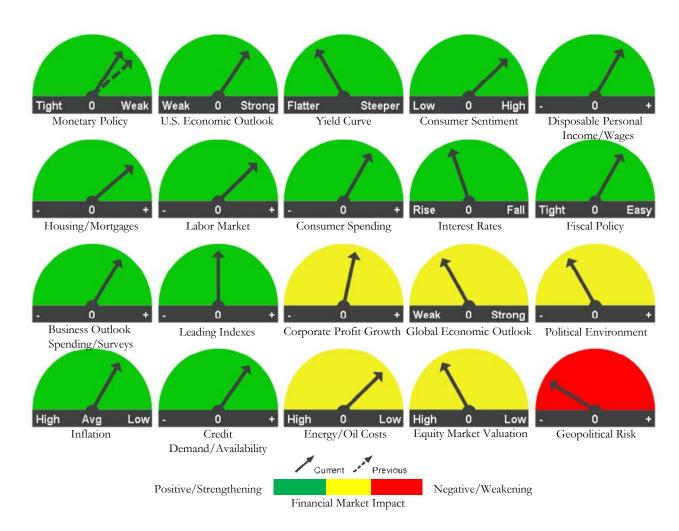


Economic and Financial Indicators – July 2016

Indicators Are Forward-Looking Three to Six Months

HIGHLIGHTS

- Overall, indicators continue to suggest steady improvement ahead in the U.S. economy.
- Better consumer fundamentals should continue to support consumption.
- Monetary policy remains accommodative, but its effectiveness looks to be waning.
- China hard landing fears, the commodities slump, and Fed tightening concerns have all diminished since earlier in the year.
- Uncertainty over the U.S. presidential election is likely to weigh on markets.
- With slowing global GDP growth, rising wages in the U.S. and prospects for the dollar to remain strong, profit growth is expected to be challenged in coming months.



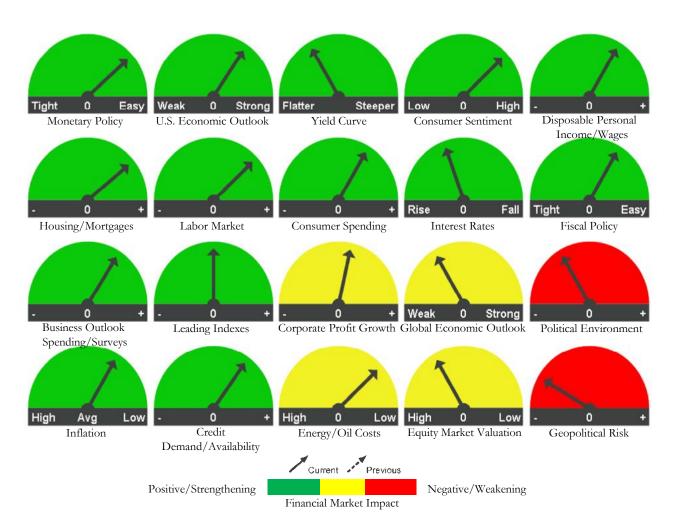


Economic and Financial Indicators – June 2016

Indicators Are Forward-Looking Three to Six Months

HIGHLIGHTS

- Overall, indicators continue to suggest steady improvement ahead in the U.S. economy.
- Better consumer fundamentals should continue to support consumption.
- China hard landing fears, the commodities slump, and Fed tightening concerns have all diminished since earlier in the year.
- Uncertainty over the U.S. presidential election is likely to weigh on markets.
- With slowing global GDP growth, rising wages in the U.S. and prospects for the dollar to remain strong, profit growth is expected to be challenged in coming months.



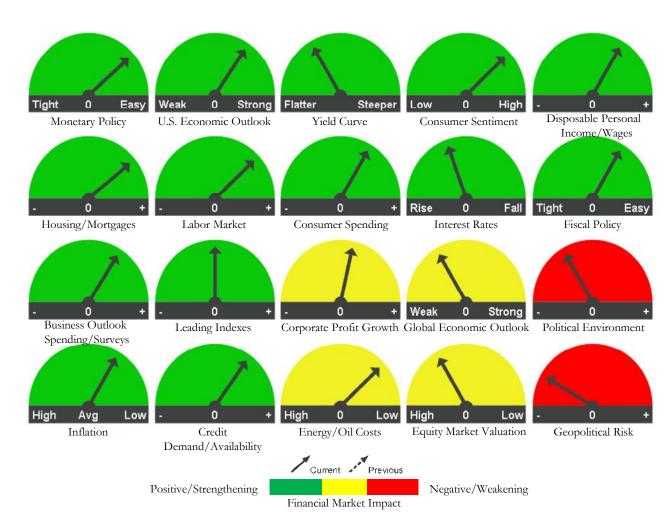


Economic and Financial Indicators – May 2016

Indicators Are Forward-Looking Three to Six Months

HIGHLIGHTS

- Overall, indicators continue to suggest steady improvement ahead in the U.S. economy.
- Better consumer fundamentals should continue to support consumption.
- China hard landing fears, the commodities slump, and Fed tightening concerns have all diminished since earlier in the year.
- Uncertainty over the U.S. presidential election is likely to weigh on markets.
- With slowing global GDP growth, rising wages in the U.S. and prospects for the dollar to remain strong, profit growth is expected to be challenged in coming months.



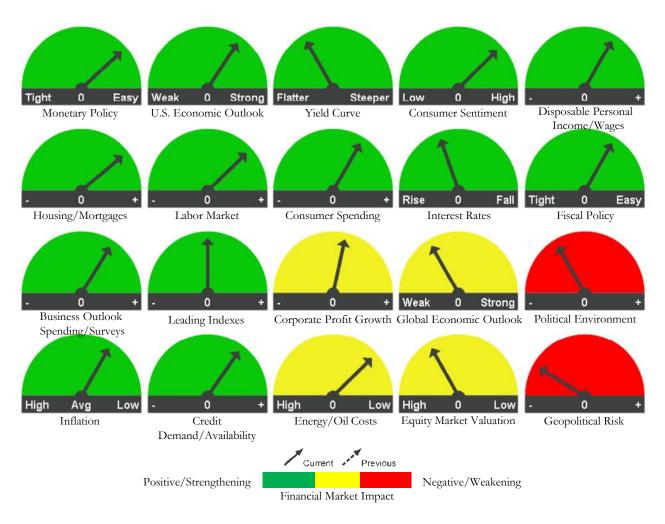


Economic and Financial Indicators – April 2016

Indicators Are Forward-Looking Three to Six Months

HIGHLIGHTS

- Overall, indicators continue to suggest steady improvement ahead in the U.S. economy.
- Better consumer fundamentals should continue to support consumption.
- China hard landing fears, the commodities slump, and Fed tightening concerns have all diminished since earlier in the year.
- Uncertainty over the U.S. presidential election is likely to weigh on markets.
- With slowing global GDP growth, rising wages in the U.S. and prospects for the dollar to remain strong, profit growth is expected to be challenged in coming months.



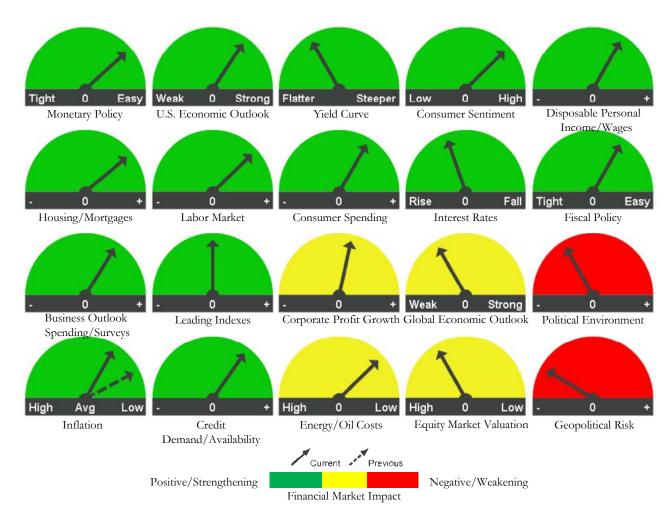


Economic and Financial Indicators – March 2016

Indicators Are Forward-Looking Three to Six Months

HIGHLIGHTS

- Overall, indicators continue to suggest steady improvement ahead in the U.S. economy.
- Better consumer fundamentals should continue to support consumption.
- China hard landing fears, the commodities slump, and Fed tightening are all weighing on sentiment and risk appetites.
- Uncertainty over the U.S. presidential election is likely to weigh on markets.
- With slowing global GDP growth, rising wages in the U.S. and prospects for the dollar to remain strong, profit growth is expected to be challenged in coming months.



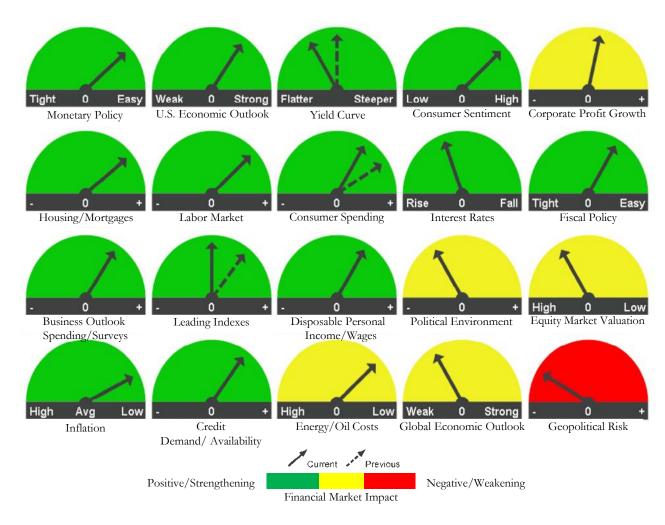


Economic and Financial Indicators – February 2016

Indicators Are Forward-Looking Three to Six Months

HIGHLIGHTS

- Overall, indicators continue to suggest steady improvement ahead in the U.S. economy.
- However, we lowered a number of indicators this month to reflect the generally softer tone of U.S. economic data.
- Better consumer fundamentals should continue to support consumption.
- Benefits of lower oil prices to the broader economy are being offset somewhat by the negative effect of declining investment in the energy sector.
- China hard landing fears, the commodities slump, and Fed tightening are all weighing on sentiment and risk appetites.



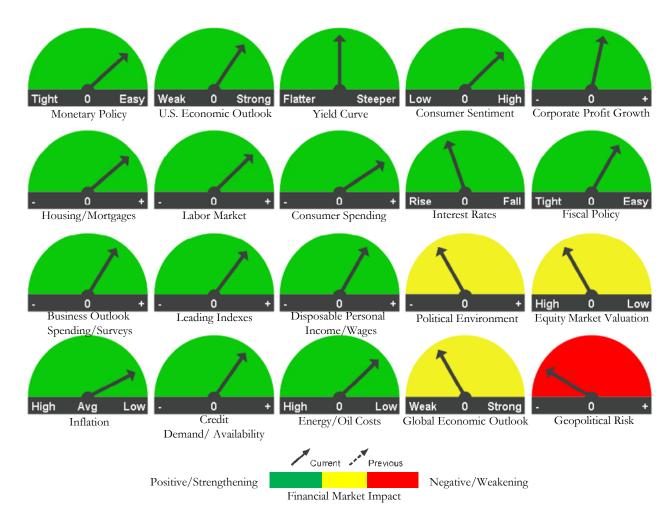


Economic and Financial Indicators – January 2016

Indicators Are Forward-Looking Three to Six Months

HIGHLIGHTS

- Indicators continue to suggest steady improvement ahead in the U.S. economy.
- Better consumer fundamentals should boost consumption.
- Key to success will be the Fed's ability to successfully raise interest rates at a gradual pace without derailing economic growth
- Equities valuations appear full and with further upside limited much will depend on a recovery in earnings growth.
- China hard landing fears, the commodities slump and Fed tightening are all weighing on sentiment and risk appetites...



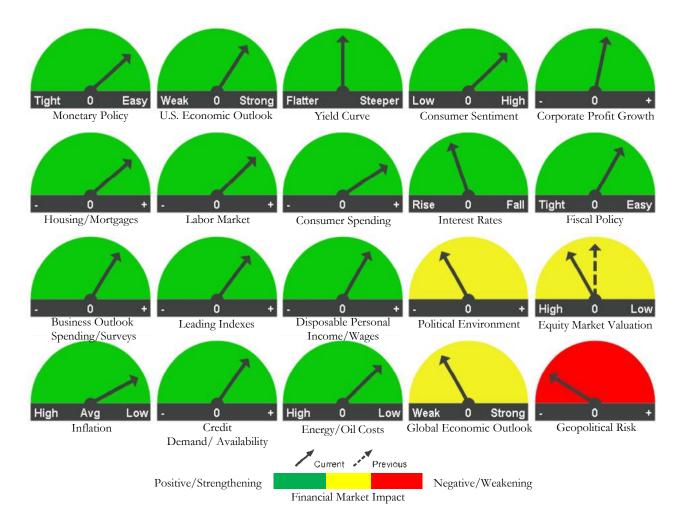


Economic and Financial Indicators – December 2015

Indicators Are Forward-Looking Three to Six Months

HIGHLIGHTS

- Indicators continue to suggest steady improvement ahead in the U.S. economy.
- Better consumer fundamentals should boost consumption.
- The decline in energy prices is giving consumers an added boost.
- Increase in recent terrorist acts and growing conflict in Syria have ability to disrupt financial markets and cause political instability.



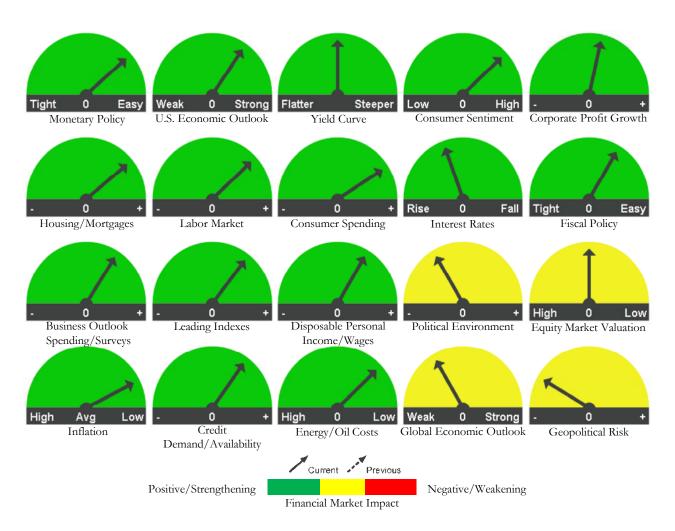


Economic and Financial Indicators – November 2015

Indicators Are Forward-Looking Three to Six Months

HIGHLIGHTS

- Indicators continue to suggest steady improvement ahead in the U.S. economy.
- Better consumer fundamentals should boost consumption.
- Business surveys suggest that the pace of overall global growth has held up fairly well, despite weaker activity in China and other developing economies.
- The decline in energy prices is giving consumers an added boost.



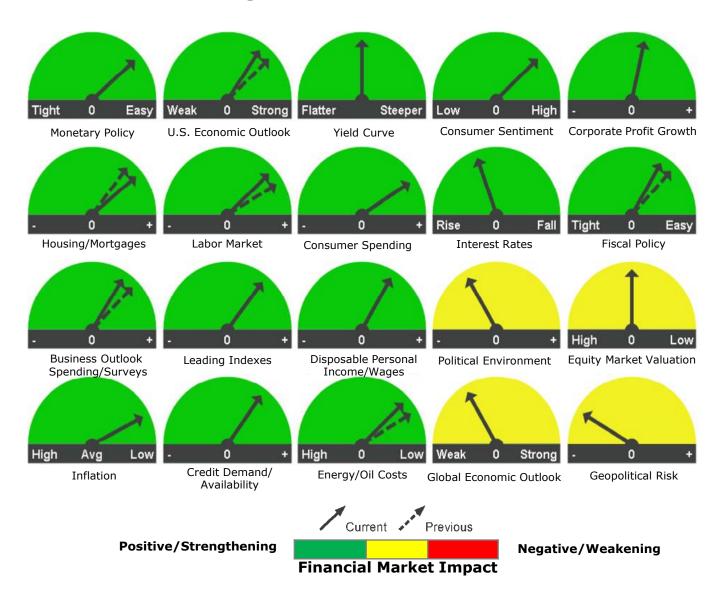
ECONOMIC AND FINANCIAL INDICATORS – OCTOBER 2015

Indicators are Forward-Looking 3 to 6 Months

Economic Outlook

Highlights

- Indicators remain generally positive, signaling modest expansion ahead.
- Job growth has slowed recently, but indicators suggest labor market conditions remain strong.
- The housing sector appears to be gaining traction with the recovery looking more sustainable.
- Looming budget and debt battles in Washington raise concerns.
- The global outlook over the near remains muted. particularly with slowing emerging market growth weighing on demand.
- Exports and manufacturing continue to struggle with the dollar's strength, but larger domestic sectors continued to do well.



City National Rochdale.

Speedometer color indicates the magnitude of the impact on economic financial markets. The arrow signifies the directional change in indicator.

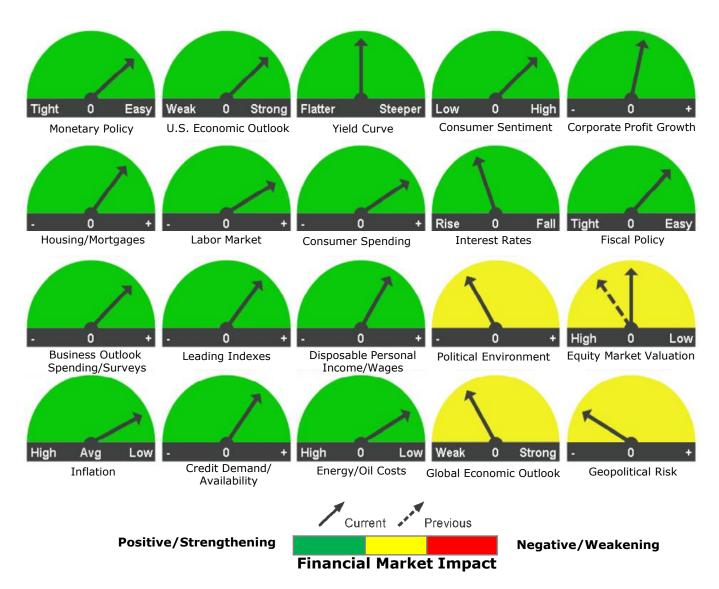
ECONOMIC AND FINANCIAL INDICATORS - SEPTEMBER 2015

Indicators are Forward-Looking 3 to 6 Months

Economic Outlook

Highlights

- Indicators remain generally positive, signaling modest expansion ahead.
- Strong job growth, rising incomes, and lower energy costs have lifted consumer confidence and should support better spending growth.
- The housing sector appears to be gaining traction with the recovery looking more sustainable.
- The outlook for the global economy over the near remains muted, particularly with slowing emerging market growth weighing on demand.
- We believe the recent decline in stock prices has brought valuation levels into a more attractive range.
- After a weak first half, we expect corporate earnings to show improving year-onyear gains beginning in Q3 as domestic economic activity continues to improve.



Speedometer color indicates the magnitude of the impact on economic financial markets. The arrow signifies the directional change in indicator.

City National Rochdale.

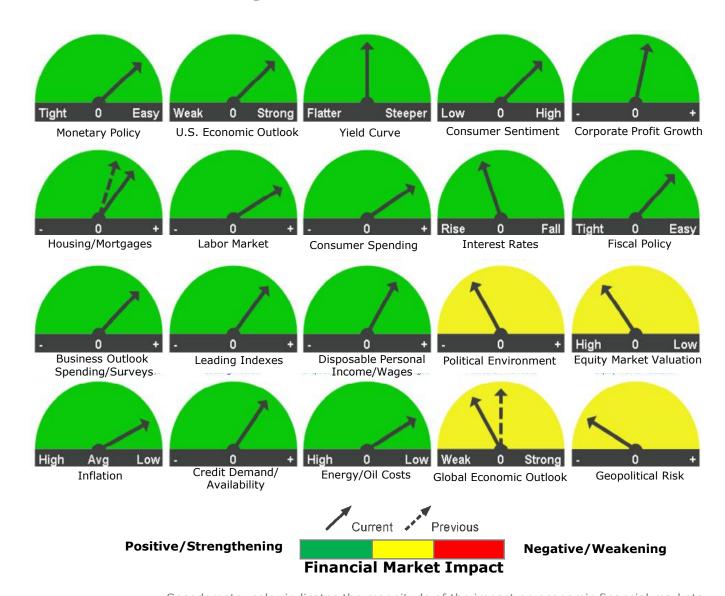
ECONOMIC AND FINANCIAL INDICATORS – AUGUST 2015

Indicators are Forward-Looking 3 to 6 Months

Economic Outlook

Highlights

- Indicators remain generally positive, signaling modest expansion ahead.
- Strong job growth, rising incomes, and lower energy costs have lifted consumer confidence and should support better spending growth.
- The housing sector appears to be gaining traction with the recovery looking more sustainable.
- The outlook for the global economy over the near remains muted, particularly with slowing emerging market growth weighing on demand.
- Geopolitical risks have faded somewhat with resolution at least for the near term to the Greek crisis.
- After a weak first half, we expect corporate earnings to show improving year-onyear gains beginning in Q3 as we expect economic activity to continue to improve.



Speedometer color indicates the magnitude of the impact on economic financial markets. City National Rochdale. The arrow signifies the directional change in indicator.

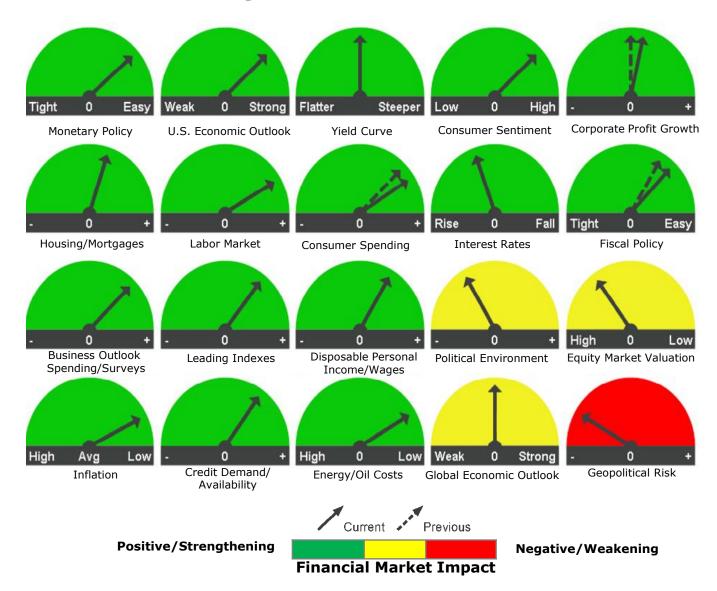
ECONOMIC AND FINANCIAL INDICATORS – JULY 2015

Indicators are Forward-Looking 3 to 6 Months

Economic Outlook

Highlights

- Indicators remain generally positive, signaling modest expansion ahead.
- Strong job growth, rising incomes, and lower energy costs are raising consumer confidence and should support better spending growth.
- We expect energy prices to remain low, boosting growth to net energy importers such as the U.S. and Europe.
- The global outlook has brightened somewhat, particularly with Eurozone growth showing evidence of slow improvement.
- Government spending has turned the corner and should no longer be a drag on arowth.
- After a weak first half, we expect corporate earnings to show improving yearon-year gains beginning in *Q3.*



City National Rochdale

Speedometer color indicates the magnitude of the impact on economic financial markets. The arrow signifies the directional change in indicator.

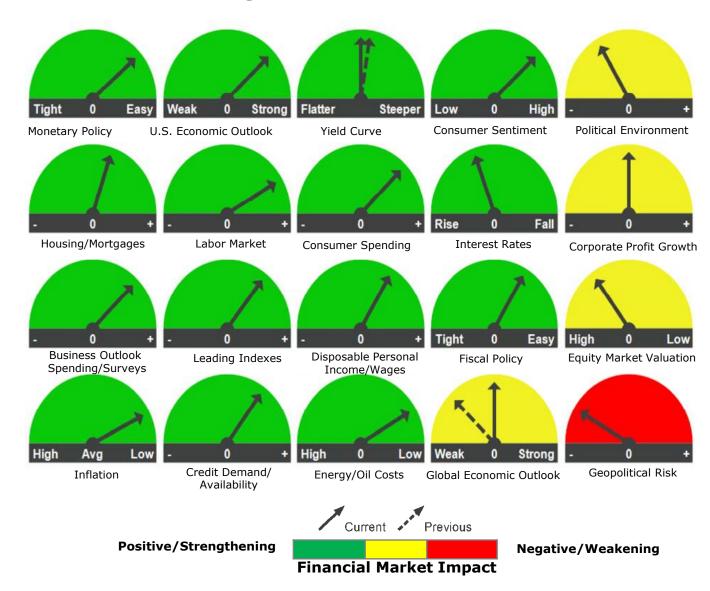
ECONOMIC AND FINANCIAL INDICATORS – JUNE 2015

Indicators are Forward-Looking 3 to 6 Months

Economic Outlook

Highlights

- Indicators remain generally positive, signaling modest expansion ahead.
- Strong job growth, rising incomes, and lower energy costs are raising consumer confidence and should support better spending growth.
- We expect energy prices to remain low, boosting growth to net energy importers such as the U.S. and Europe.
- The global outlook has brightened somewhat, particular with Eurozone growth showing evidence of strengthening.
- An improved sense of cooperation in Washington led us to increase our Political Environment score.
- Recent stock gains along with declines in earnings forecasts have driven valuation levels to their highest in more than a decade.



Speedometer color indicates the magnitude of the impact on economic financial markets. The arrow signifies the directional change in indicator.

City National Rochdale

ECONOMIC AND FINANCIAL INDICATORS -MAY 2015

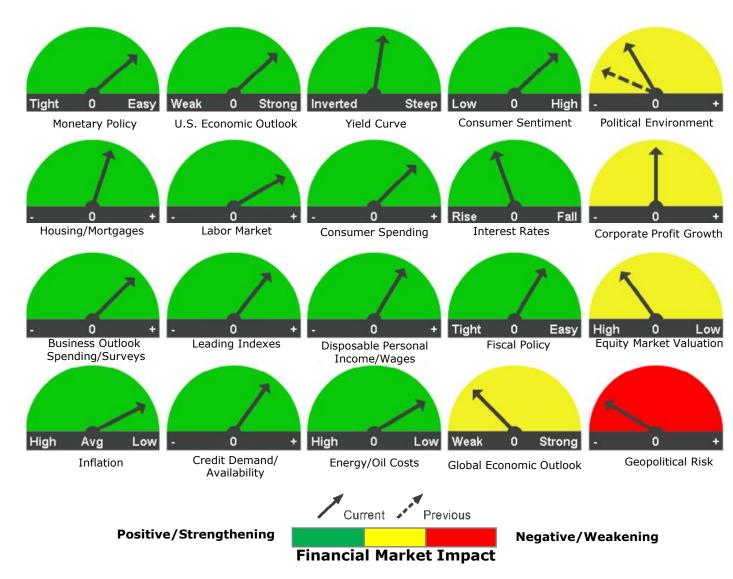
1-1-1-1-1

Indicators are Forward-Looking 3 to 6 Months

Economic Outlook

Highlights

- Indicators remain generally positive, signaling modest expansion ahead.
- Strong job growth, rising incomes and lower energy costs are raising consumer confidence and should support better spending growth.
- We expect energy prices to remain low, boosting growth to net energy importers such as the U.S. and Europe.
- An improved sense of cooperation in Washington led us to increase our Political Environment score.
- Recent stock gains along with declines in earnings forecasts have driven valuation levels to their highest in more than a decade.



City National Rochdale

Speedometer color indicates the magnitude of the impact on economic financial markets.

The arrow signifies the directional change in indicator.

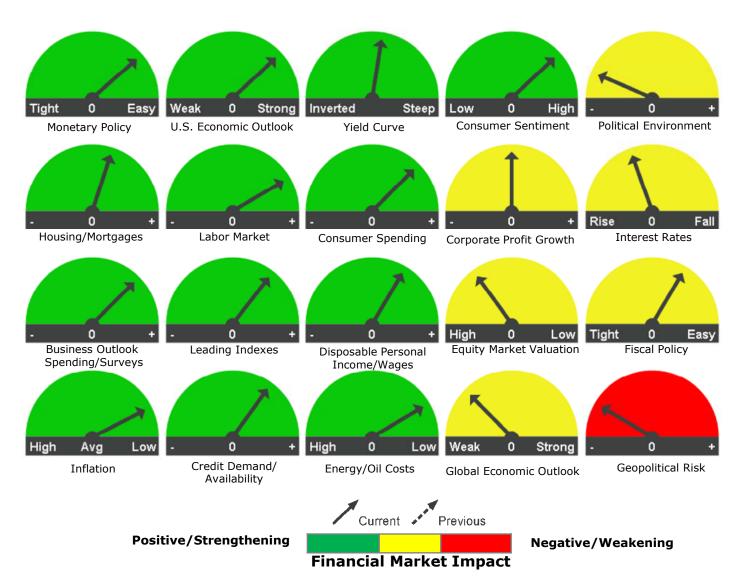
ECONOMIC AND FINANCIAL INDICATORS –APRIL 2015

Indicators are Forward-Looking 3 to 6 Months

Economic Outlook

Highlights

- Indicators remain generally positive, signaling modest expansion ahead.
- Strong job growth, rising incomes and lower energy costs are raising consumer confidence and should support better spending growth.
- We expect energy prices to remain low, boosting growth to net energy importers such as the U.S. and Europe.
- Heightened geopolitical risks raises concerns.
- Recent stock gains along with declines in earnings forecasts have driven valuation levels to their highest in more than a decade.



City National Rochdale

Speedometer color indicates the magnitude of the impact on economic financial markets. The arrow signifies the directional change in indicator.

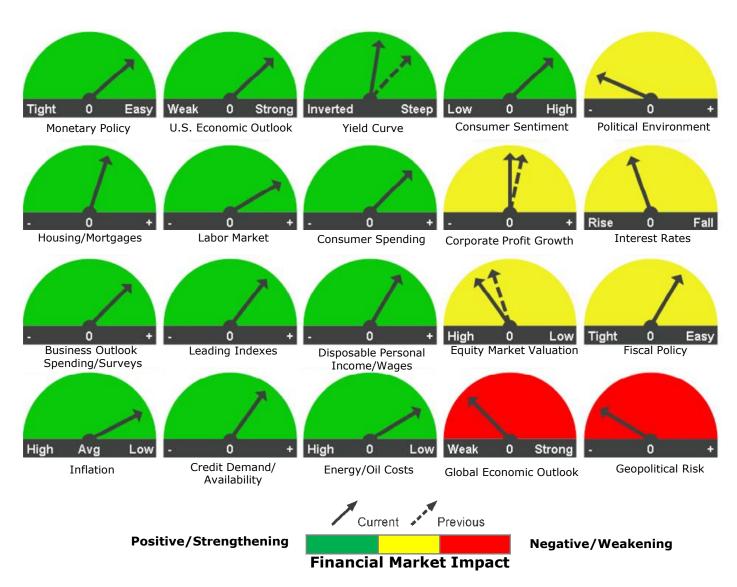
ECONOMIC AND FINANCIAL INDICATORS – MARCH 2015

Indicators are Forward-Looking 3 to 6 Months

Economic Outlook

Highlights

- Indicators remain generally positive, signaling modest expansion ahead.
- Pick-up in hiring, rising incomes and lower energy costs are raising consumer confidence and should support better spending growth.
- Struggling Eurozone is weighing on global economy and U.S. exports.
- Heightened geopolitical risks raises concerns.
- Recent stock gains along with declines in earnings forecasts have driven valuation levels to their highest in more than a decade.



City National Rochdale

Speedometer color indicates the magnitude of the impact on economic financial markets. The arrow signifies the directional change in indicator.

ECONOMIC AND FINANCIAL INDICATORS - FEBRUARY 2015

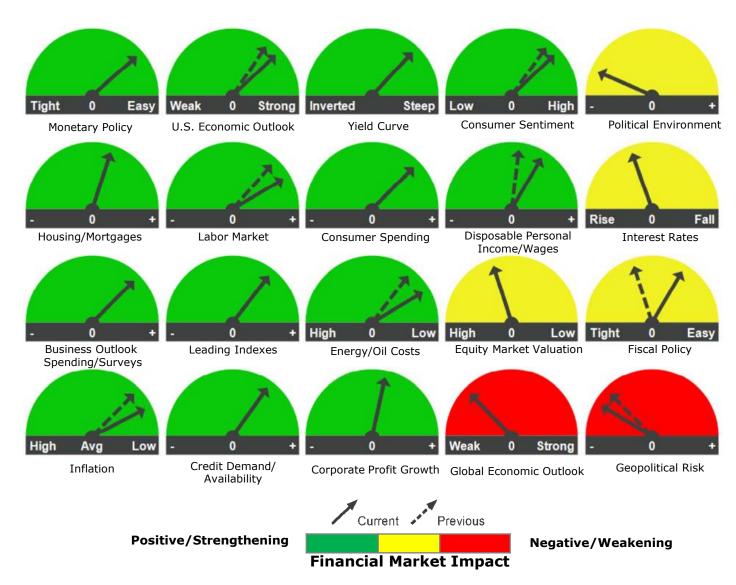
1-1-1-1-1-

Indicators are Forward-Looking 3 to 6 Months

Economic Outlook

Highlights

- Indicators remain generally positive, signaling modest expansion ahead.
- Pickup in hiring, rising incomes and lower energy costs is raising consumer confidence and should support better spending growth.
- Weak global demand, and increased energy supply, is putting downward pressure on energy prices.
- After years of contracting, government spending has turned the corner.
- Struggling Eurozone is weighing on global economy and US exports.
- Heightened geopolitical risks raises concerns.



City National Rochdale.

Speedometer color indicates the magnitude of the impact on economic financial markets.

The arrow signifies the directional change in indicator.

may lose value

ECONOMIC AND FINANCIAL INDICATORS – JANUARY 2015

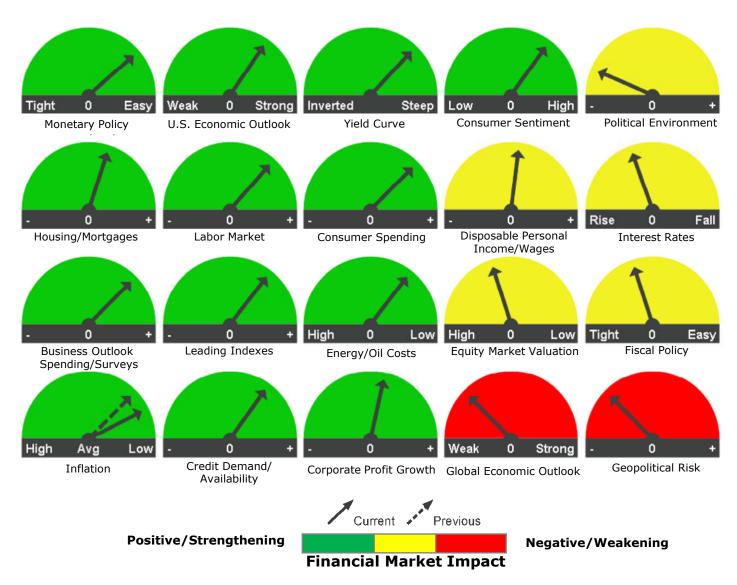
1-1-1-1-1-

Indicators are Forward-Looking 3 to 6 Months

Economic Outlook

Highlights

- Indicators remain generally positive, signaling modest expansion ahead.
- Pick-up in hiring and lower energy costs should support better consumer spending.
- Weakening global demand, along with increased energy supply, is putting downward pressure on energy prices.
- Improving credit demand and availability signal a strengthening in domestic activity.
- Struggling Eurozone is weighing on global economy.
- Heightened geopolitical tension and renewed political polarization raises concerns.



City National Rochdale.

Speedometer color indicates the magnitude of the impact on economic financial markets.

The arrow signifies the directional change in indicator.

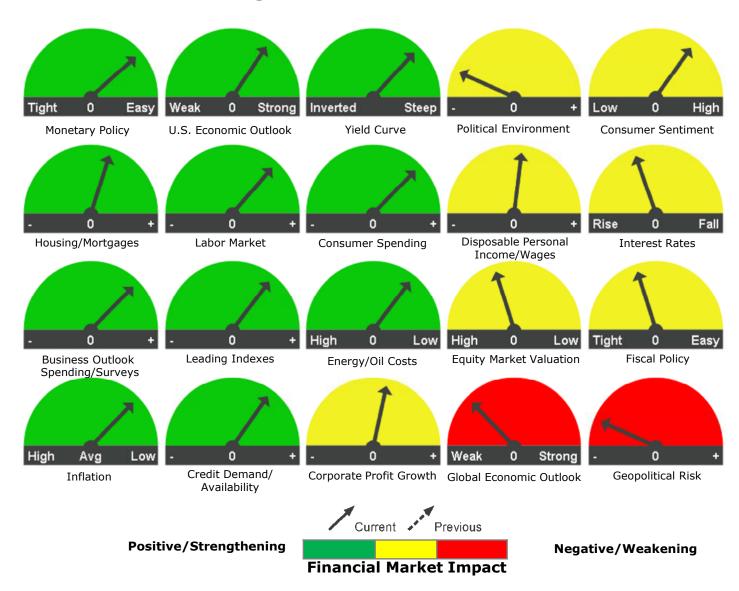
ECONOMIC AND FINANCIAL INDICATORS –DECEMBER 2014

Economic Outlook

Indicators are Forward-Looking 3 to 6 Months

Highlights

- Indicators remain generally positive, signaling modest expansion ahead.
- Pick-up in hiring and lower energy costs should support better consumer spending.
- Weakening global demand, along with increased domestic energy supply, is putting downward pressure on energy prices.
- Improving credit demand and availability signal a strengthening in domestic activity.
- Struggling Eurozone is weighing on global economy.
- Heightened geopolitical tension and renewed political polarization raises concerns.



City National Rochdale.

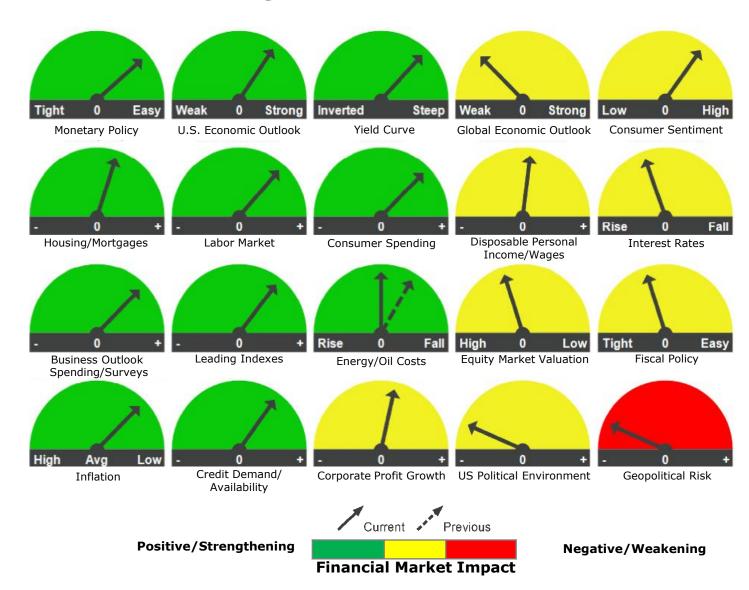
ECONOMIC AND FINANCIAL INDICATORS -NOVEMBER 2014

Economic Outlook

Indicators are Forward-Looking 3 to 6 Months

Highlights

- Indicators remain generally positive, signaling modest expansion ahead.
- Pick-up in hiring should support better consumer spending.
- Despite signs of bottoming, weak global demand, along with increased domestic supply, expected to keep energy prices low.
- Weakening global demand, along with increased domestic energy supply, is reducing pressure on energy prices.
- Improving credit demand and availability signal a strengthening in domestic activity.
- Struggling Eurozone is weighing on global economy.
- Heightened geopolitical tension and renewed political polarization raises concerns.



City National Rochdale

ECONOMIC AND FINANCIAL INDICATORS - OCTOBER 2014

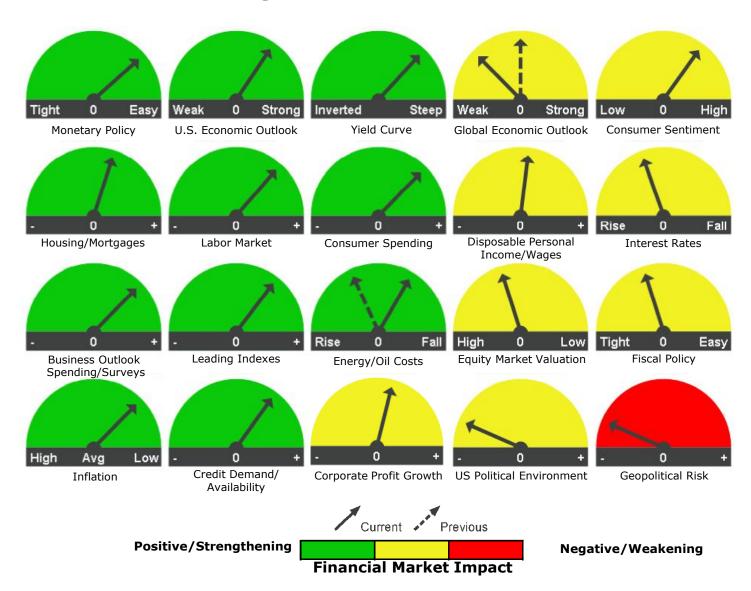
1-1-1-1-1

Indicators are Forward-Looking 3 to 6 Months

Economic Outlook

Highlights

- Indicators remain generally positive signaling modest expansion ahead.
- Pickup in hiring should support better consumer spending.
- Weakening global demand, along with increased domestic energy supply, are reducing pressure on energy prices.
- Improving credit demand and availability signal strengthening in domestic activity.
- Struggling Eurozone weighing on global economy.
- Heightened geopolitical tension and renewed political polarization raises concerns.



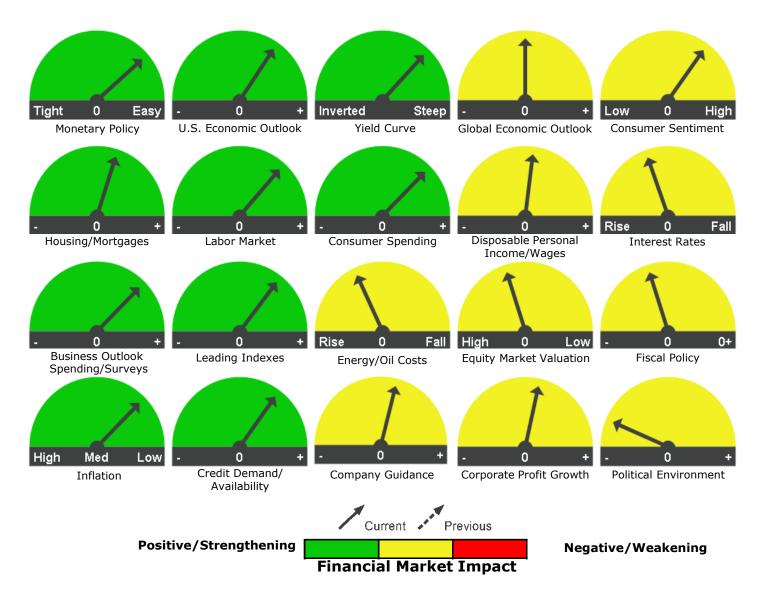
City National Rochdale.

ECONOMIC AND FINANCIAL INDICATORS - SEPTEMBER 2014

Indicators are Forward-Looking 3 to 6 Months

Highlights

- Indicators remain generally positive signaling modest expansion ahead.
- Pickup in hiring should support better consumer spending.
- Price pressures are building somewhat but inflation outlook remains relatively subdued, keeping the Fed accommodative.
- Improving credit demand and availability signal strengthening in domestic activity.
- Corporate guidance improving on better economic and sales outlook.
- Heightened geopolitical tension and renewed political polarization raises concerns.



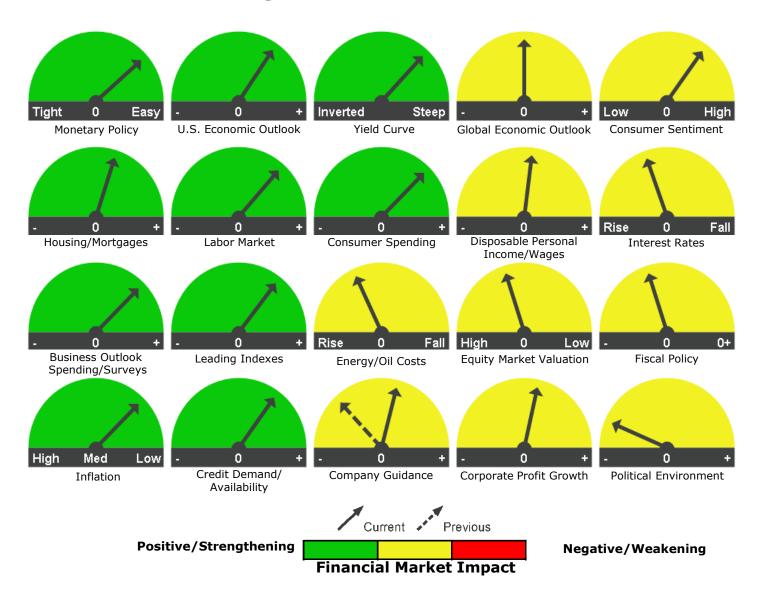
City National Rochdale

ECONOMIC AND FINANCIAL INDICATORS – AUGUST 2014

Indicators are Forward-Looking 3 to 6 Months

Highlights

- Indicators remain generally positive signaling modest expansion ahead.
- Pickup in hiring to support better consumer spending.
- Price pressures are building somewhat but inflation outlook remains relatively subdued, keeping the Fed accommodative.
- Improving credit demand and availability signal strengthening in domestic activity.
- Corporate guidance improving on better economic and sales outlook.
- Heightened geopolitical tension and renewed political polarization raises concerns.



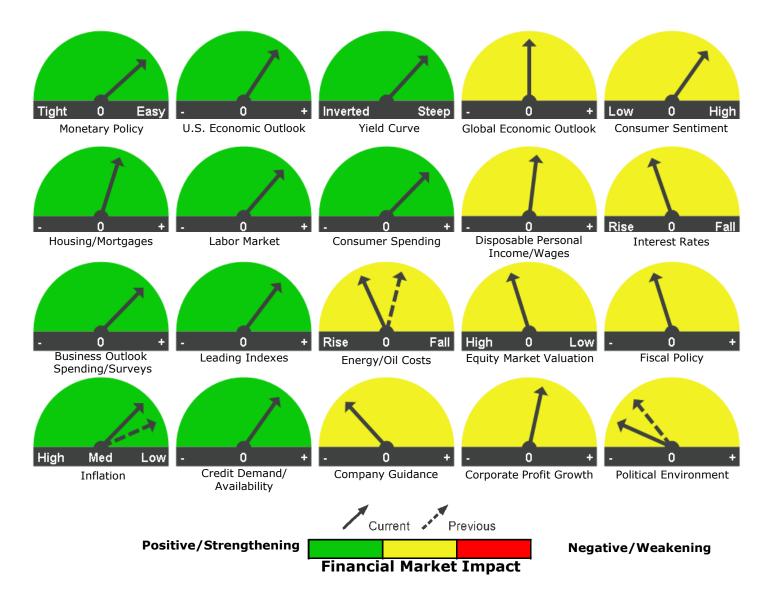
City National Rochdale

ECONOMIC AND FINANCIAL INDICATORS – JULY 2014

Indicators are Forward-Looking 3 to 6 Months

Highlights

- Indicators remain generally positive signaling modest expansion ahead.
- Steady improvement in consumer sentiment continues, suggests more robust household spending ahead.
- Evidence continues to mount that price pressures are building, but inflation outlook remains relatively subdued, keeping Fed accommodative.
- Mideast tensions raise risk of potential energy shock, but longer-term supply/demand balance remains favorable.
- Expectations of renewed political polarization with upcoming elections raise concerns.



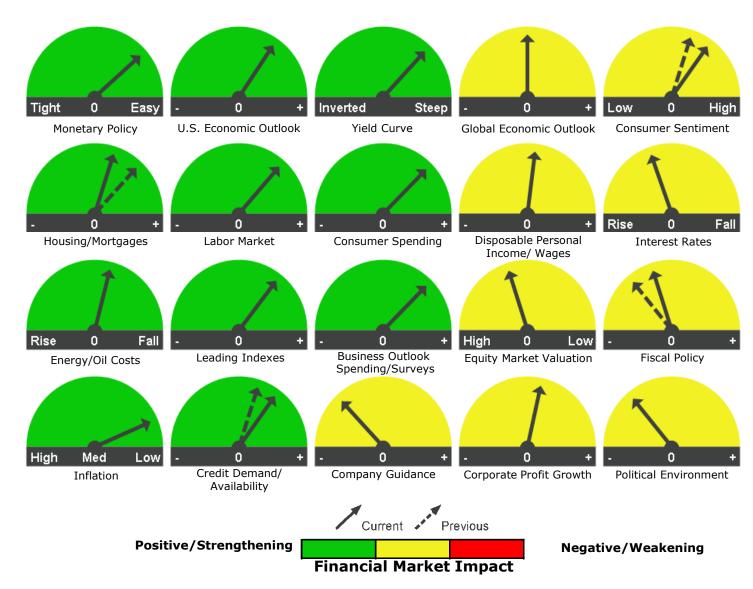


ECONOMIC AND FINANCIAL INDICATORS – JUNE 2014

Indicators are Forward-Looking 3 to 6 Months

Highlights

- Indicators remain generally positive signaling modest expansion ahead.
- While still a tailwind for growth, recent data points to a moderation in the housing recovery in the months ahead.
- Steady improvement in consumer sentiment continues, suggests more robust household spending ahead.
- Consumer and business loan demand is growing and banks are responding by easing lending standards further.
- Fiscal drag is on track to decline significantly in 2014 (0.5% vs. 1.9% in 2013).



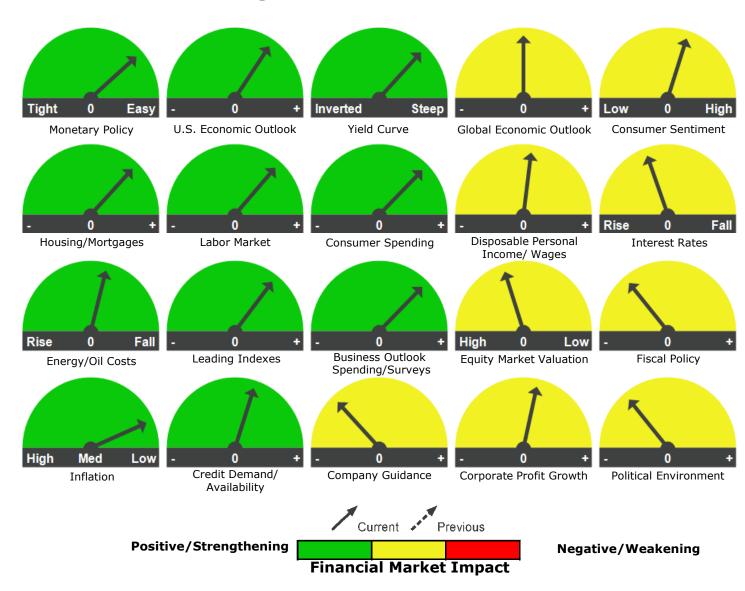


ECONOMIC AND FINANCIAL INDICATORS - MAY 2014

Indicators are Forward-Looking 3 to 6 Months

Highlights

- Indicators remain generally positive signaling modest expansion ahead.
- Better income growth, job gains, and record high net wealth expected to boost consumer spending.
- Business investment set to improve on reduced uncertainty in anticipation of demand pickup.
- Tapering should continue at a measured pace, but we expect the Fed to remain highly accommodative.
- Q1 earnings outlook is negative, but expected to pick up during rest of 2014.



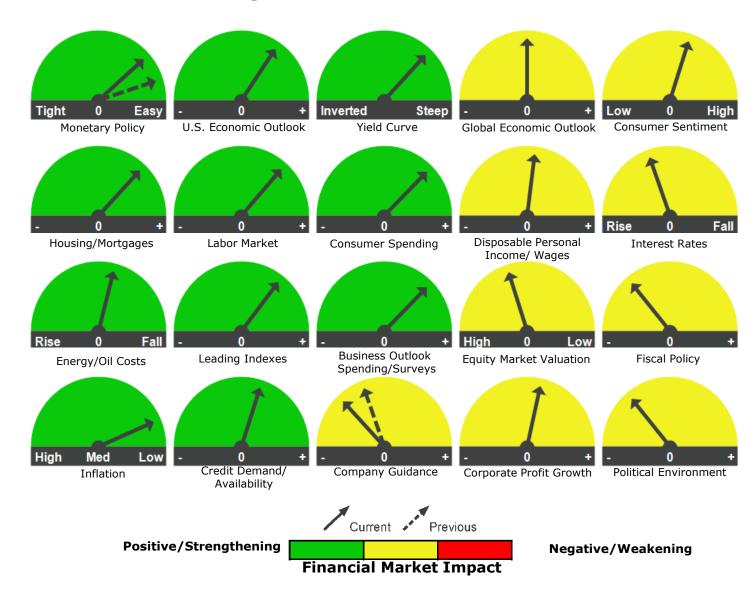
City National Rochdale

ECONOMIC AND FINANCIAL INDICATORS - APRIL 2014

Indicators are Forward-Looking 3 to 6 Months

Highlights

- Indicators remain generally positive signaling modest expansion ahead.
- Better income growth, job gains, and record high net wealth expected to boost consumer spending.
- Business investment set to improve on reduced uncertainty in anticipation of demand pickup.
- The unwinding of QE has begun, but we expect the Fed to remain highly accommodative.
- Q1 earnings outlook is negative, but expected to pick up during rest of 2014.



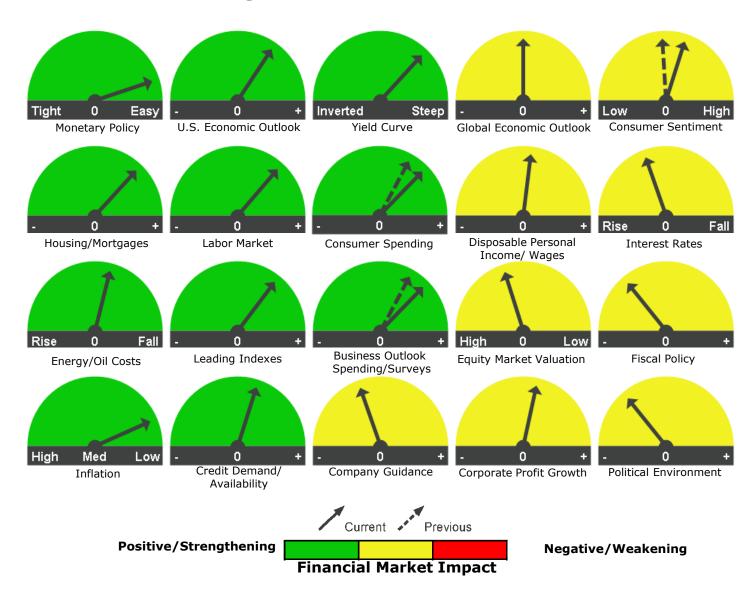
City National Rochdale

ECONOMIC AND FINANCIAL INDICATORS - MARCH 2014

Indicators are Forward-Looking 3 to 6 Months

Highlights

- Indicators remain generally positive signaling modest expansion ahead.
- Better income growth, job gains, and record high net wealth to boost consumer spending.
- Business investment set to improve on reduced uncertainty and need to expand capacity in anticipation of demand pickup.
- Fiscal drag expected to be far less over the coming year.
- Global outlook weighed down by emerging market turmoil.



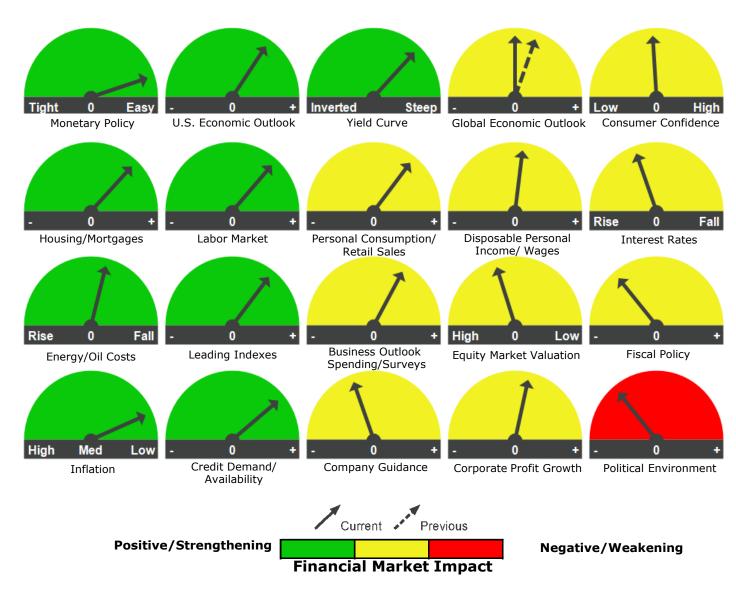
City National Rochdale

ECONOMIC AND FINANCIAL INDICATORS - FEBRUARY 2014

Indicators are Forward-Looking 3 to 6 Months

Highlights

- Indicators remain generally positive signaling modest expansion ahead.
- Steepening yield curve indicative of confidence in the economy and improving outlook.
- Fiscal drag is expected to be far less over the coming year.
- Global outlook weighed down by emerging market turmoil.
- Recent efforts toward compromise have likely reduced threat of major political disruption.



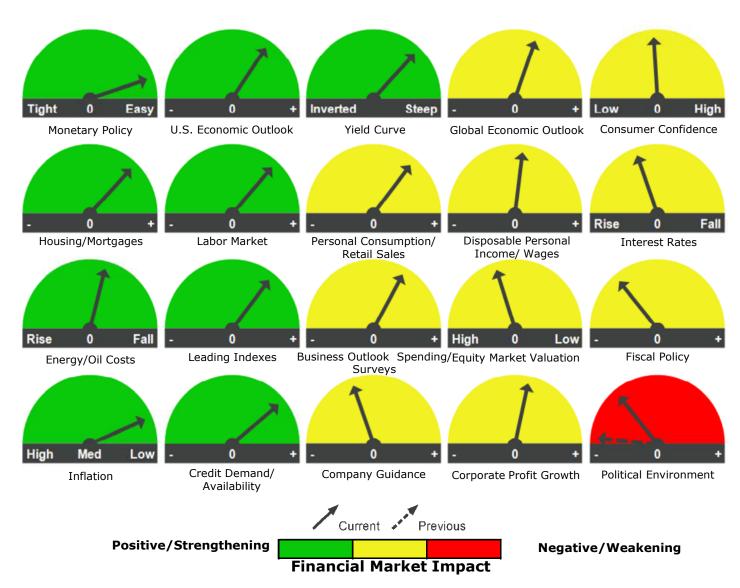
City National Rochdale

ECONOMIC AND FINANCIAL INDICATORS – JANUARY 2014

Indicators are Forward-Looking 3 to 6 Months

Highlights

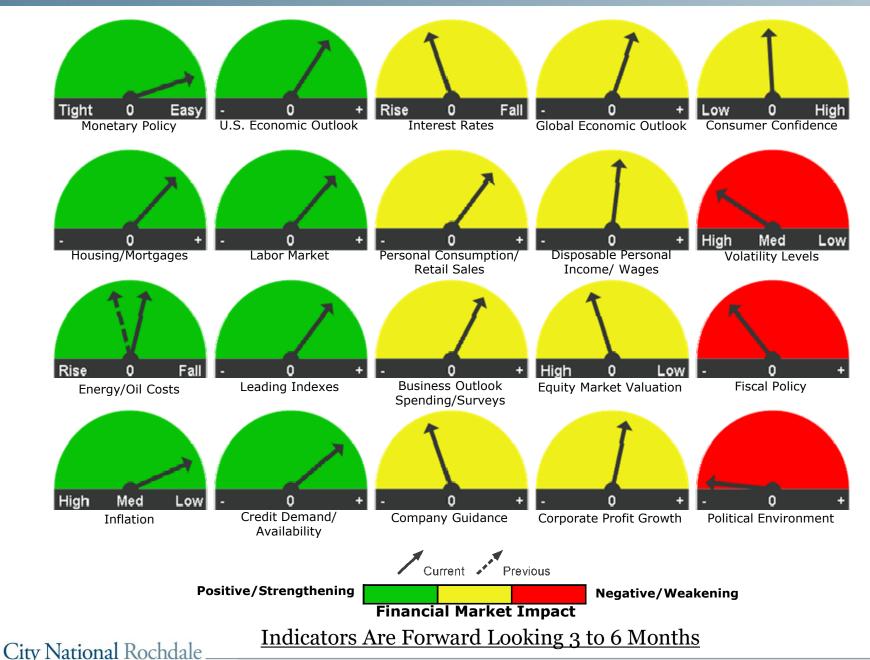
- Indicators remain generally positive signaling modest expansion ahead.
- Steepening yield curve is indicative of confidence in the economy and improving outlook.
- Drag from fiscal policy is expected to be far less over the coming year especially in light of the recent budget deal.
- Recent efforts toward bipartisanship have reduced threat of major political disruption.



City National Rochdale

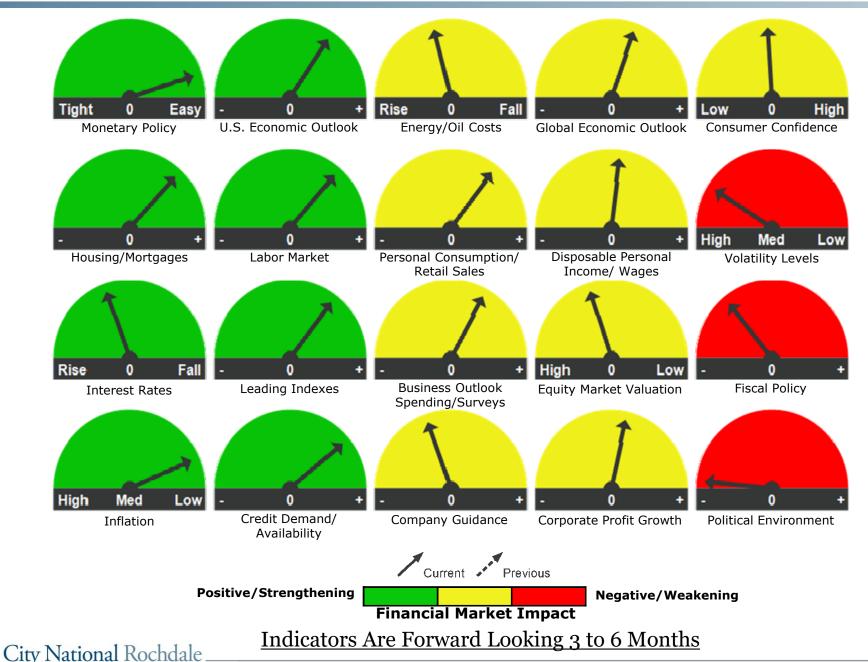
1-1-1-1-1-

ECONOMIC AND FINANCIAL INDICATORS - DECEMBER 2013

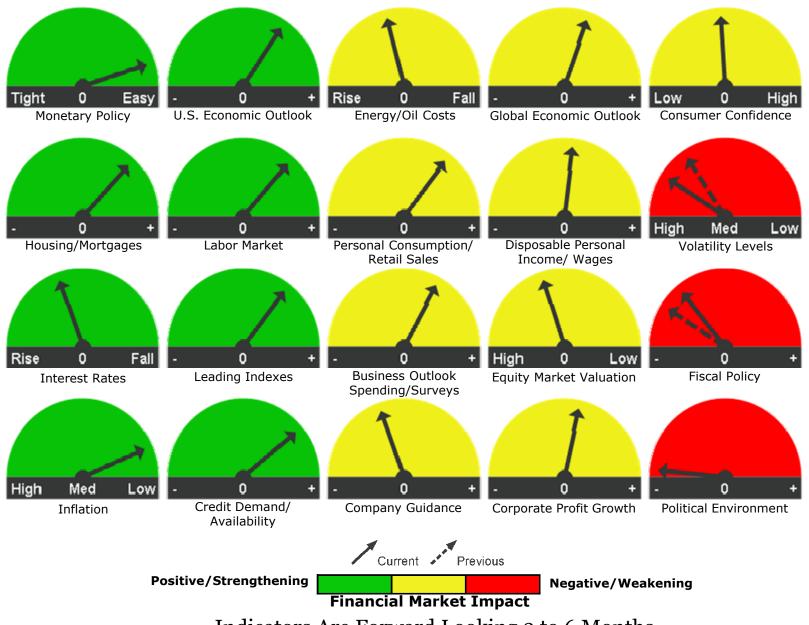


1-1-1-1-1

ECONOMIC AND FINANCIAL INDICATORS - NOVEMBER 2013



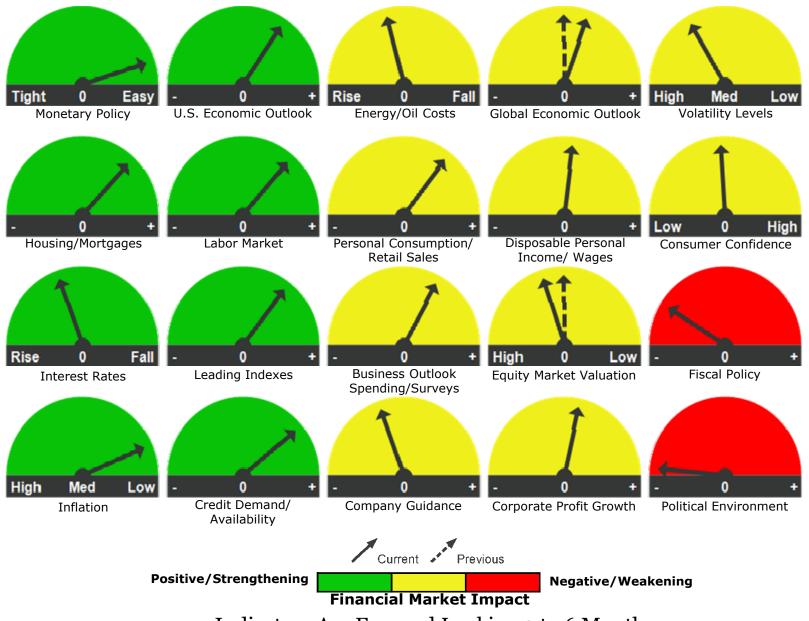
ECONOMIC AND FINANCIAL INDICATORS - OCTOBER 2013



<u>Indicators Are Forward Looking 3 to 6 Months</u>

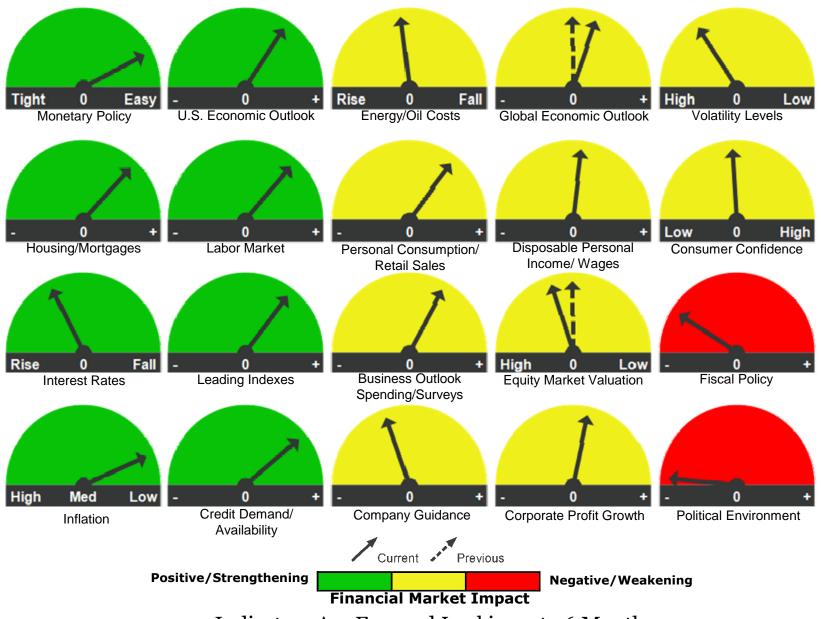
INVESTMENT MANAGEMENT

ECONOMIC AND FINANCIAL INDICATORS - SEPTEMBER 2013



<u>Indicators Are Forward Looking 3 to 6 Months</u>

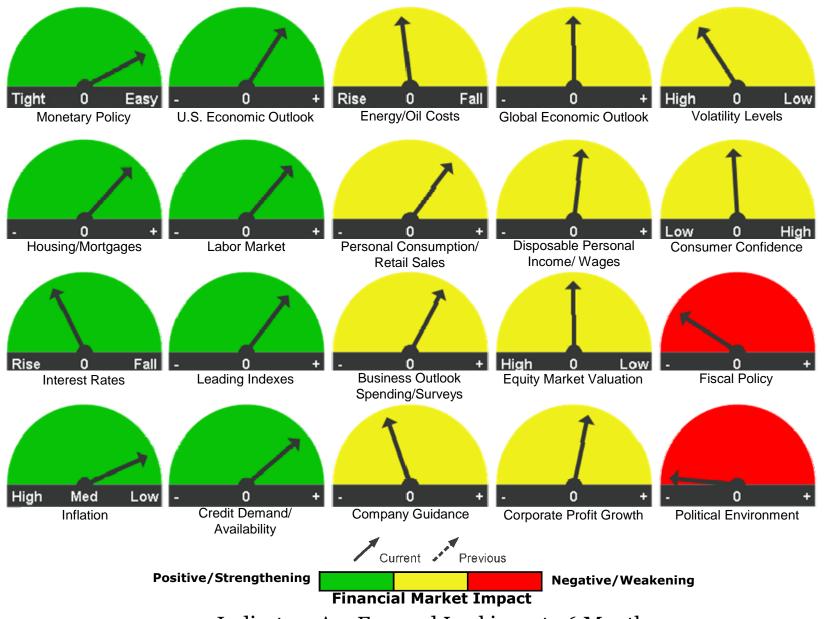
ECONOMIC AND FINANCIAL INDICATORS – AUGUST 2013



<u>Indicators Are Forward Looking 3 to 6 Months</u>

INVESTMENT MANAGEMENT

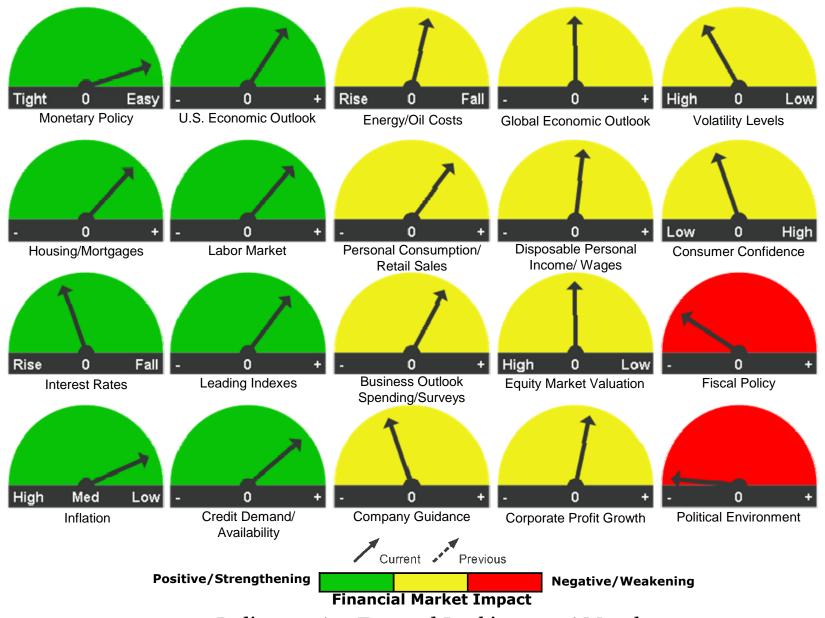
ECONOMIC AND FINANCIAL INDICATORS – JULY 2013



<u>Indicators Are Forward Looking 3 to 6 Months</u>

INVESTMENT MANAGEMENT

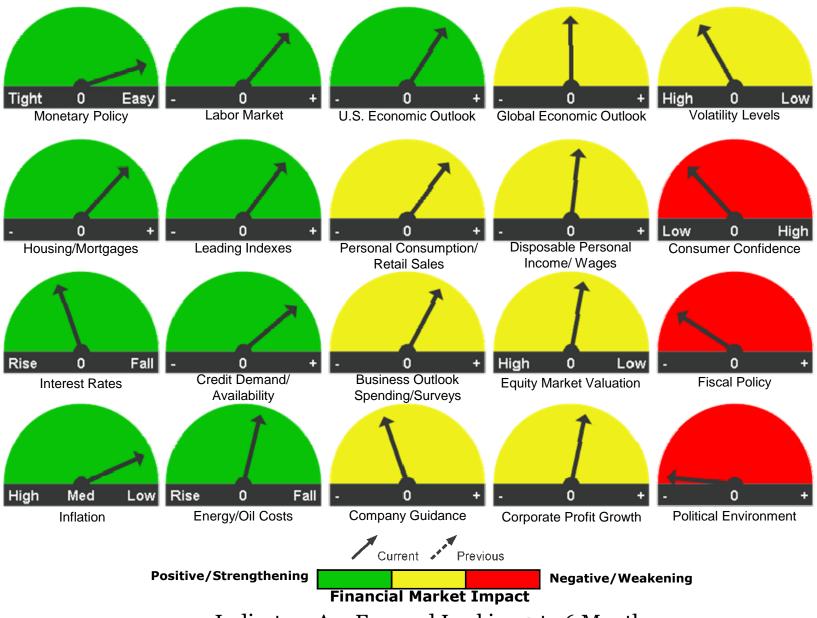
ECONOMIC AND FINANCIAL INDICATORS – JUNE 2013



<u>Indicators Are Forward Looking 3 to 6 Months</u>

INVESTMENT MANAGEMENT

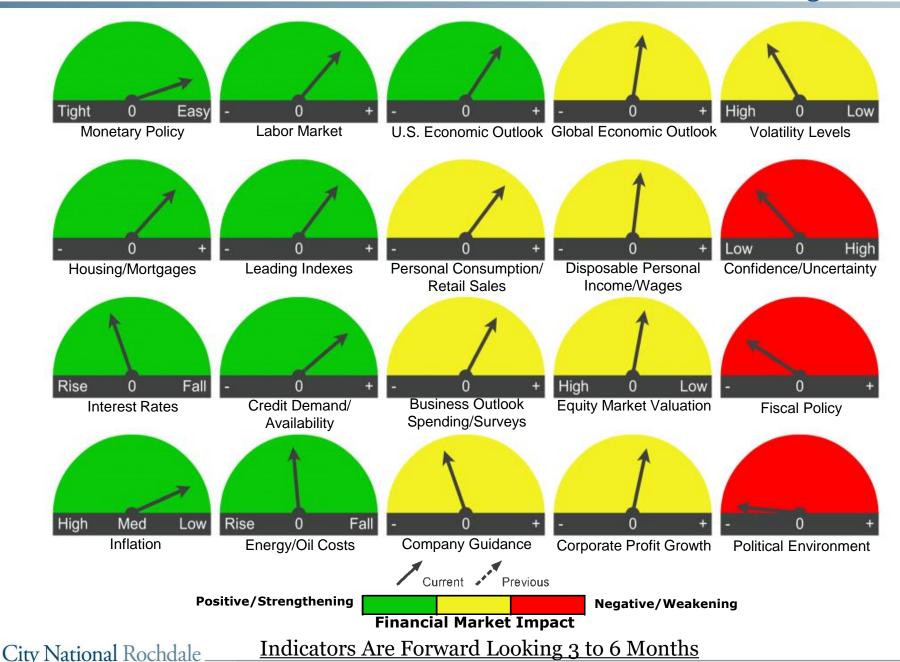
ECONOMIC AND FINANCIAL INDICATORS - MAY 2013



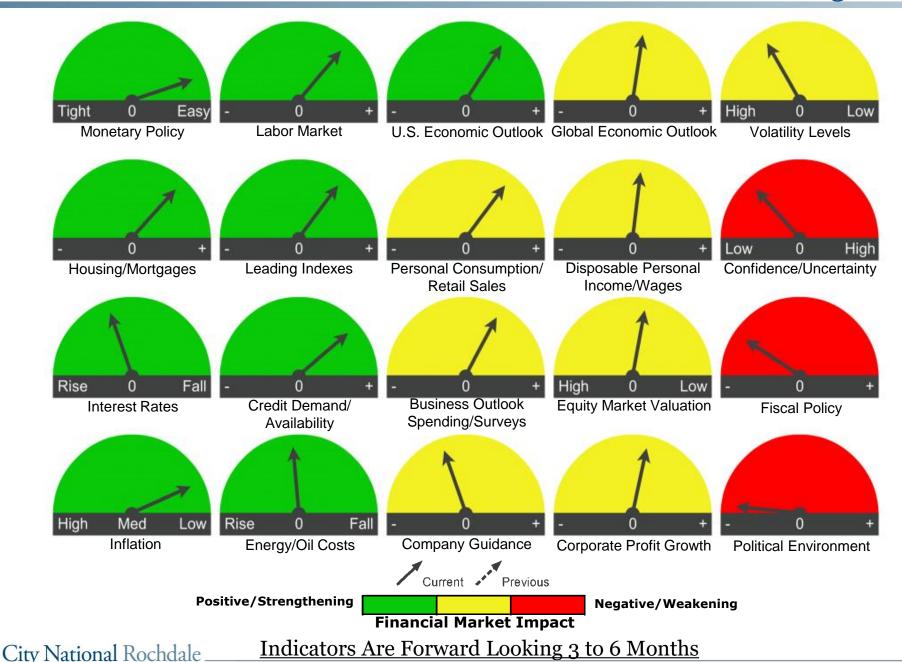
<u>Indicators Are Forward Looking 3 to 6 Months</u>

INVESTMENT MANAGEMENT

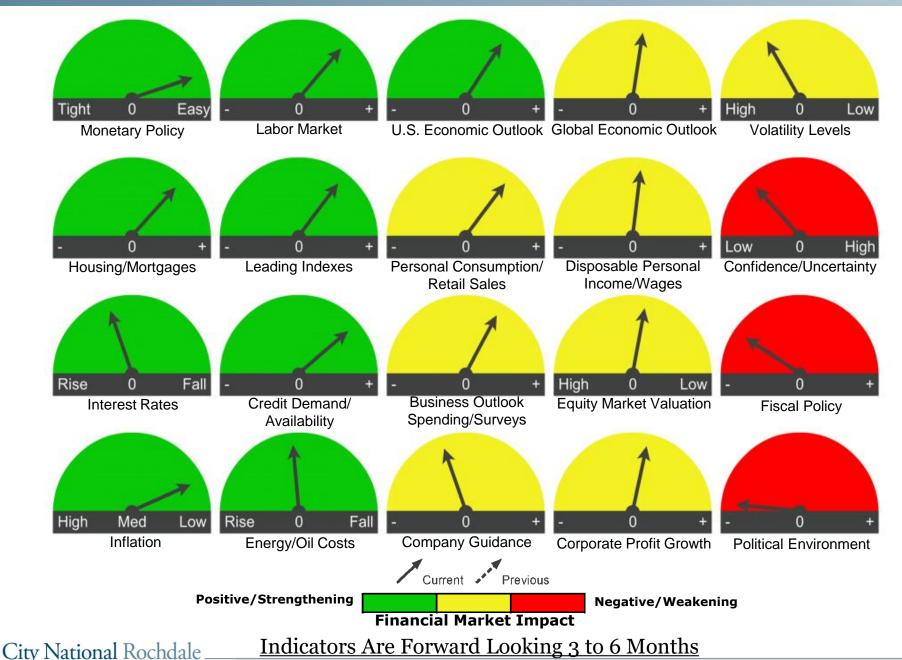
ECONOMIC AND FINANCIAL INDICATORS – APRIL 2013



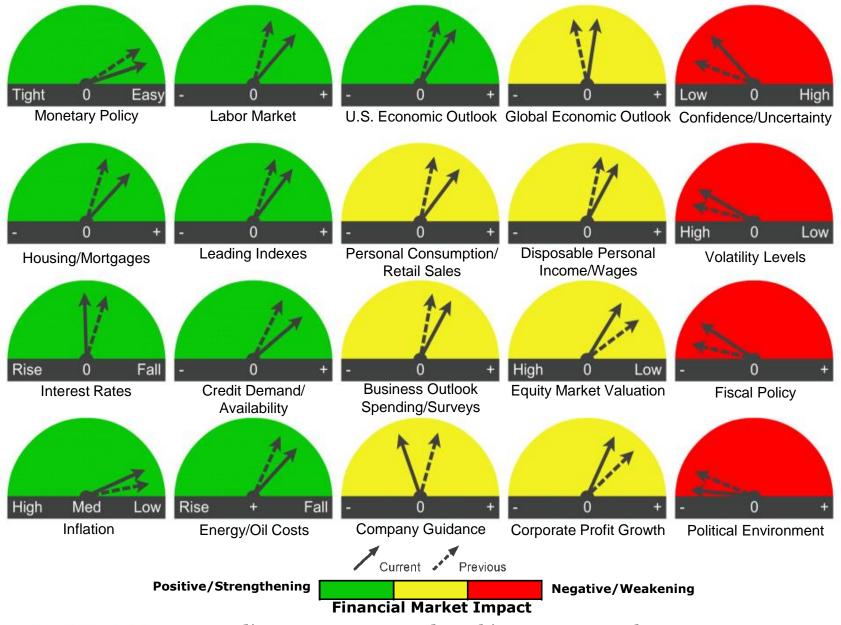
ECONOMIC AND FINANCIAL INDICATORS - MARCH 2013



ECONOMIC AND FINANCIAL INDICATORS - FEBRUARY 2013



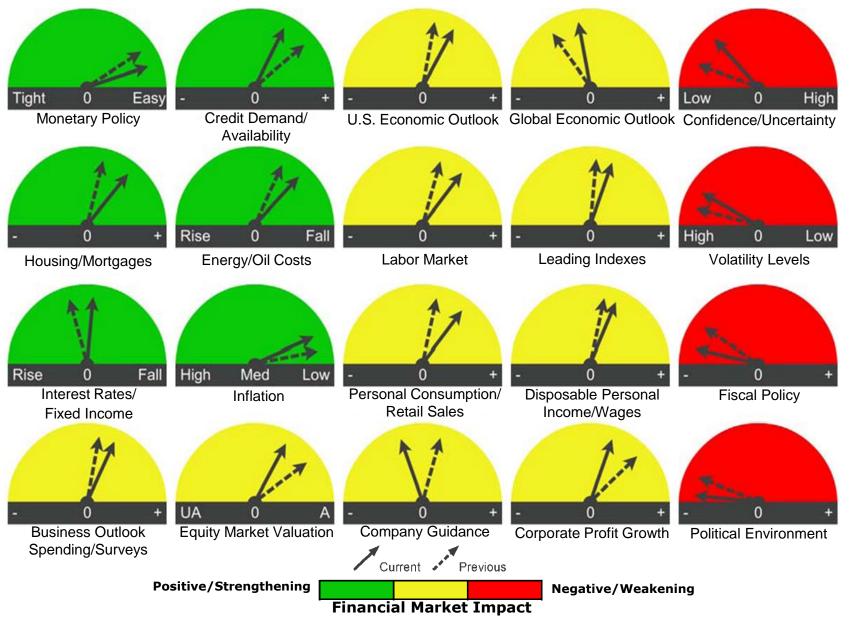
ECONOMIC AND FINANCIAL INDICATORS – JANUARY 2013



<u>Indicators Are Forward Looking 3 to 6 Months</u>

INVESTMENT MANAGEMENT

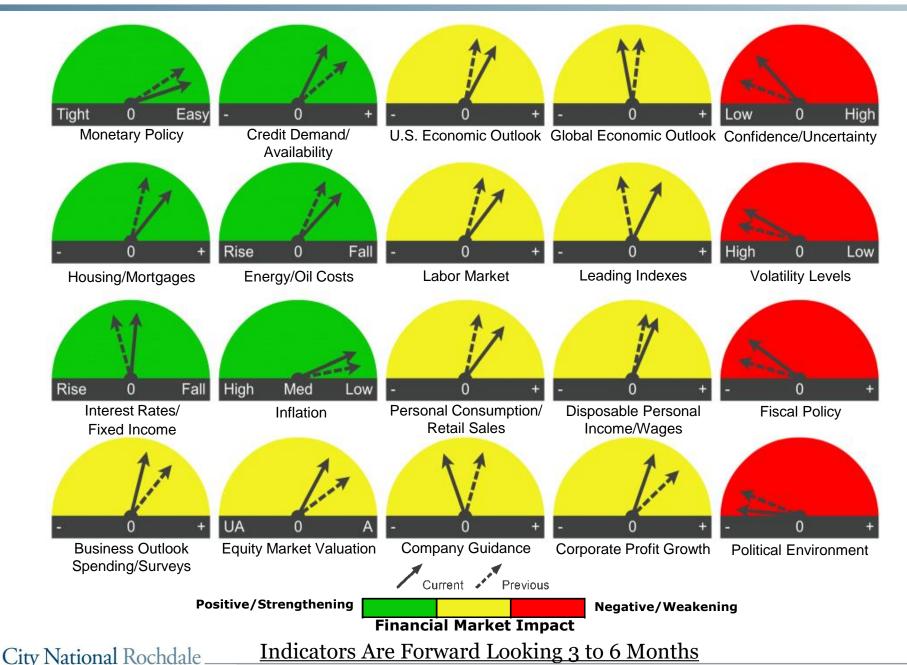
ECONOMIC AND FINANCIAL INDICATORS - DECEMBER 2012



<u>Indicators Are Forward Looking 3 to 6 Months</u>

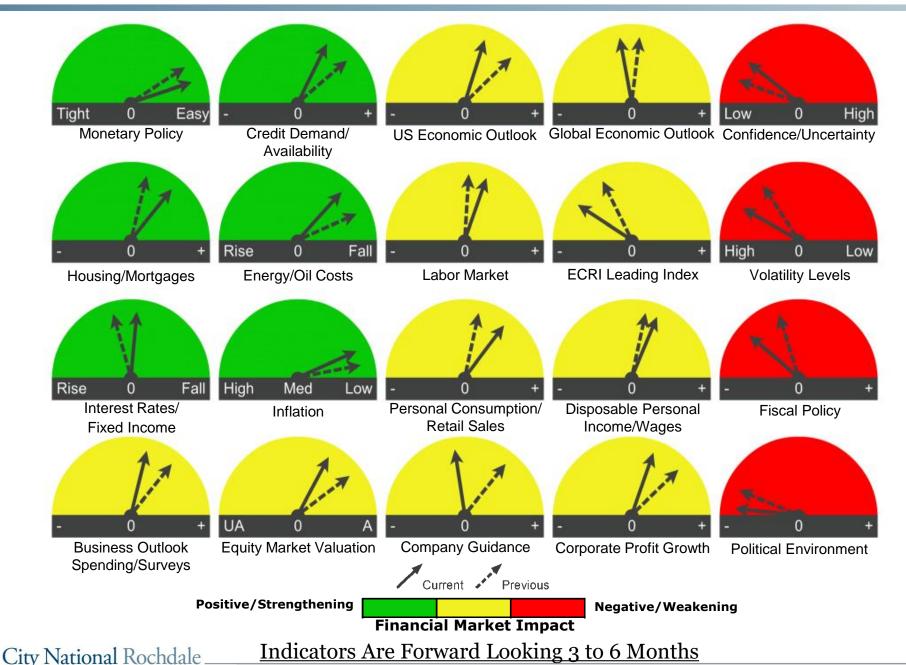
INVESTMENT MANAGEMENT

ECONOMIC AND FINANCIAL INDICATORS - NOVEMBER 2012

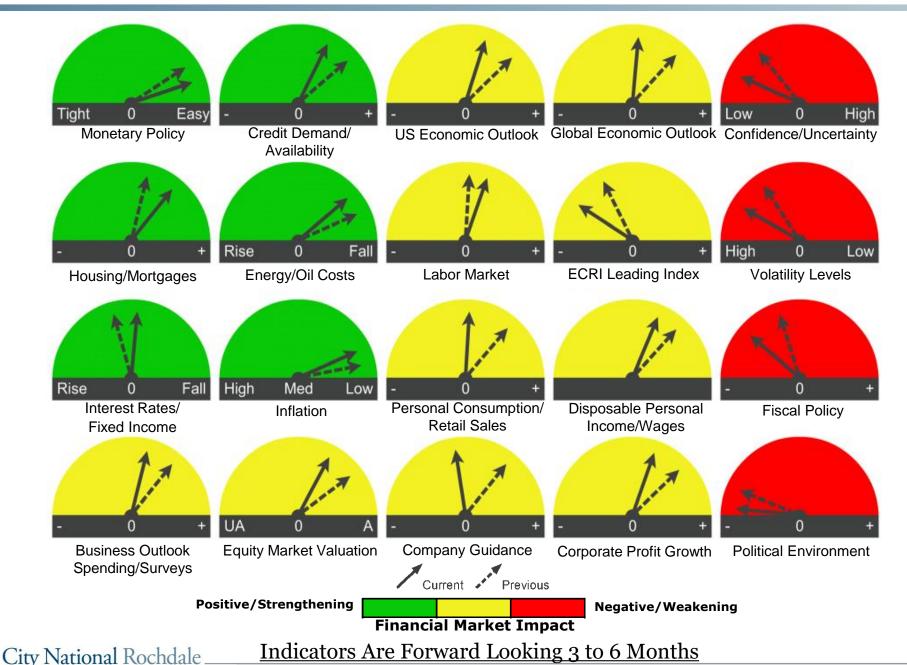


.....

ECONOMIC AND FINANCIAL INDICATORS - OCTOBER 2012



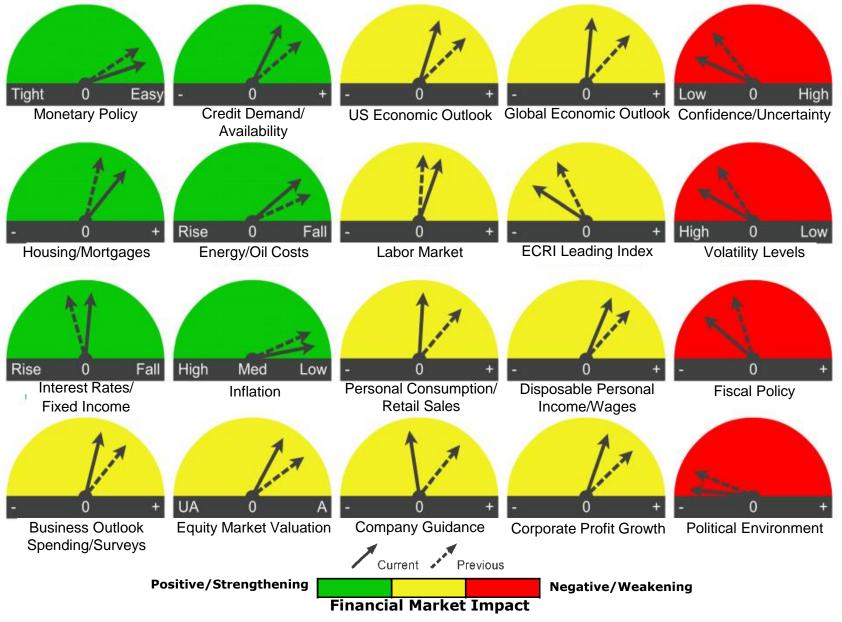
ECONOMIC AND FINANCIAL INDICATORS - SEPTEMBER 2012



INVESTMENT MANAGEMENT

115

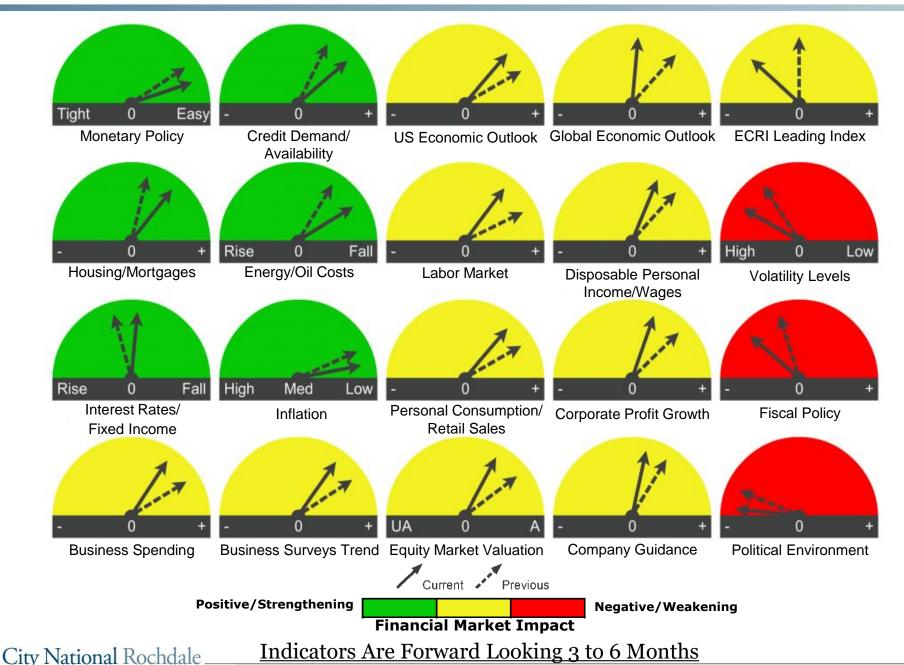
ECONOMIC AND FINANCIAL INDICATORS – AUGUST 2012



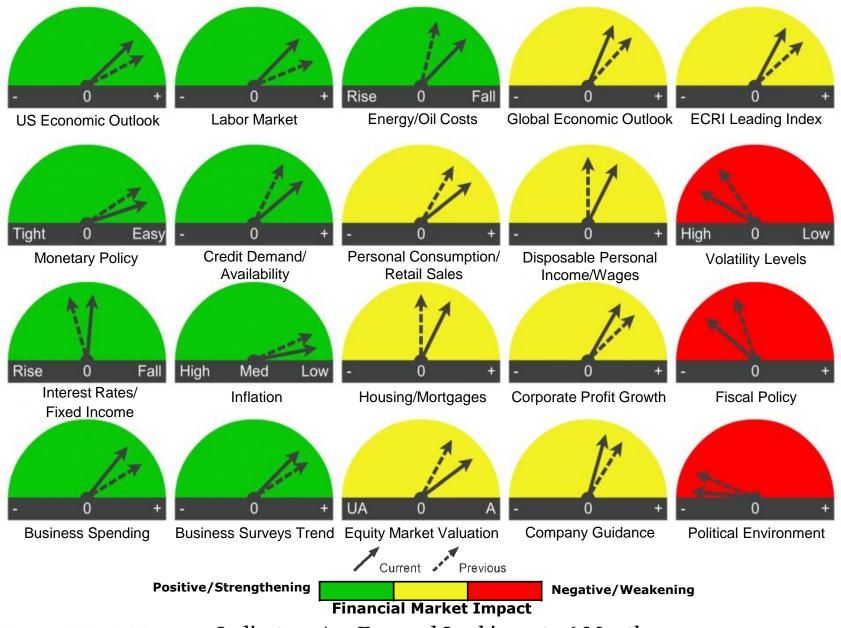
<u>Indicators Are Forward Looking 3 to 6 Months</u>

INVESTMENT MANAGEMENT

ECONOMIC AND FINANCIAL INDICATORS – JULY 2012

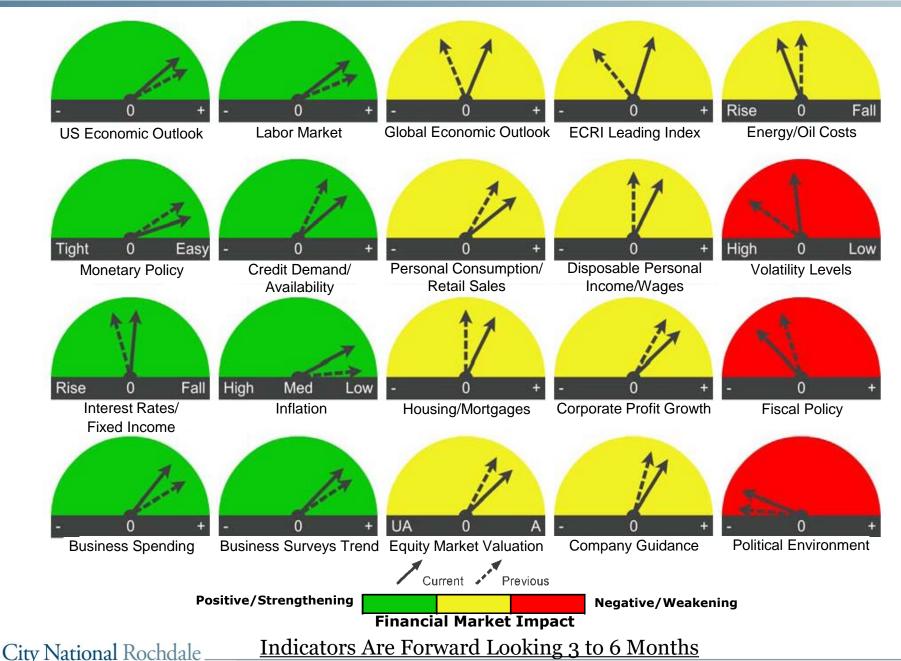


ECONOMIC AND FINANCIAL INDICATORS – JUNE 2012



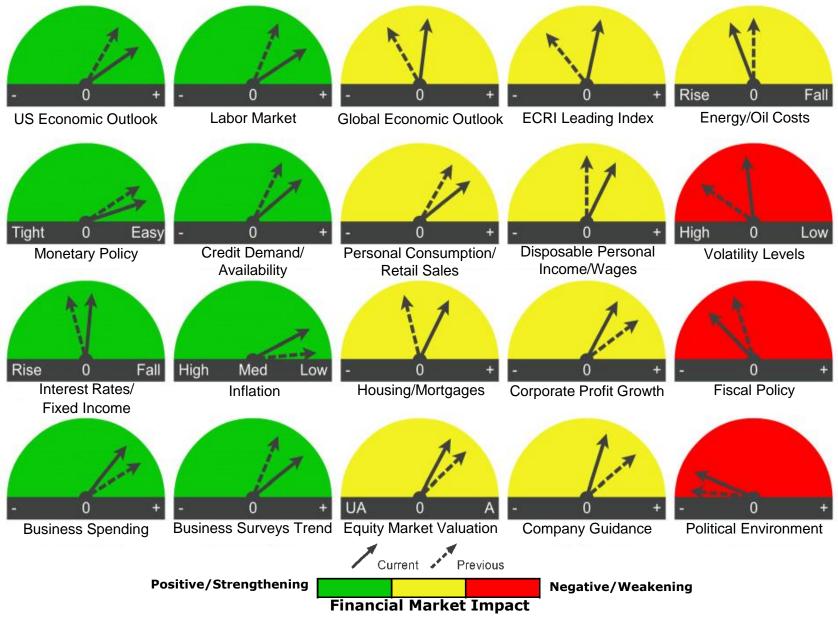
Indicators Are Forward Looking 3 to 6 Months

ECONOMIC AND FINANCIAL INDICATORS - MAY 2012



ECONOMIC AND FINANCIAL INDICATORS - APRIL 2012

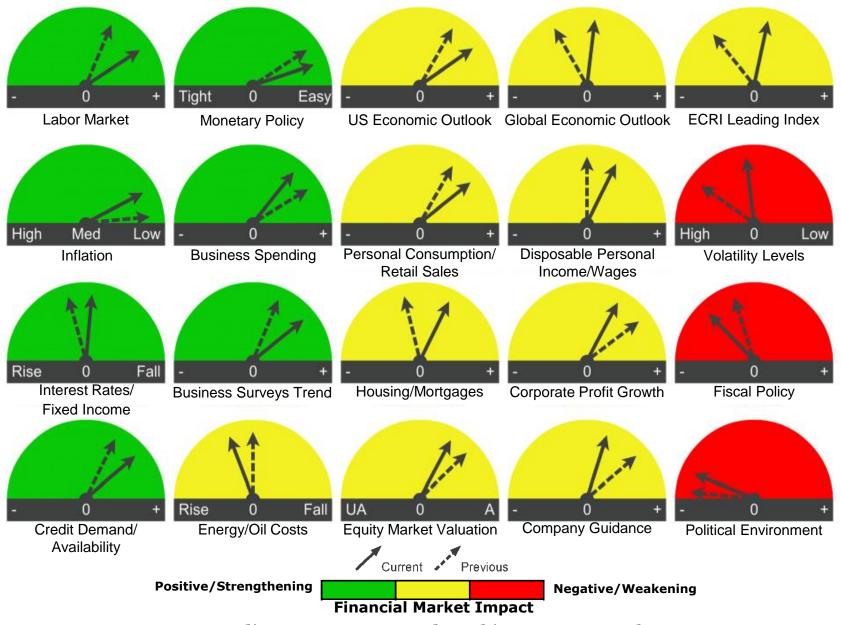




City National Rochdale

<u>Indicators Are Forward Looking 3 to 6 Months</u>

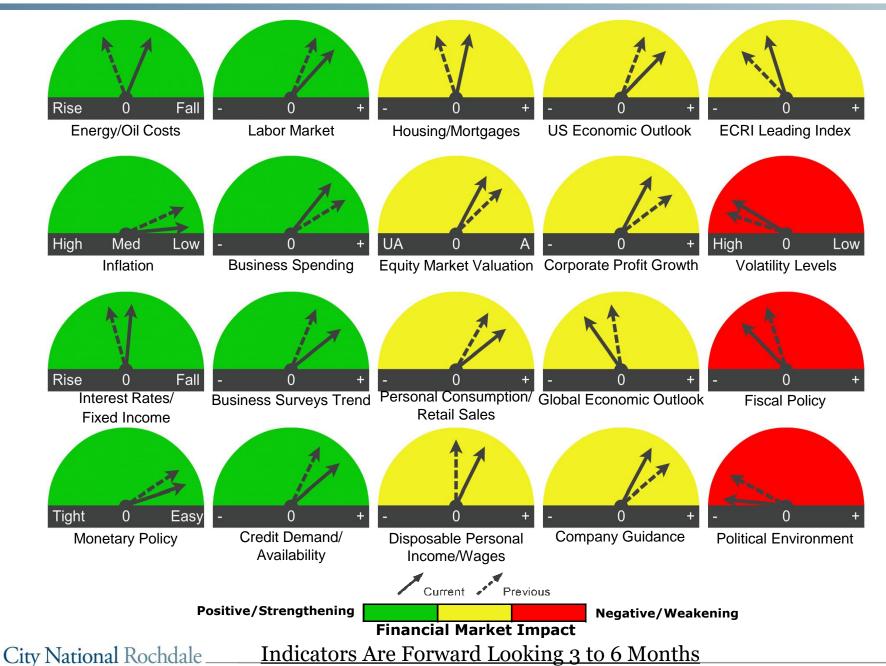
ECONOMIC AND FINANCIAL INDICATORS - MARCH 2012



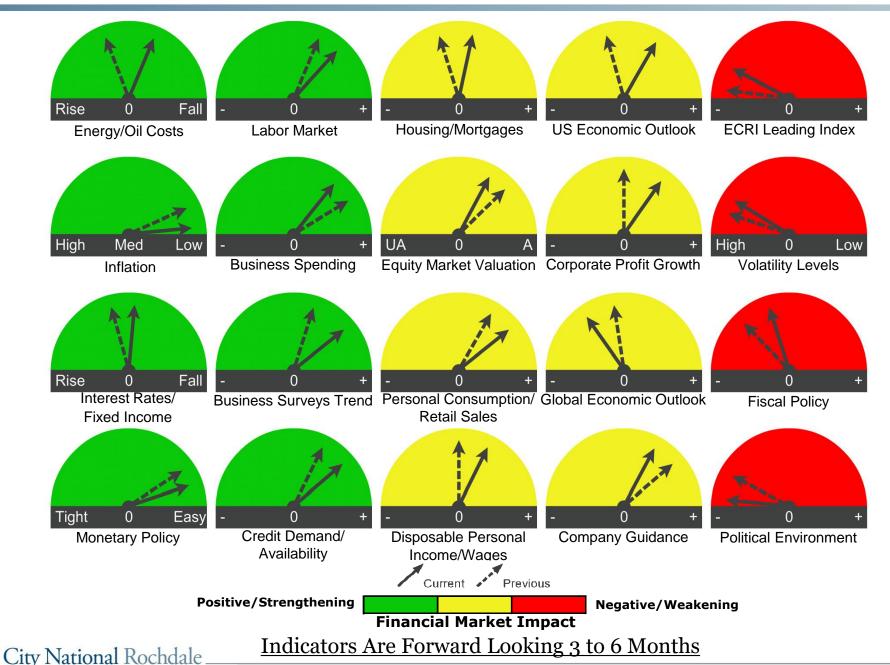
<u>Indicators Are Forward Looking 3 to 6 Months</u>

INVESTMENT MANAGEMENT

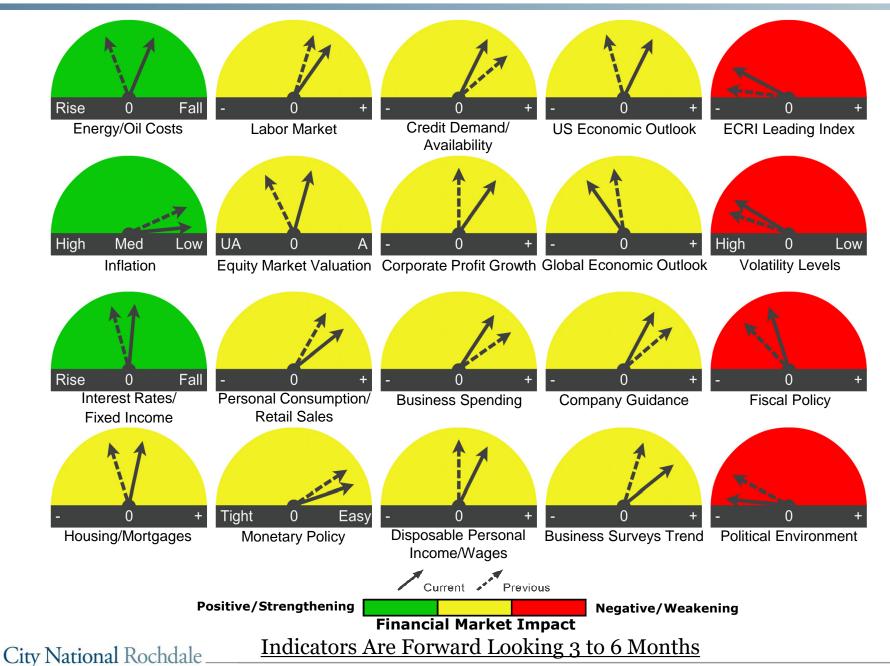
ECONOMIC AND FINANCIAL INDICATORS - FEBRUARY 2012



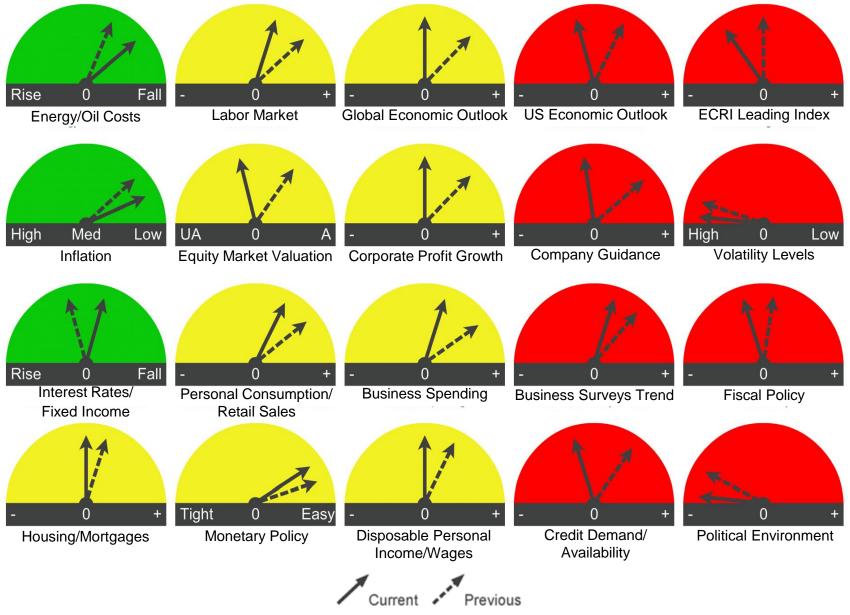
ECONOMIC AND FINANCIAL INDICATORS – JANUARY 2012



ECONOMIC AND FINANCIAL INDICATORS - DECEMBER 2011

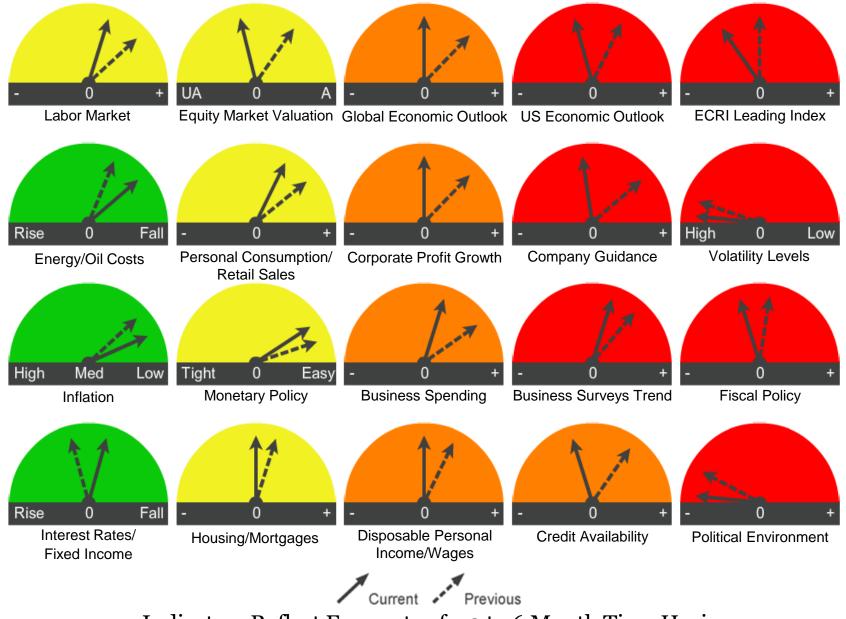


ECONOMIC AND FINANCIAL INDICATORS - NOVEMBER 2011



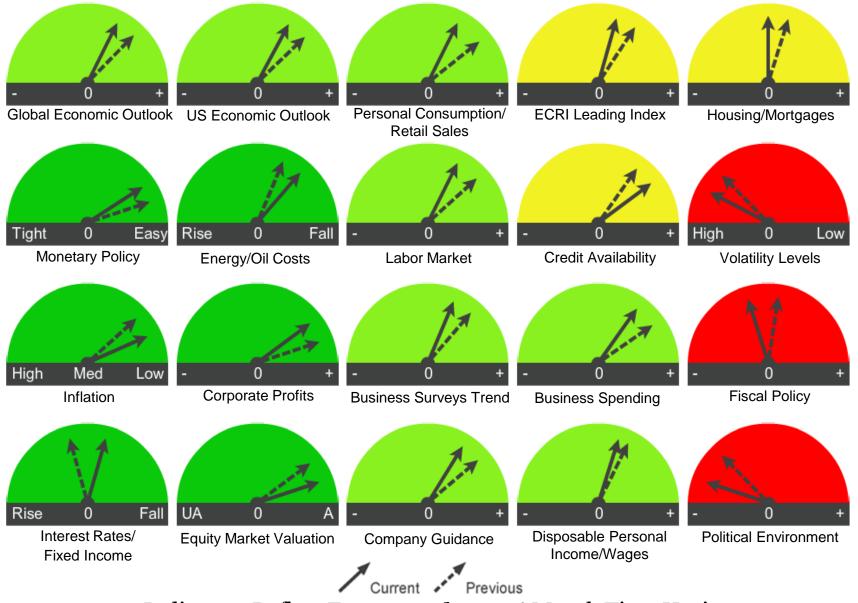
City National Rochdale ______ Indicators Reflect Forecasts of a 3 to 6 Month Time Horizon

ECONOMIC AND FINANCIAL INDICATORS - OCTOBER 2011



City National Rochdale ______ Indicators Reflect Forecasts of a 3 to 6 Month Time Horizon

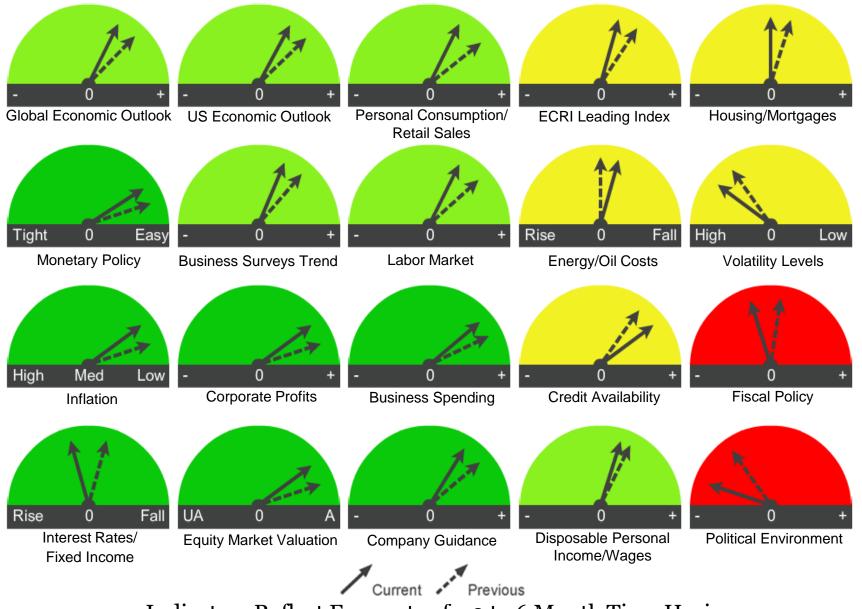
ECONOMIC AND FINANCIAL INDICATORS - SEPTEMBER 2011



<u>Indicators Reflect Forecasts of a 3 to 6 Month Time Horizon</u>

City National Rochdale

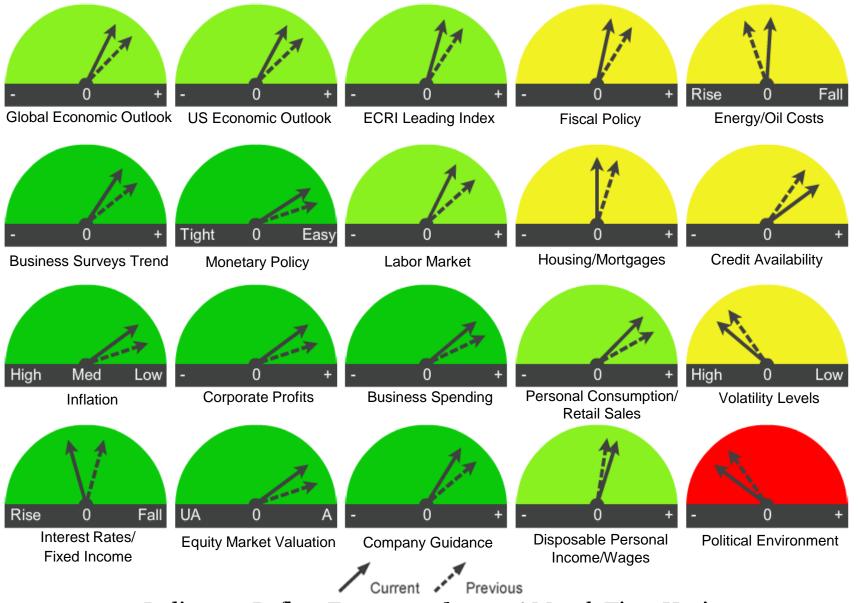
ECONOMIC AND FINANCIAL INDICATORS – AUGUST 2011



<u>Indicators Reflect Forecasts of a 3 to 6 Month Time Horizon</u>

City National Rochdale

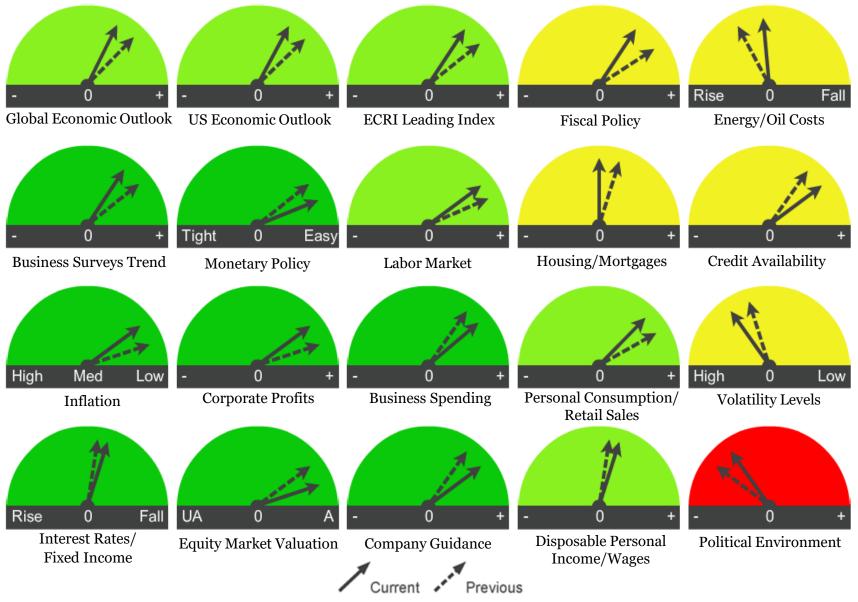
ECONOMIC AND FINANCIAL INDICATORS – JULY 2011



<u>Indicators Reflect Forecasts of a 3 to 6 Month Time Horizon</u>

City National Rochdale

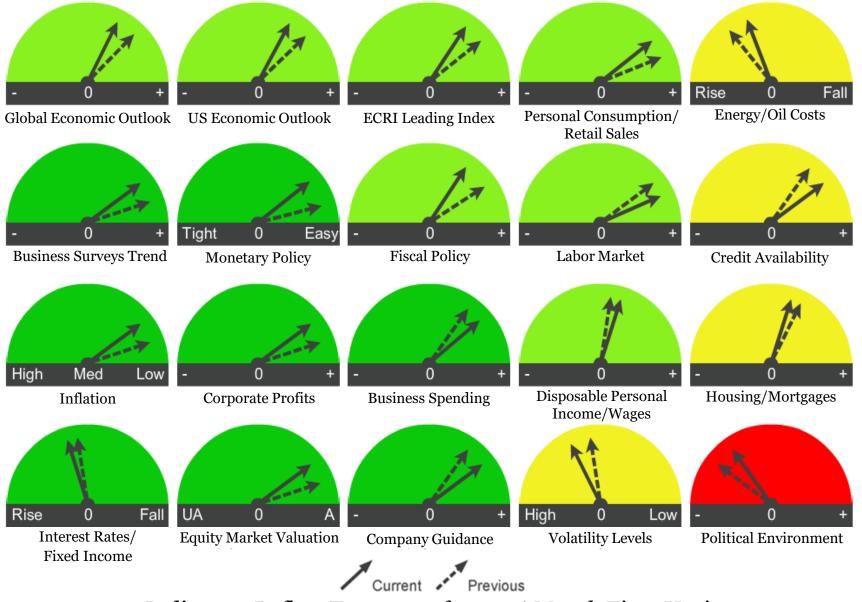
ECONOMIC AND FINANCIAL INDICATORS – JUNE 2011



<u>Indicators Reflect Forecasts of a 3 to 6 Month Time Horizon</u>

City National Rochdale

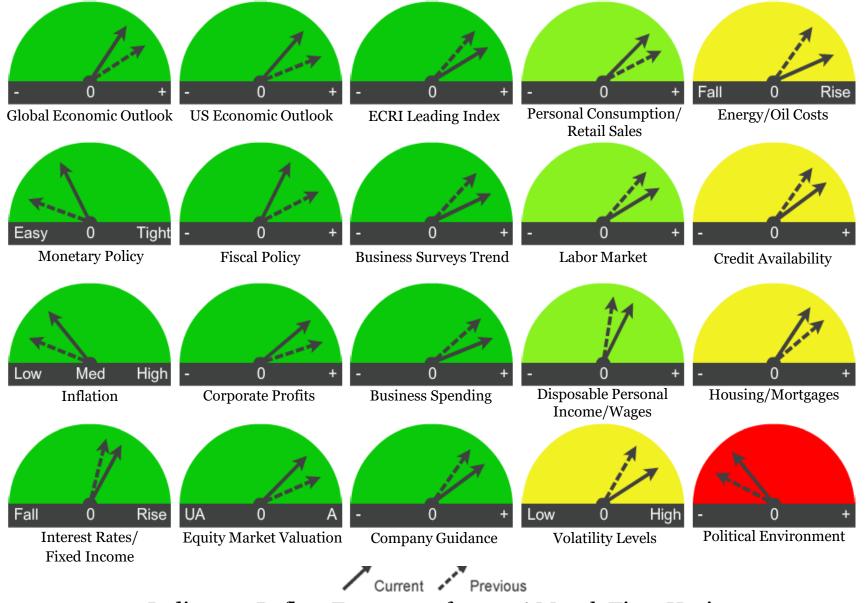
ECONOMIC AND FINANCIAL INDICATORS - MAY 2011



<u>Indicators Reflect Forecasts of a 3 to 6 Month Time Horizon</u>

City National Rochdale

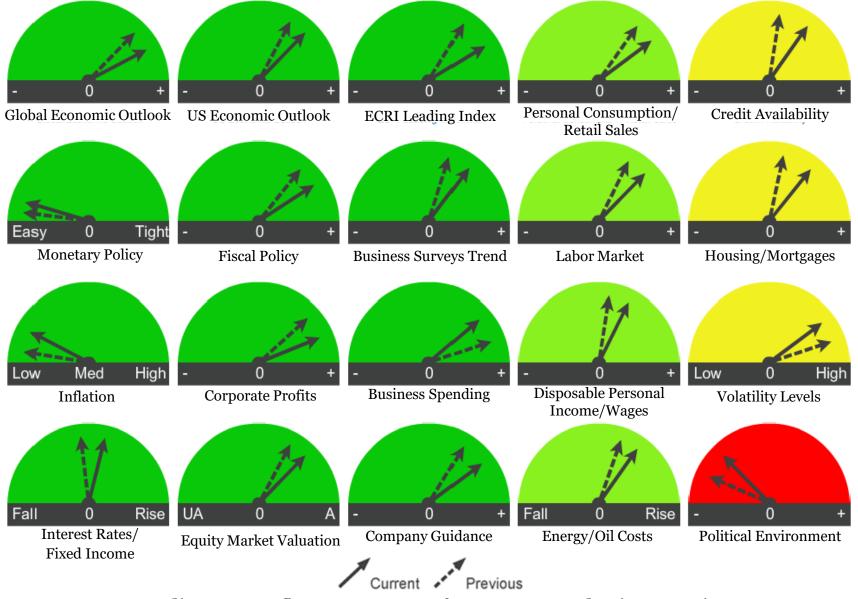
ECONOMIC AND FINANCIAL INDICATORS - APRIL 2011



<u>Indicators Reflect Forecasts of a 3 to 6 Month Time Horizon</u>

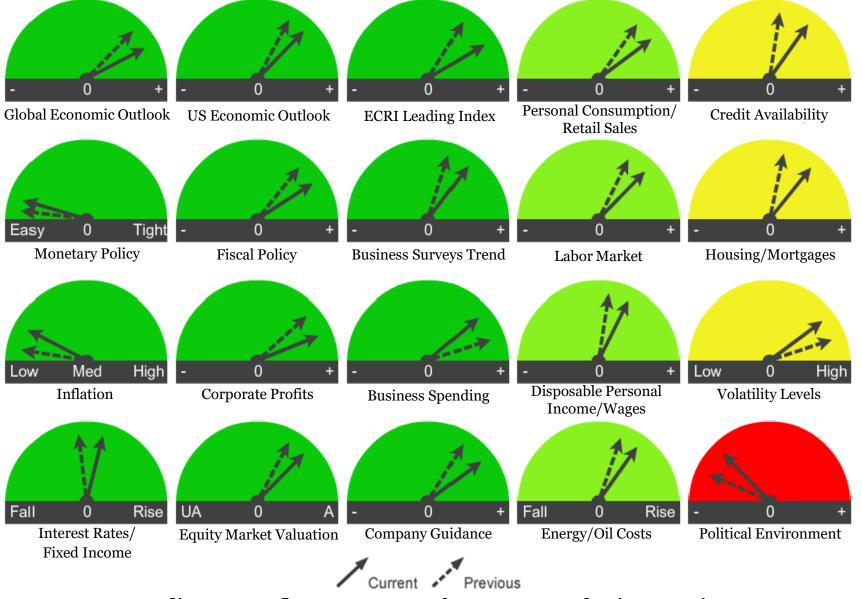
City National Rochdale

ECONOMIC AND FINANCIAL INDICATORS - MARCH 2011



<u>Indicators Reflect Forecasts of a 3 to 6 Month Time Horizon</u>

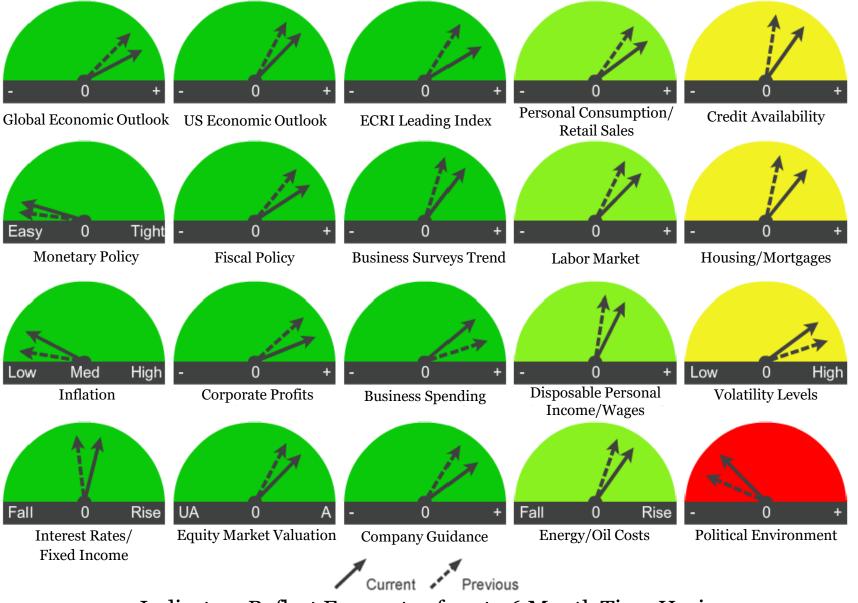
ECONOMIC AND FINANCIAL INDICATORS - FEBRUARY 2011



<u>Indicators Reflect Forecasts of a 3 to 6 Month Time Horizon</u>

City National Rochdale

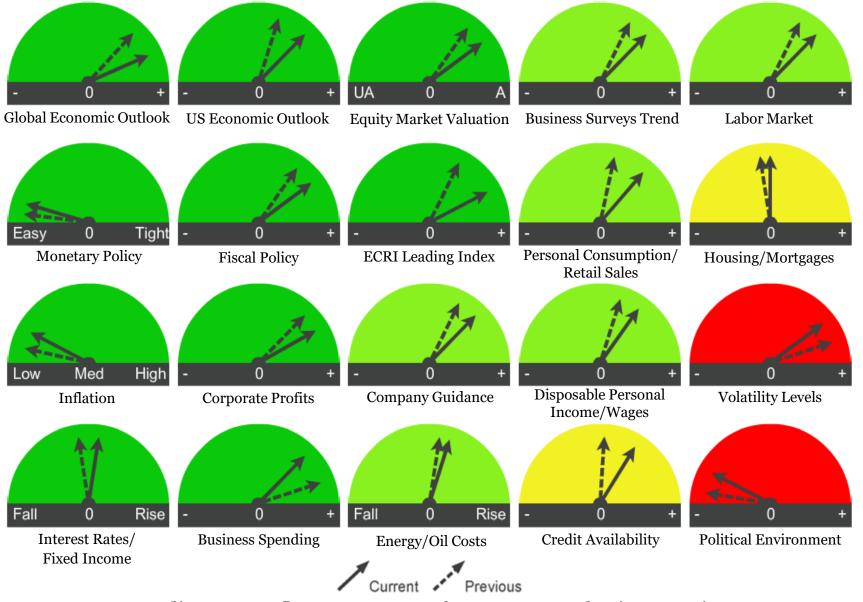
ECONOMIC AND FINANCIAL INDICATORS – JANUARY 2011



<u>Indicators Reflect Forecasts of a 3 to 6 Month Time Horizon</u>

City National Rochdale

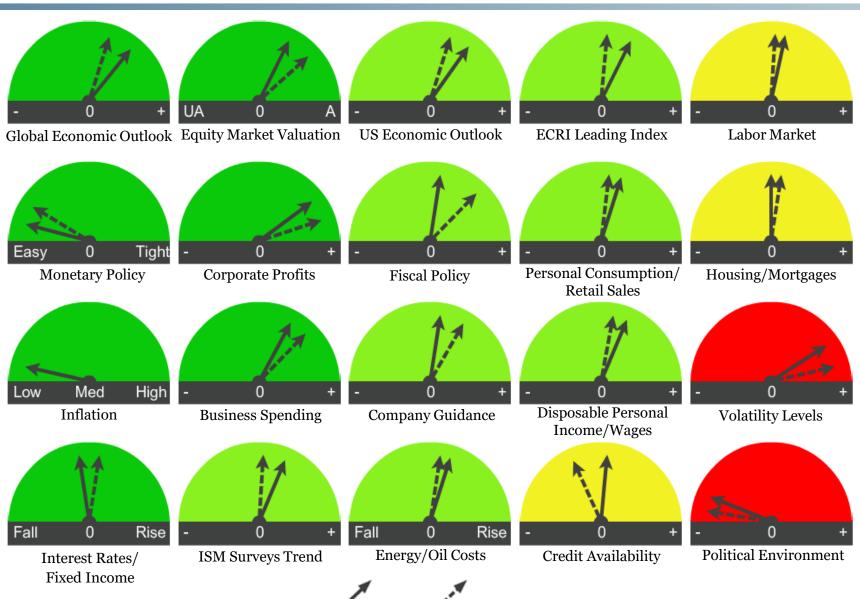
ECONOMIC AND FINANCIAL INDICATORS - DECEMBER 2010



<u>Indicators Reflect Forecasts of a 3 to 6 Month Time Horizon</u>

City National Rochdale

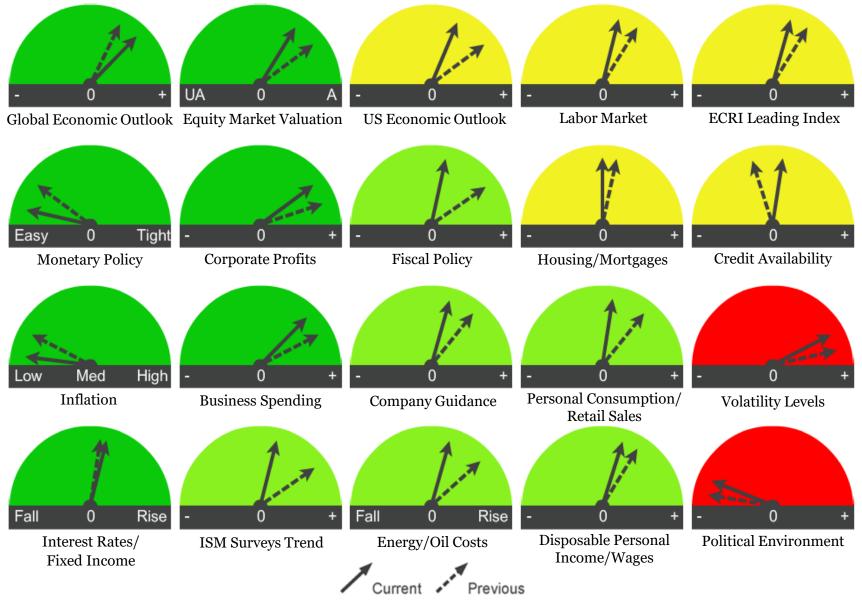
ECONOMIC AND FINANCIAL INDICATORS - NOVEMBER 2010



<u>Indicators Reflect Forecasts of a 3 to 6 Month Time Horizon</u>

City National Rochdale

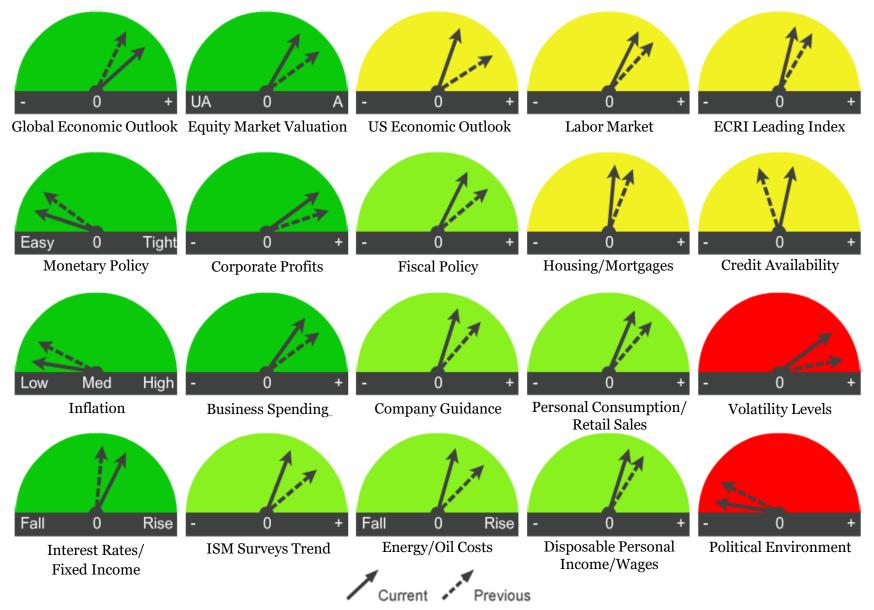
ECONOMIC AND FINANCIAL INDICATORS - OCTOBER 2010



<u>Indicators Reflect Forecasts of a 3 to 6 Month Time Horizon</u>

City National Rochdale

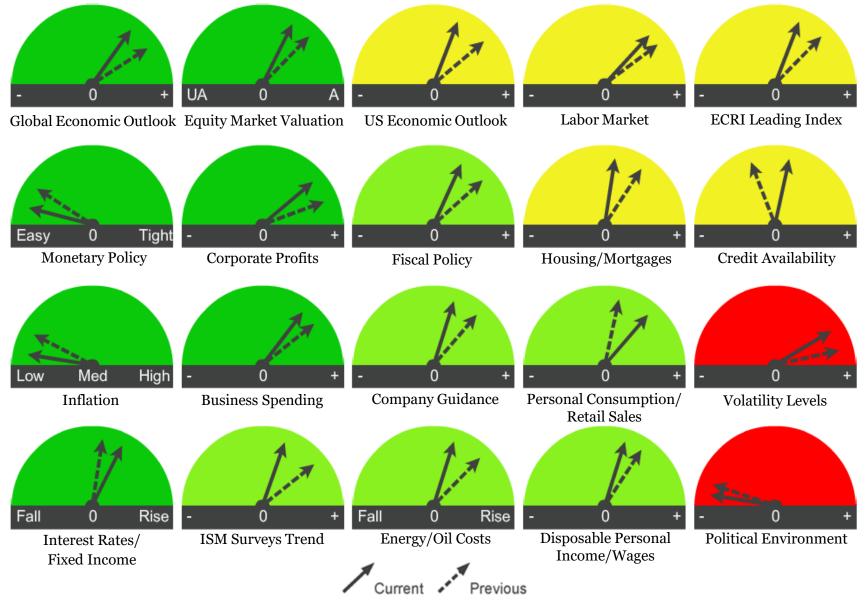
ECONOMIC AND FINANCIAL INDICATORS - SEPTEMBER 2010



<u>Indicators Reflect Forecasts of a 3 to 6 Month Time Horizon</u>

City National Rochdale

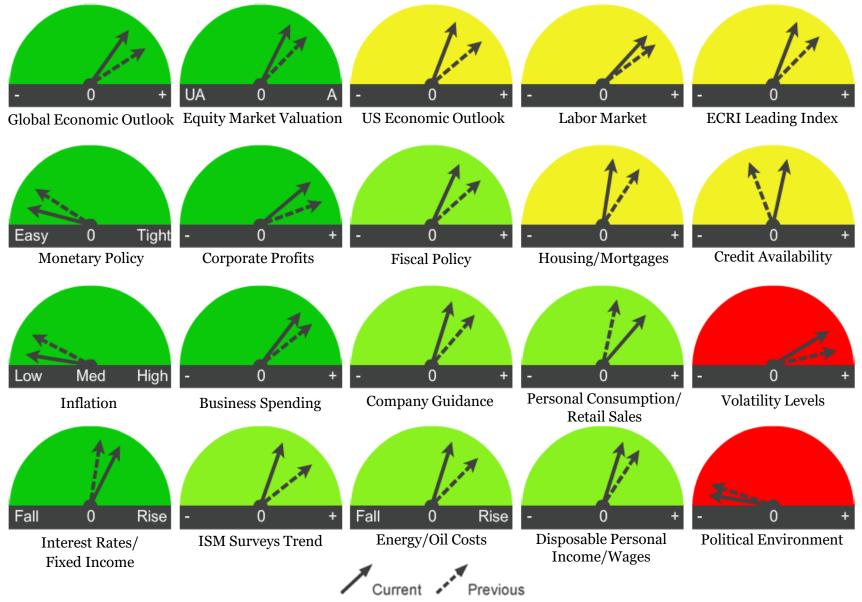
ECONOMIC AND FINANCIAL INDICATORS - AUGUST 2010



<u>Indicators Reflect Forecasts of a 3 to 6 Month Time Horizon</u>

City National Rochdale

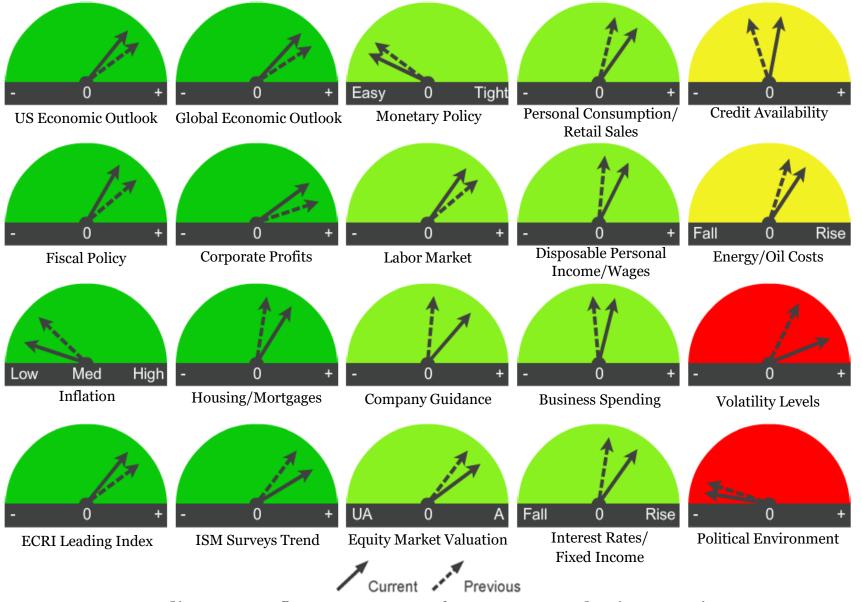
ECONOMIC AND FINANCIAL INDICATORS – JULY 2010



<u>Indicators Reflect Forecasts of a 3 to 6 Month Time Horizon</u>

City National Rochdale

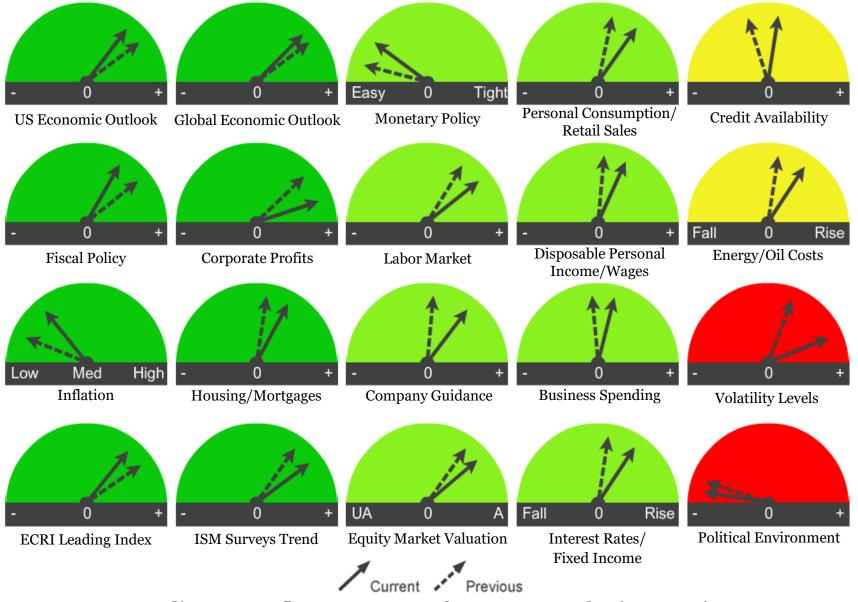
ECONOMIC AND FINANCIAL INDICATORS – JUNE 2010



<u>Indicators Reflect Forecasts of a 3 to 6 Month Time Horizon</u>

City National Rochdale

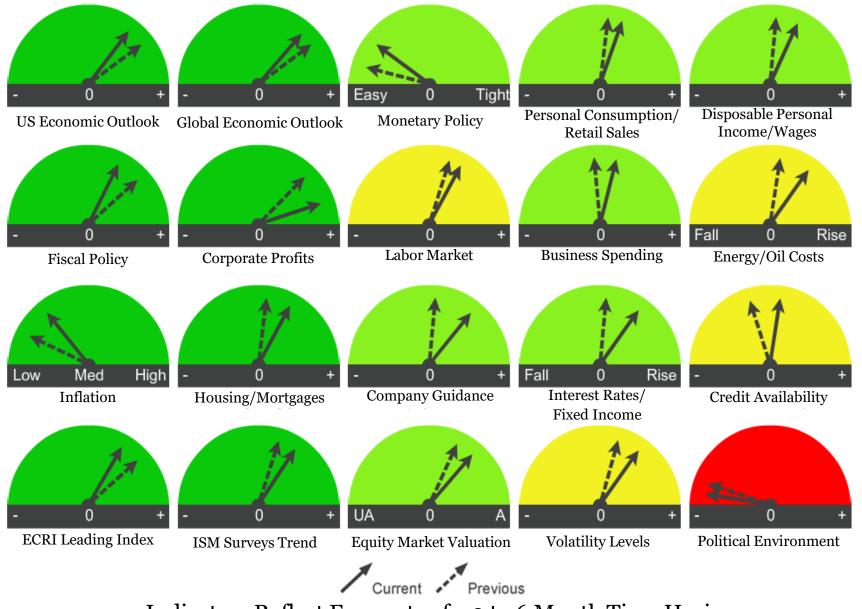
ECONOMIC AND FINANCIAL INDICATORS - MAY 2010



<u>Indicators Reflect Forecasts of a 3 to 6 Month Time Horizon</u>

City National Rochdale

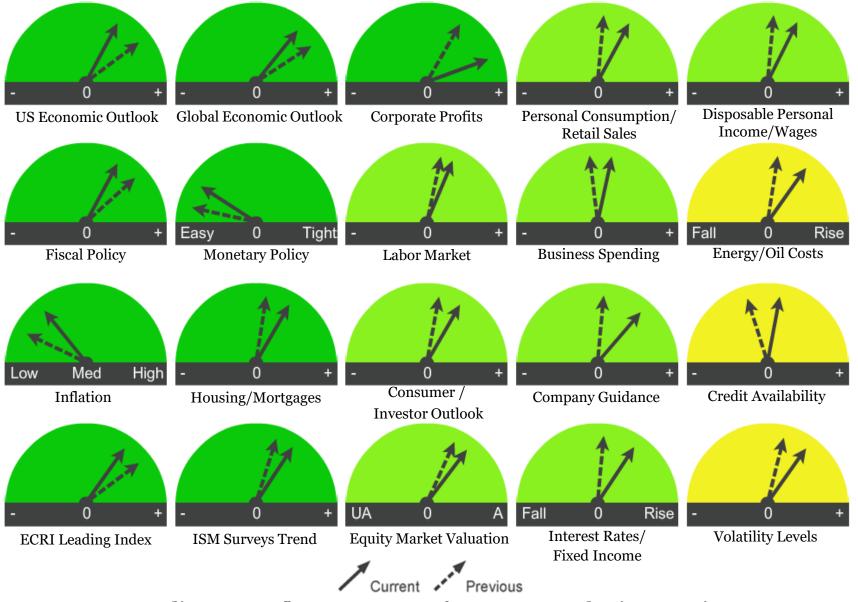
ECONOMIC AND FINANCIAL INDICATORS - APRIL 2010



<u>Indicators Reflect Forecasts of a 3 to 6 Month Time Horizon</u>

City National Rochdale

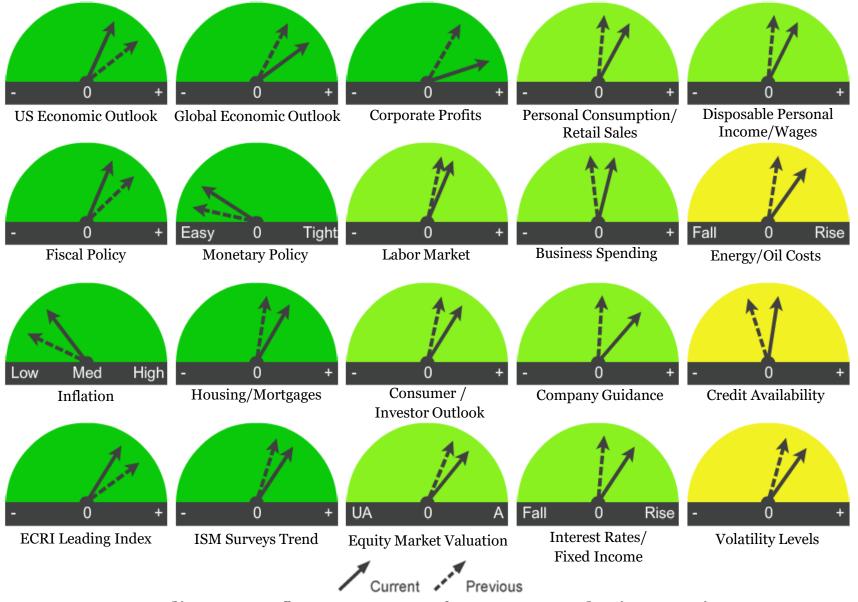
ECONOMIC AND FINANCIAL INDICATORS - MARCH 2010



<u>Indicators Reflect Forecasts of a 3 to 6 Month Time Horizon</u>

City National Rochdale

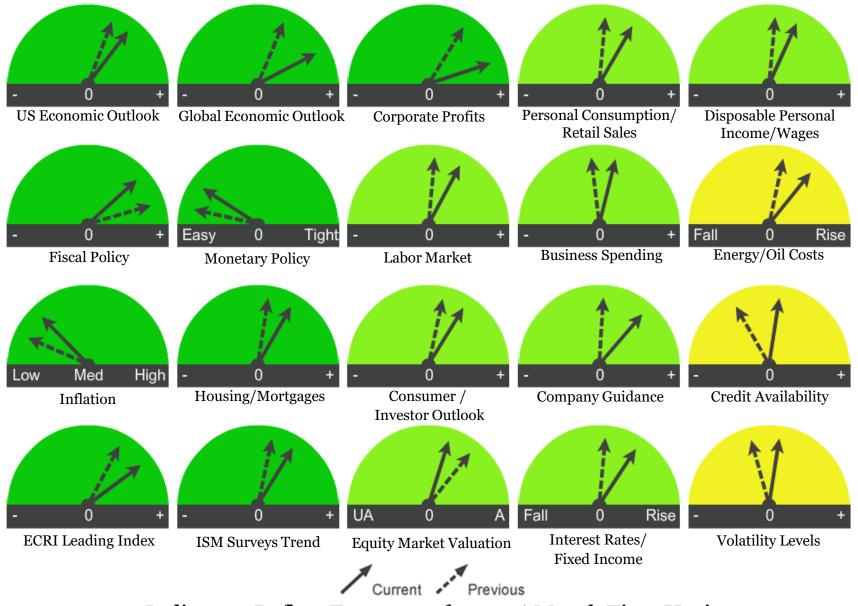
ECONOMIC AND FINANCIAL INDICATORS - FEBRUARY 2010



Indicators Reflect Forecasts of a 3 to 6 Month Time Horizon

City National Rochdale

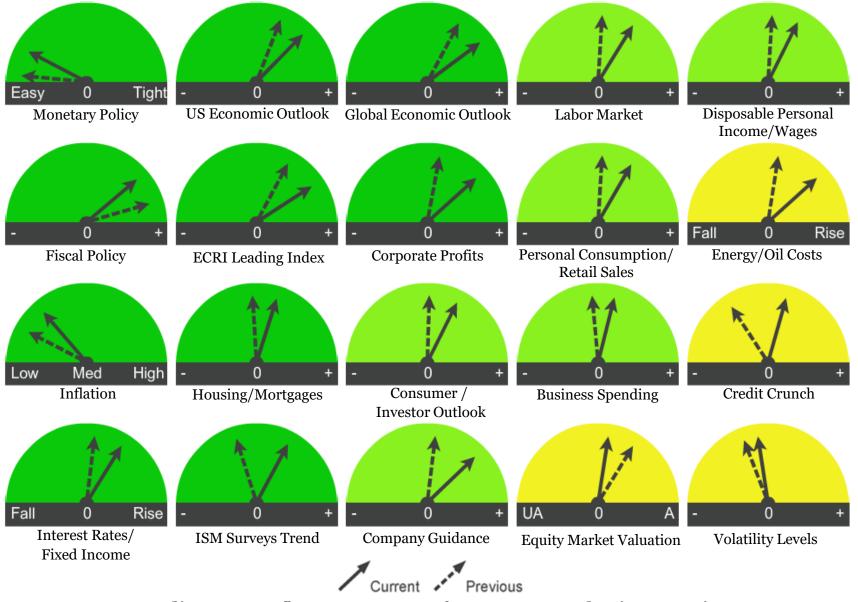
ECONOMIC AND FINANCIAL INDICATORS – JANUARY 2010



<u>Indicators Reflect Forecasts of a 3 to 6 Month Time Horizon</u>

City National Rochdale

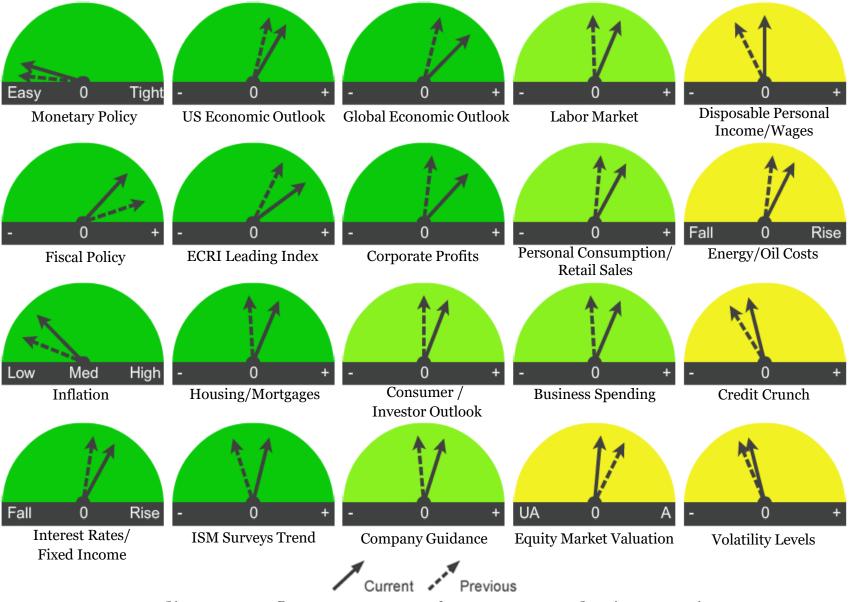
ECONOMIC AND FINANCIAL INDICATORS – DECEMBER 2009



<u>Indicators Reflect Forecasts of a 3 to 6 Month Time Horizon</u>

City National Rochdale

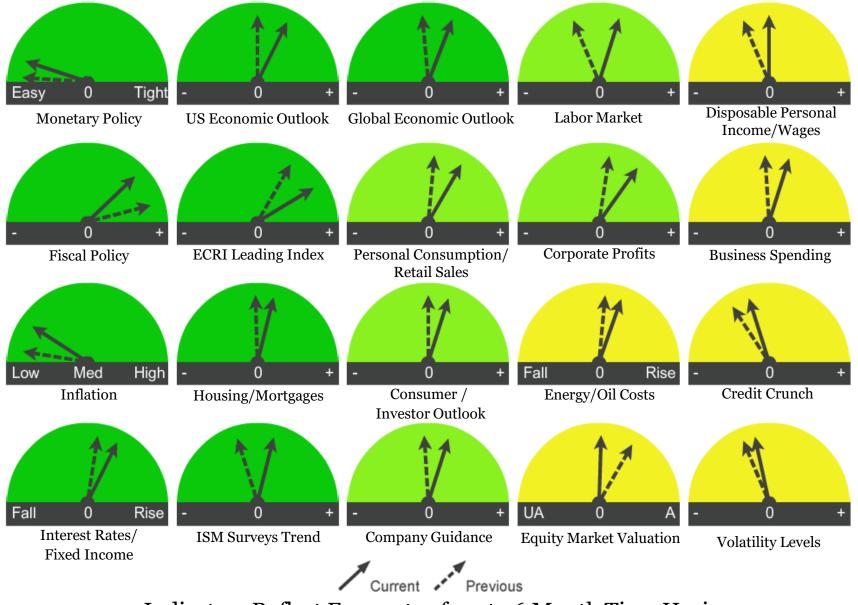
ECONOMIC AND FINANCIAL INDICATORS - NOVEMBER 2009



<u>Indicators Reflect Forecasts of a 3 to 6 Month Time Horizon</u>

City National Rochdale

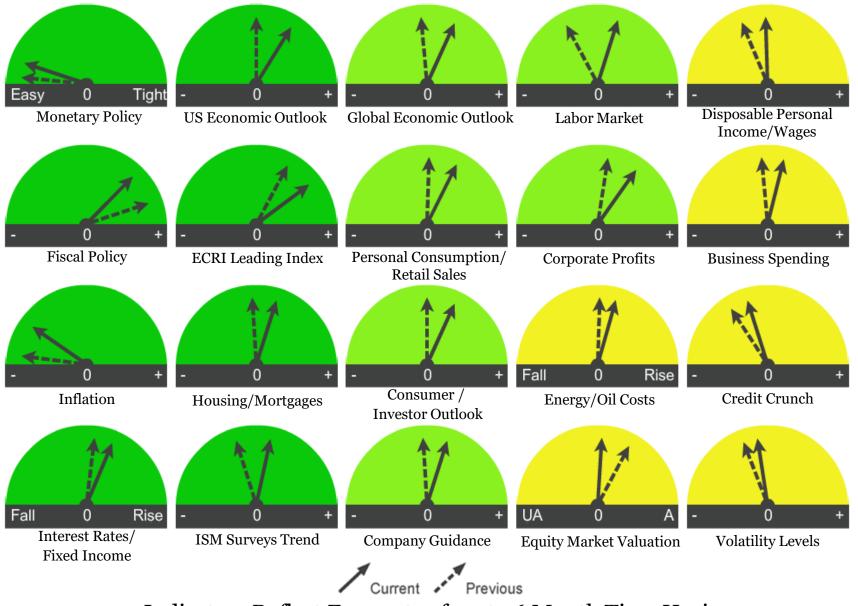
ECONOMIC AND FINANCIAL INDICATORS - OCTOBER 2009



<u>Indicators Reflect Forecasts of a 3 to 6 Month Time Horizon</u>

City National Rochdale

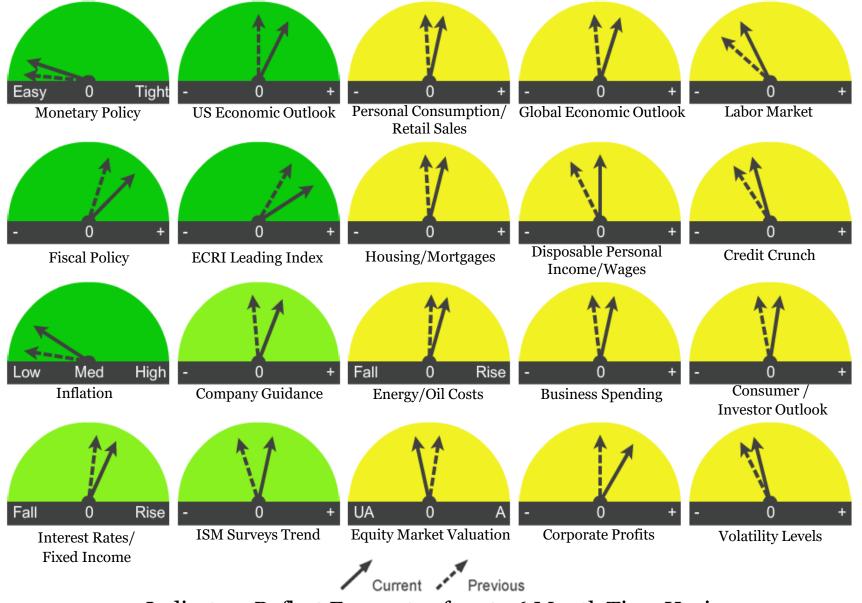
ECONOMIC AND FINANCIAL INDICATORS - SEPTEMBER 2009



<u>Indicators Reflect Forecasts of a 3 to 6 Month Time Horizon</u>

City National Rochdale

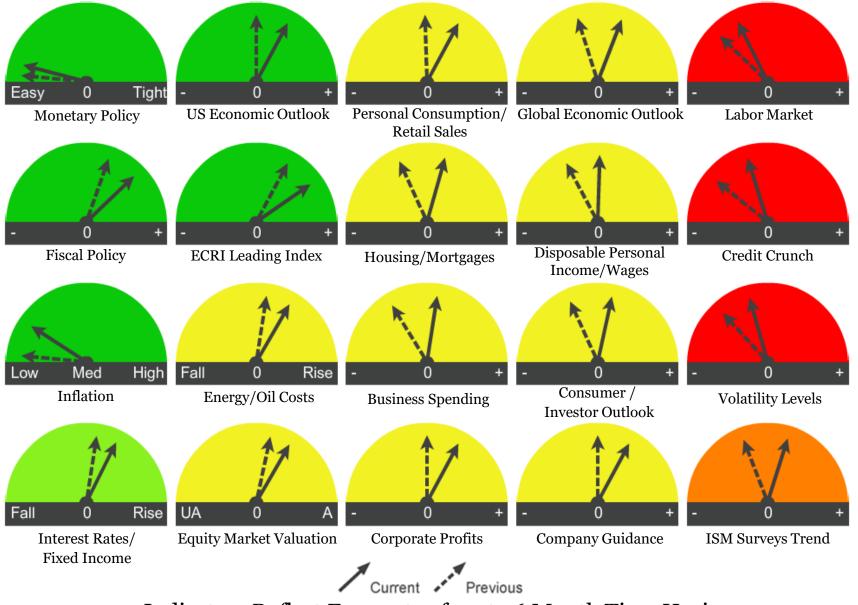
ECONOMIC AND FINANCIAL INDICATORS – AUGUST 2009



<u>Indicators Reflect Forecasts of a 3 to 6 Month Time Horizon</u>

City National Rochdale

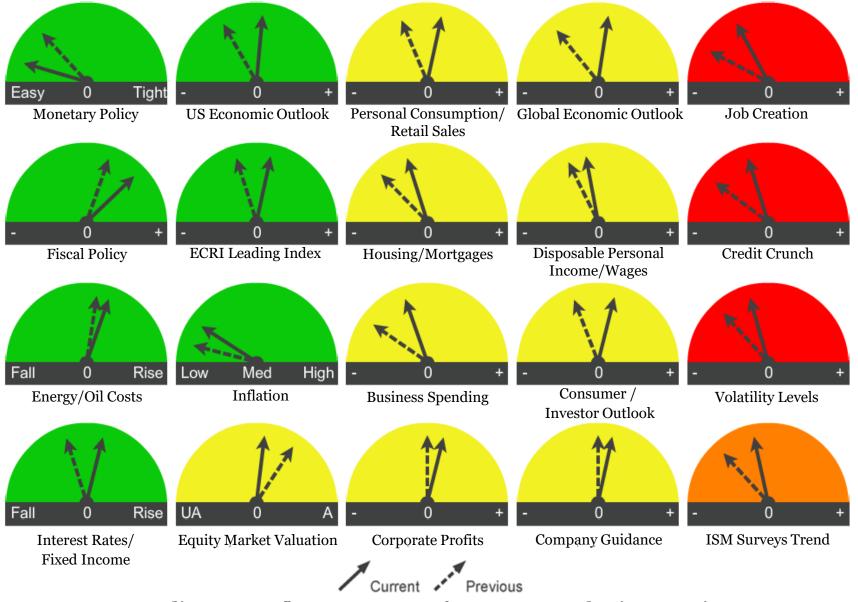
ECONOMIC AND FINANCIAL INDICATORS – JULY 2009



<u>Indicators Reflect Forecasts of a 3 to 6 Month Time Horizon</u>

City National Rochdale

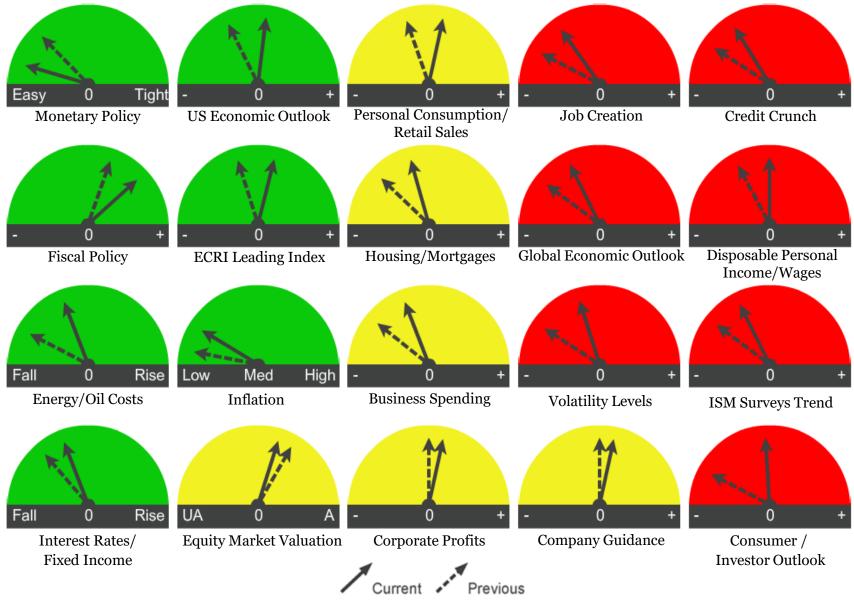
ECONOMIC AND FINANCIAL INDICATORS – JUNE 2009



<u>Indicators Reflect Forecasts of a 3 to 6 Month Time Horizon</u>

City National Rochdale

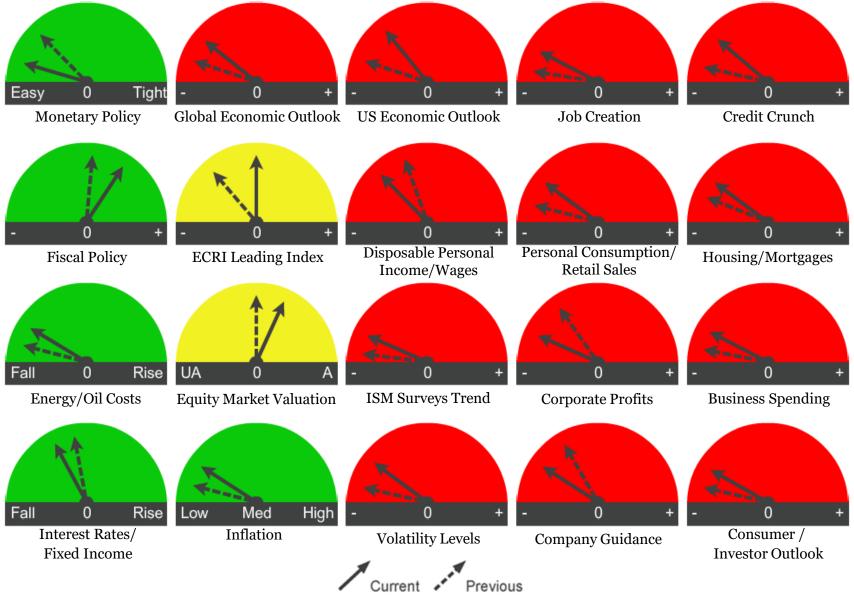
ECONOMIC AND FINANCIAL INDICATORS – MAY 2009



<u>Indicators Reflect Forecasts of a 3 to 6 Month Time Horizon</u>

City National Rochdale

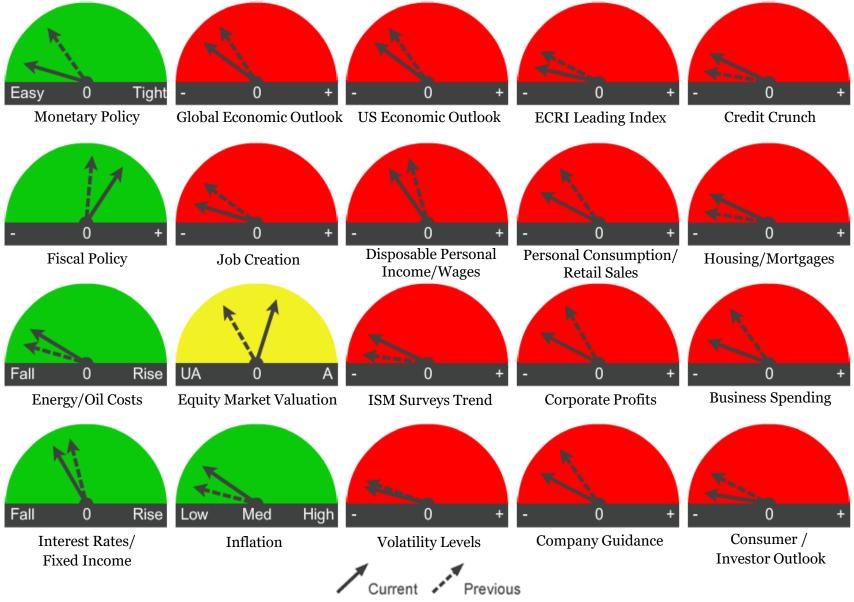
ECONOMIC AND FINANCIAL INDICATORS - APRIL 2009



<u>Indicators Reflect Forecasts of a 3 to 6 Month Time Horizon</u>

City National Rochdale

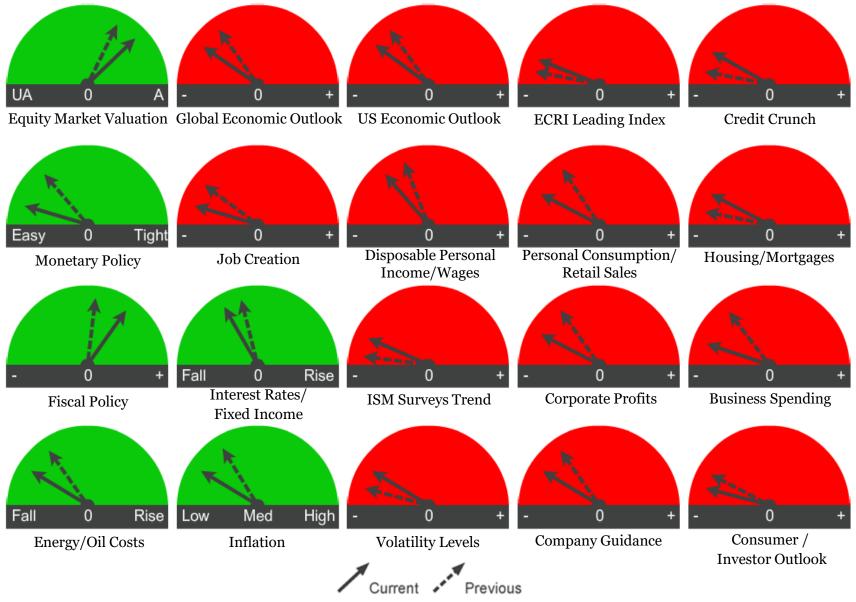
ECONOMIC AND FINANCIAL INDICATORS - MARCH 2009



<u>Indicators Reflect Forecasts of a 3 to 6 Month Time Horizon</u>

City National Rochdale

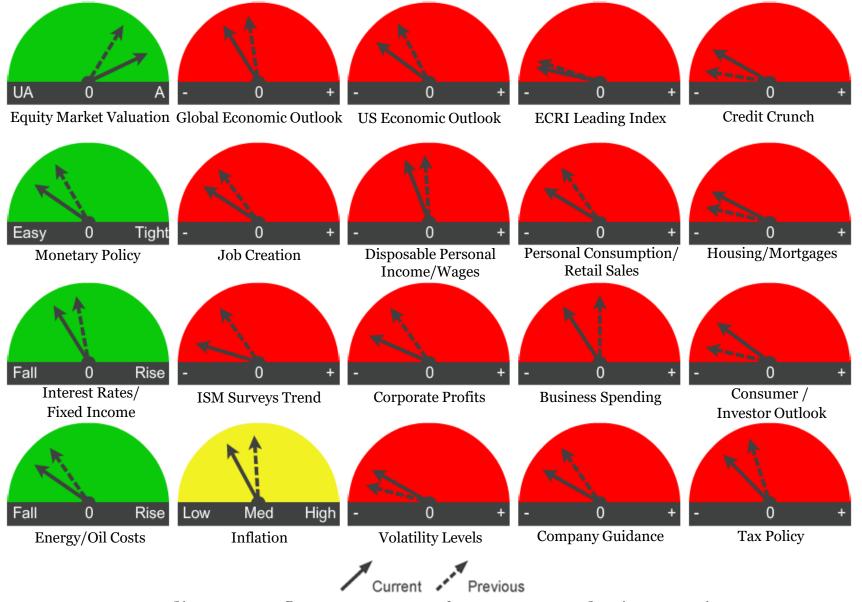
ECONOMIC AND FINANCIAL INDICATORS - FEBRUARY 2009



<u>Indicators Reflect Forecasts of a 3 to 6 Month Time Horizon</u>

City National Rochdale

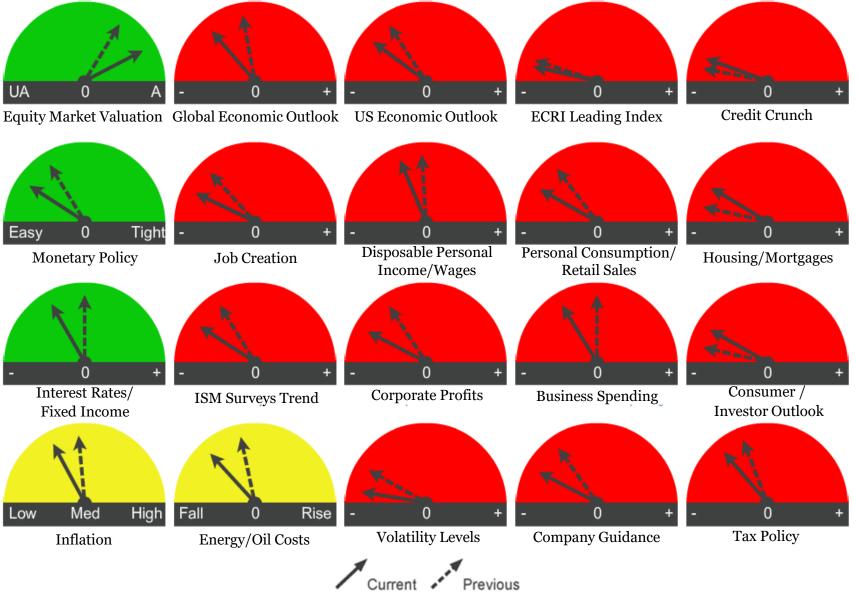
ECONOMIC AND FINANCIAL INDICATORS – JANUARY 2009



<u>Indicators Reflect Forecasts of a 3 to 6 Month Time Horizon</u>

City National Rochdale

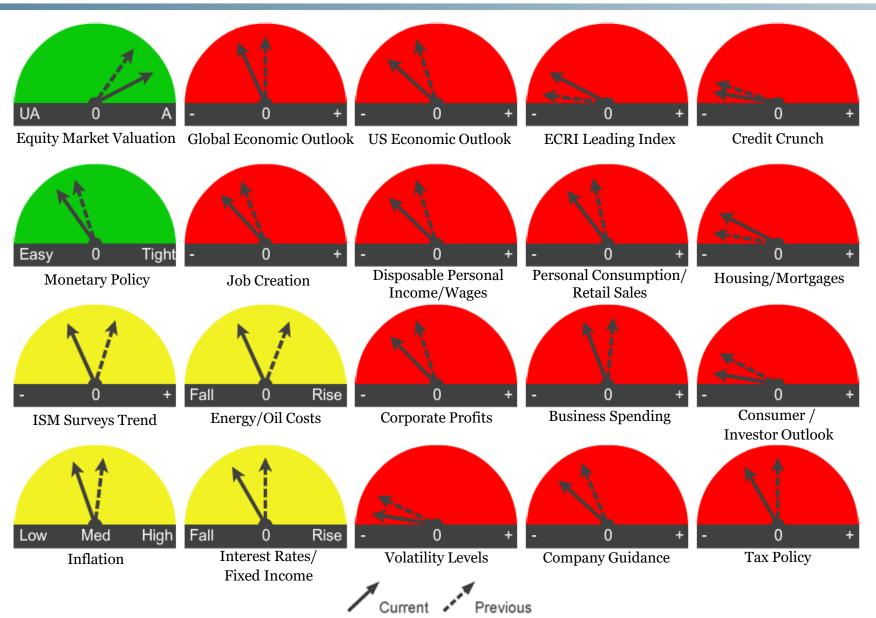
ECONOMIC AND FINANCIAL INDICATORS – DECEMBER 2008



<u>Indicators Reflect Forecasts of a 3 to 6 Month Time Horizon</u>

City National Rochdale

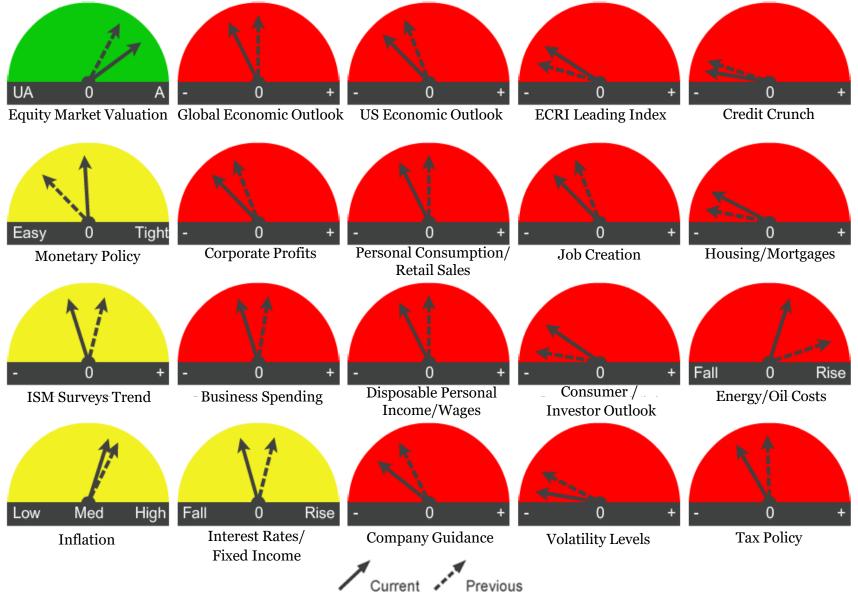
ECONOMIC AND FINANCIAL INDICATORS - NOVEMBER 2008



<u>Indicators Reflect Forecasts of a 3 to 6 Month Time Horizon</u>

City National Rochdale

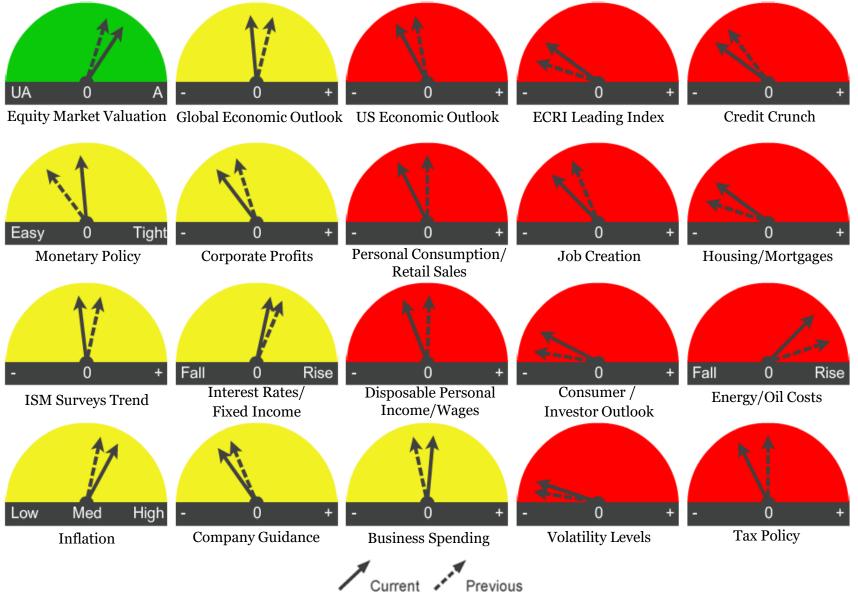
ECONOMIC AND FINANCIAL INDICATORS - OCTOBER 2008



<u>Indicators Reflect Forecasts of a 3 to 6 Month Time Horizon</u>

City National Rochdale

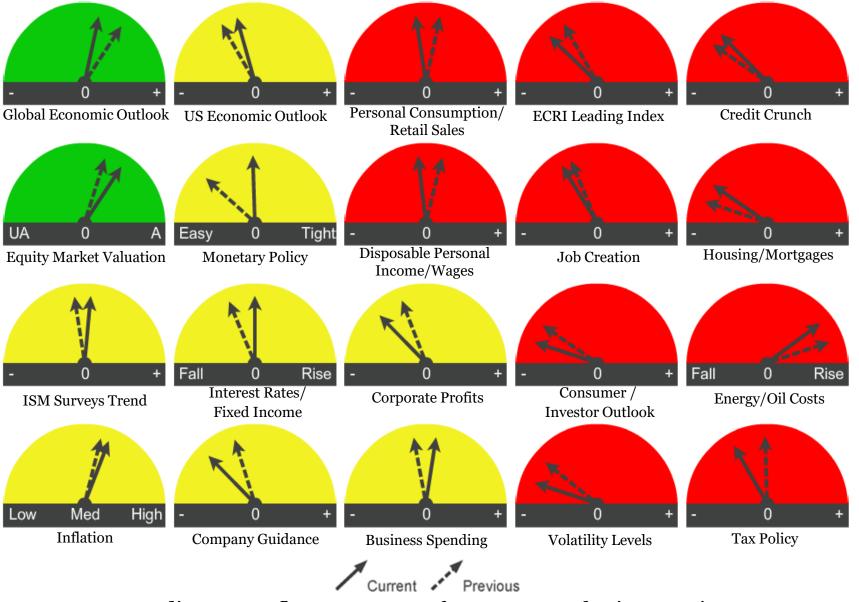
ECONOMIC AND FINANCIAL INDICATORS – SEPTEMBER 2008



<u>Indicators Reflect Forecasts of a 3 to 6 Month Time Horizon</u>

City National Rochdale

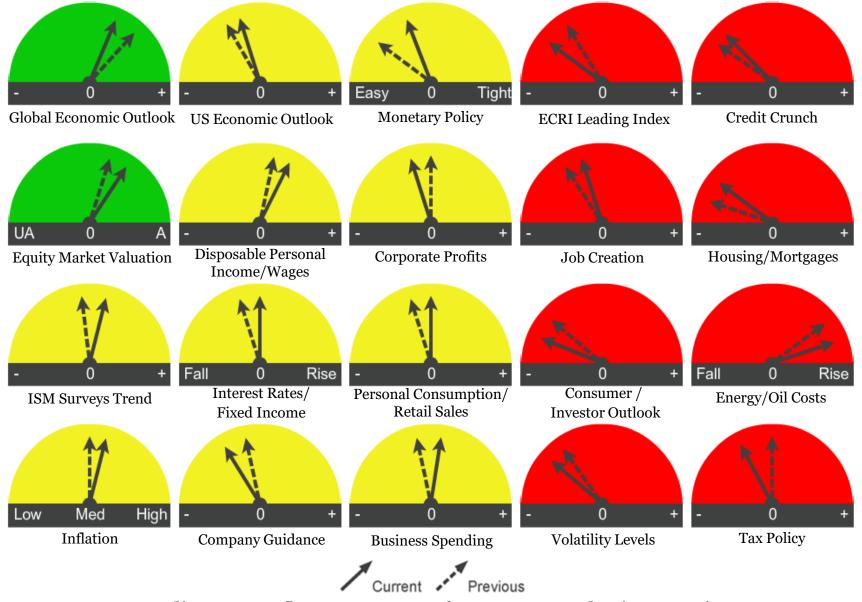
ECONOMIC AND FINANCIAL INDICATORS - AUGUST 2008



<u>Indicators Reflect Forecasts of a 3 to 6 Month Time Horizon</u>

City National Rochdale

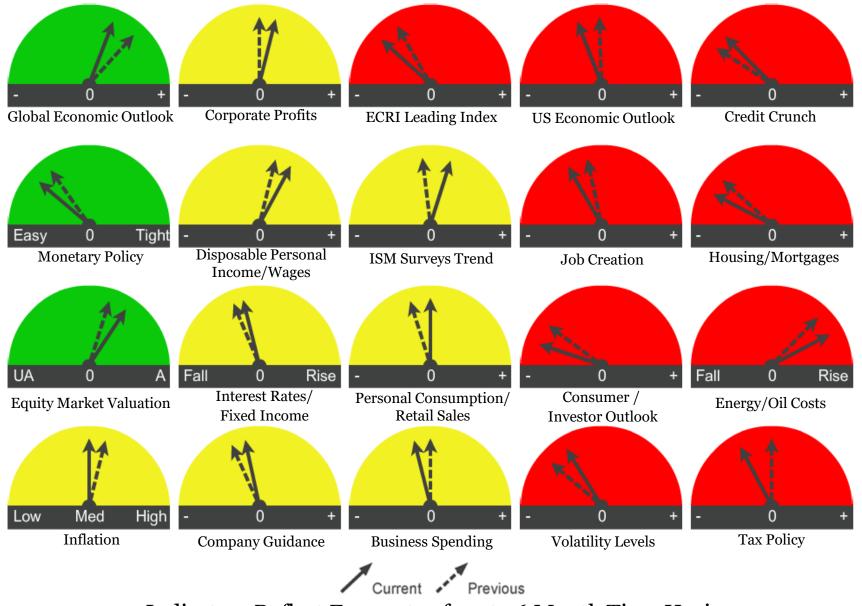
ECONOMIC AND FINANCIAL INDICATORS – JULY 2008



<u>Indicators Reflect Forecasts of a 3 to 6 Month Time Horizon</u>

City National Rochdale

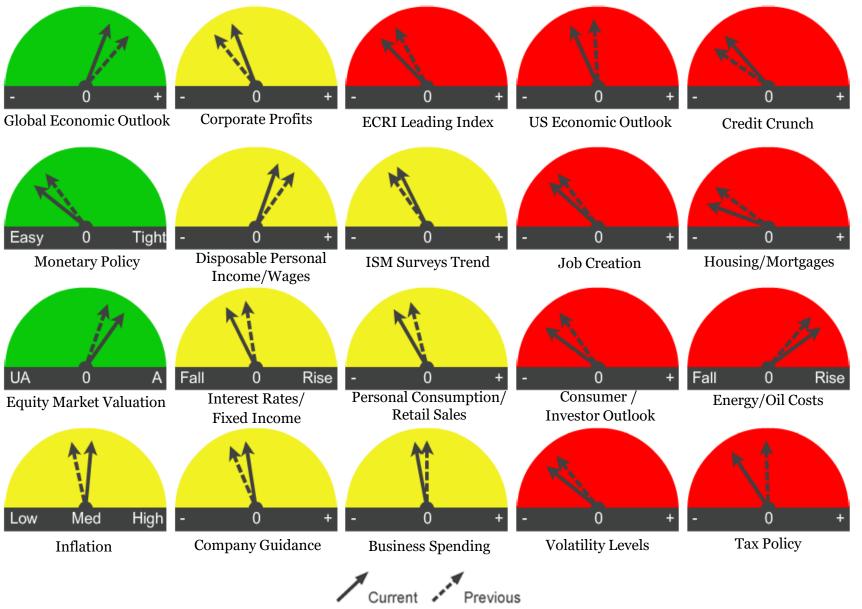
ECONOMIC AND FINANCIAL INDICATORS – JUNE 2008



<u>Indicators Reflect Forecasts of a 3 to 6 Month Time Horizon</u>

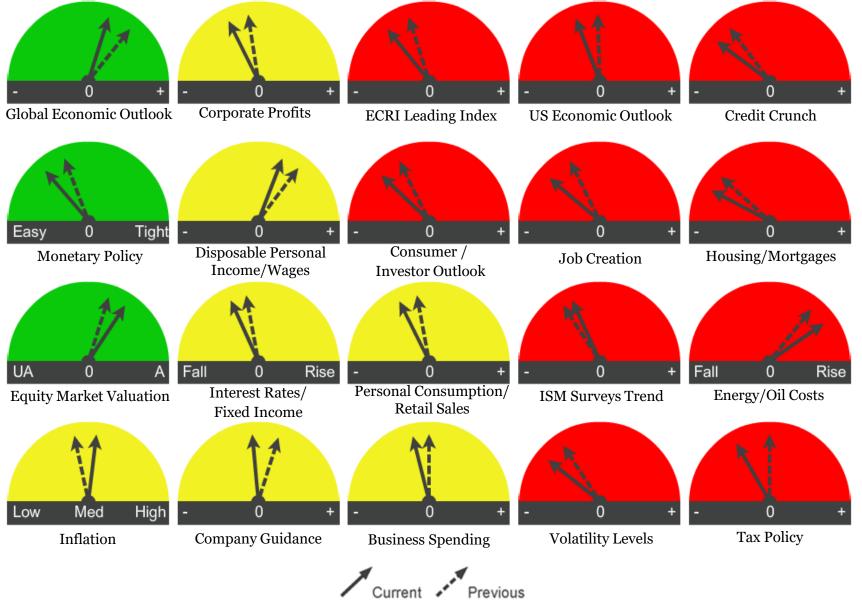
City National Rochdale

ECONOMIC AND FINANCIAL INDICATORS - MAY 2008



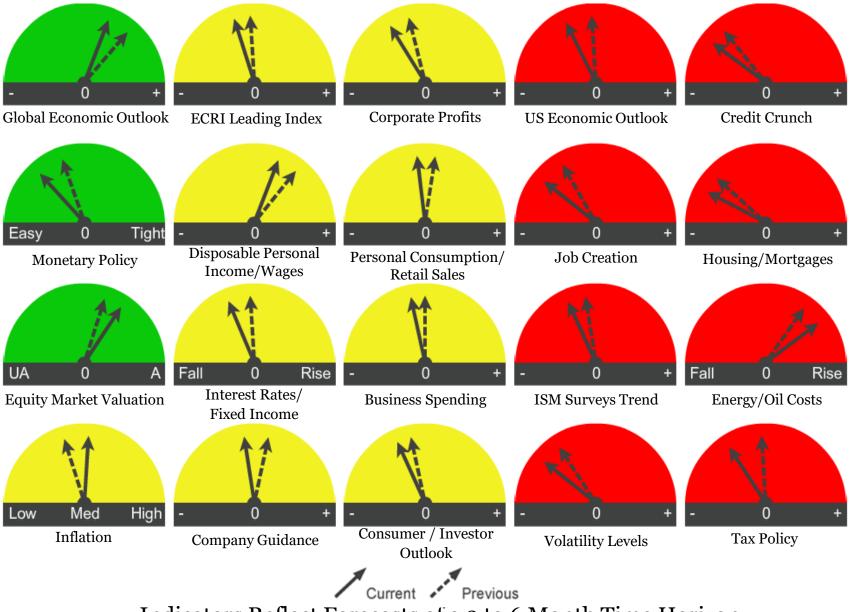
City National Rochdale ______ Indicators Reflect Forecasts of a 3 to 6 Month Time Horizon

ECONOMIC AND FINANCIAL INDICATORS - APRIL 2008



City National Rochdale ______ Indicators Reflect Forecasts of a 3 to 6 Month Time Horizon

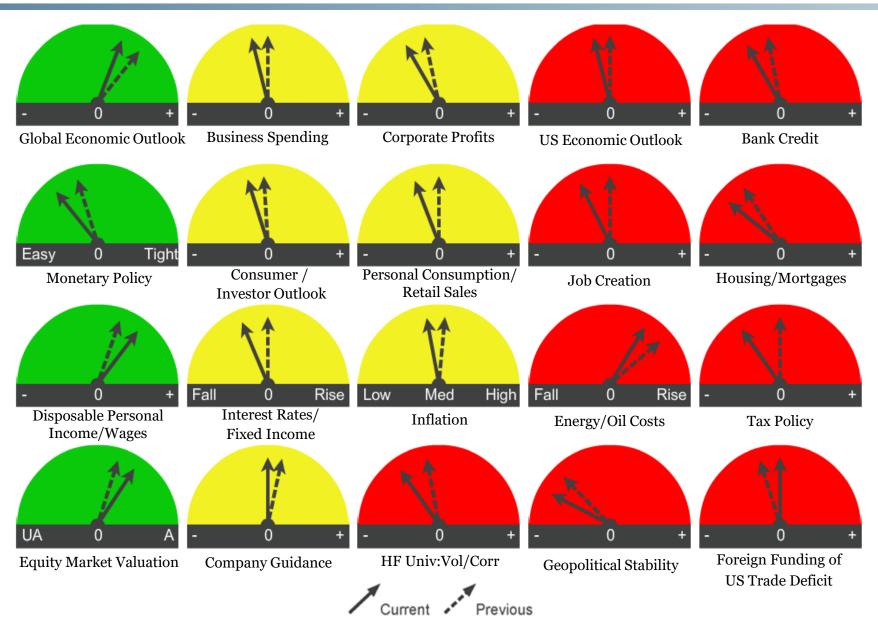
ECONOMIC AND FINANCIAL INDICATORS - MARCH 2008



<u>Indicators Reflect Forecasts of a 3 to 6 Month Time Horizon</u>

City National Rochdale

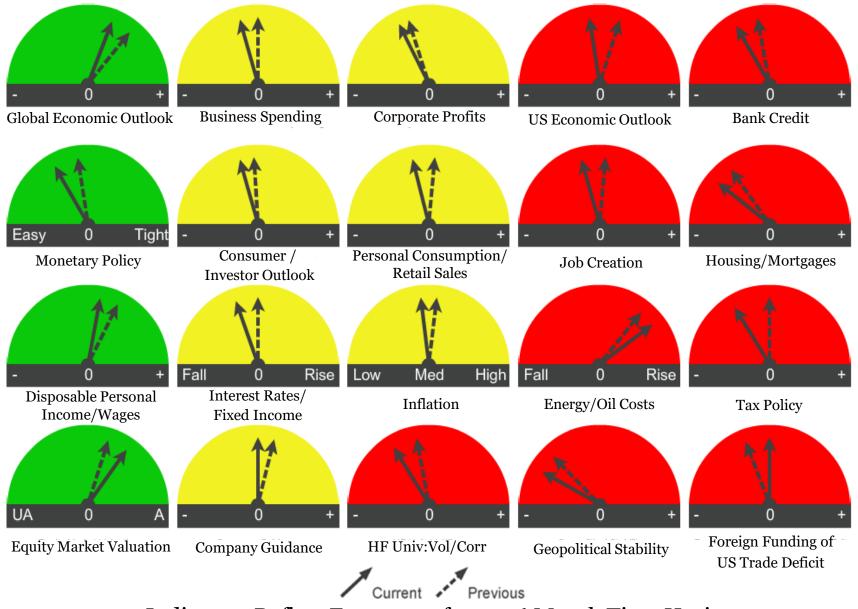
ECONOMIC AND FINANCIAL INDICATORS - FEBRUARY 2008



<u>Indicators Reflect Forecasts of a 3 to 6 Month Time Horizon</u>

City National Rochdale

ECONOMIC AND FINANCIAL INDICATORS – JANUARY 2008



<u>Indicators Reflect Forecasts of a 3 to 6 Month Time Horizon</u>

City National Rochdale

Important Disclosures

The information presented does not involve the rendering of personalized investment, financial, legal or tax advice. This presentation is not an offer to buy or sell, or a solicitation of any offer to buy or sell any of the securities mentioned herein.

Certain statements contained herein may constitute projections, forecasts and other forward looking statements, which do not reflect actual results and are based primarily upon a hypothetical set of assumptions applied to certain historical financial information. Certain information has been provided by third-party sources and, although believed to be reliable, it has not been independently verified and its accuracy or completeness cannot be guaranteed.

Any opinions, projections, forecasts, and forward-looking statements presented herein are valid as of the date of this document and are subject to change.

The indicators reflect forecasts of a 6 to 9 month time horizon. The colors of each indicator, as well as the direction of the arrows represent our positive/negative/neutral view for each indicator. Thus, arrows directed towards the (+) sign represents a positive view which in turn makes it green. Arrows directed towards the (-) sign represents a negative view which in turn makes it red. Arrows that land in the middle of the indicator, in line with the (0), represents a neutral view which in turn makes it yellow. All of these indicators combined affect City National Rochdale's overall outlook of the economy.

Past performance is no guarantee of future performance.

For More Information

New York Headquarters

400 Park Avenue New York, NY 10022 212-702-3500

Beverly Hills Headquarters

400 North Roxbury Drive Beverly Hills, CA 90210 310-888-6000

info@cnr.com www.cnr.com