

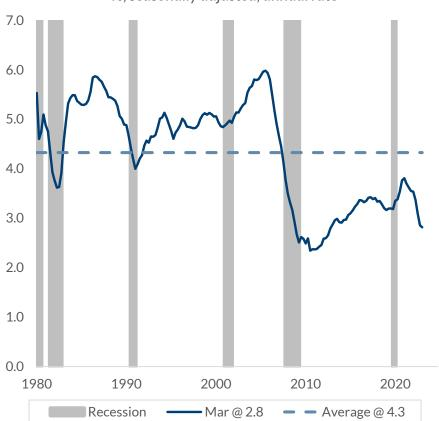
July, 2023

# **Economic Perspectives Video**The Long and Winding Road to Housing Stabilization

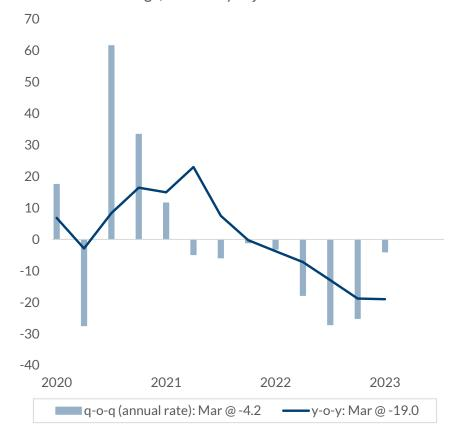
Paul Single, Managing Director & Senior Economist



GDP: Residential Investment as a Percent of GDP %, seasonally adjusted, annual rate

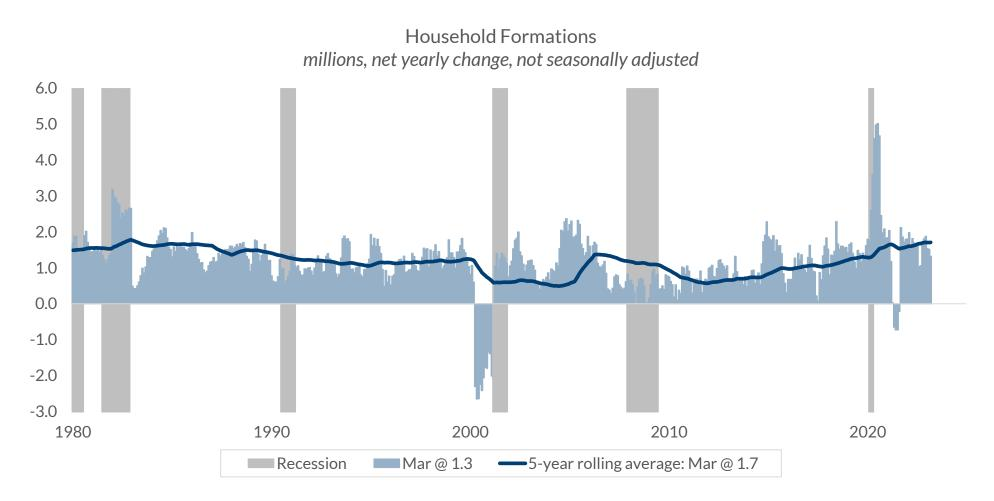


GDP: Residential Investment % change, seasonally adjusted annual rate



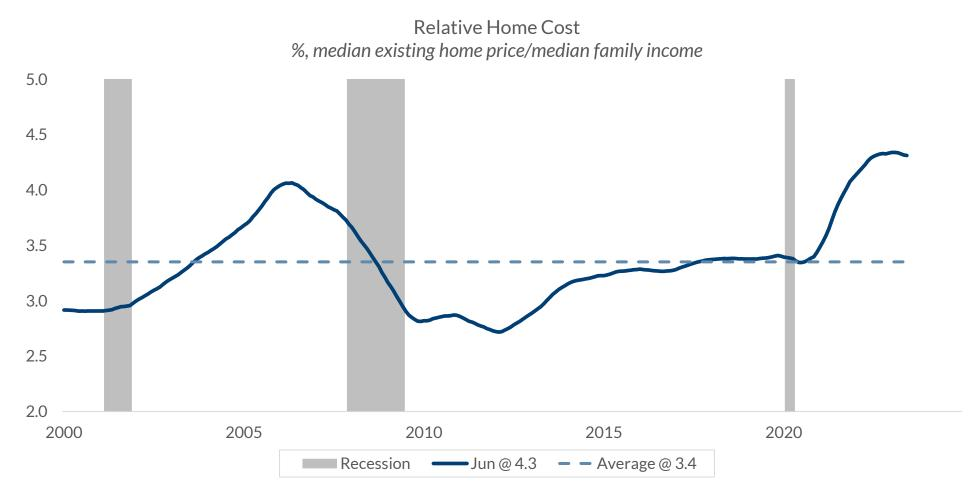
Data current as of July 20, 2023 Source: Bureau of Economic Analysis Information is subject to change and is not a guarantee of future results.





Data current as of July 20, 2023 Source: Bloomberg Intelligence

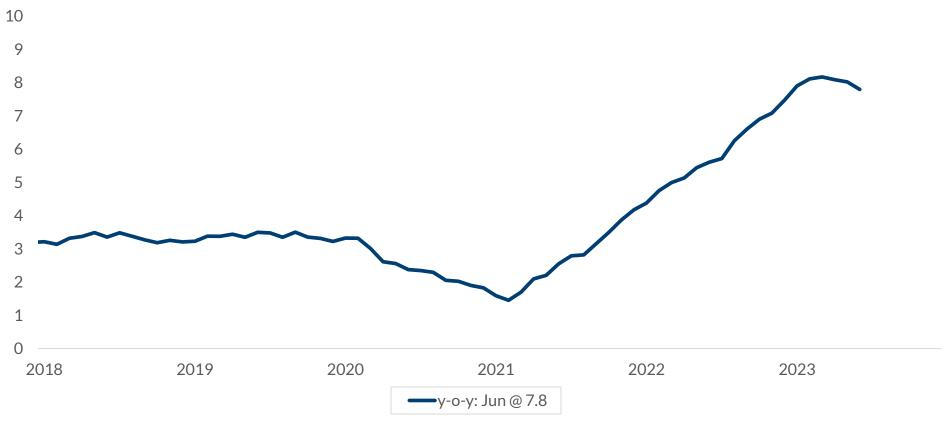




Data current as of July 20, 2023 Source: U.S. Census Bureau, National Association of Realtors Information is subject to change and is not a guarantee of future results.







Data current as of July 20, 2023 Source: Bureau of Labor Statistics



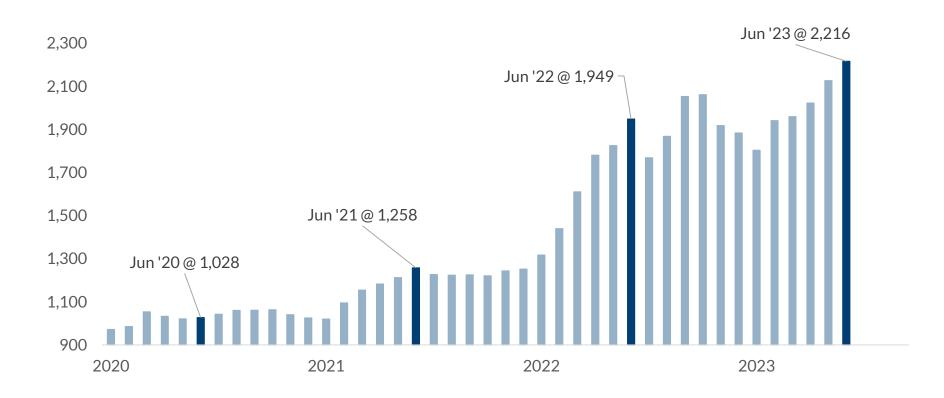




Data current as of July 20, 2023 Source: Freddie Mac Commitment Rate Information is subject to change and is not a guarantee of future results.



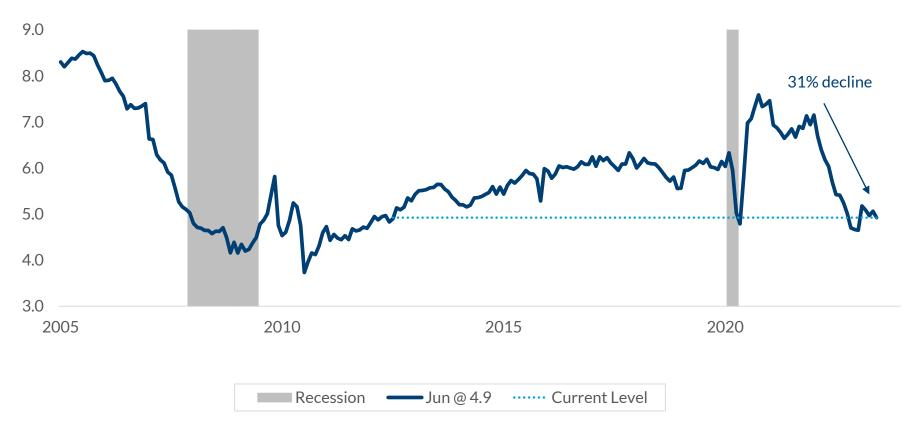
Monthly Mortgage Payment - Median Existing Home \$, 30-year fixed rate mortgage, 80% financing



Data current as of July 20, 2023 Source: National Association of Realtors, Bankrate.com Information is subject to change and is not a guarantee of future results.



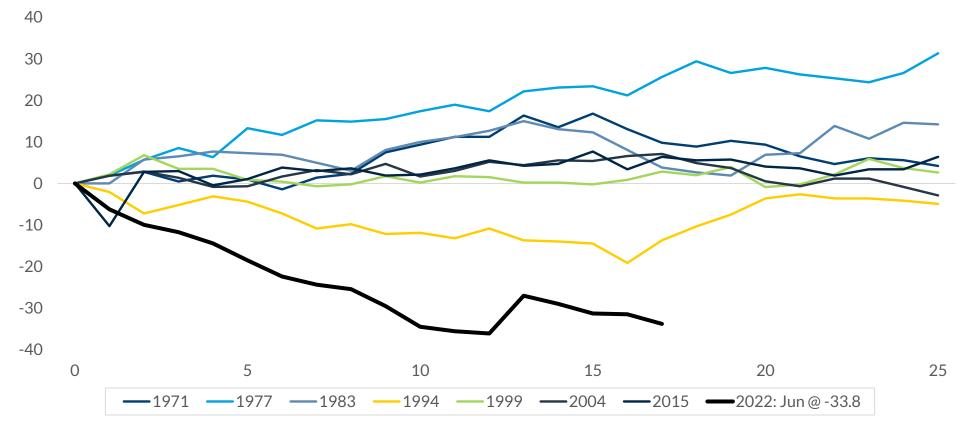
New & Existing Home Sales units, millions, seasonally adjusted annual rate



Data current as of July 20, 2023 Source: U.S. Census Bureau, National Association of Realtors Information is subject to change and is not a guarantee of future results.



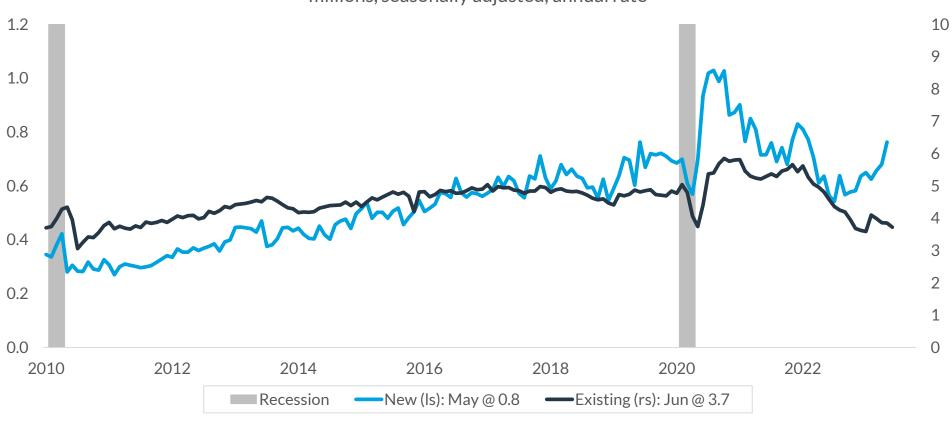
Existing One Family Home Sales cumulative % change since start of Fed hiking cycle



Data current as of July 20, 2023 Source: National Association of Realtors Information is subject to change and is not a guarantee of future results.

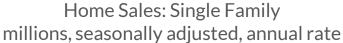


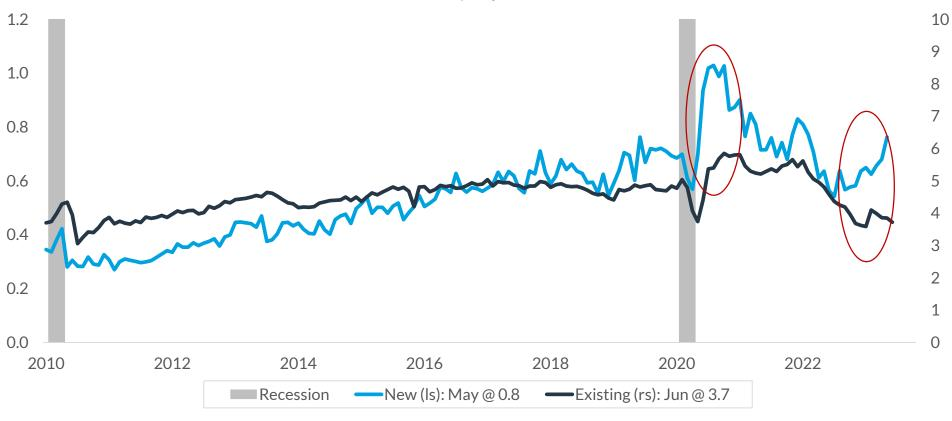
Home Sales: Single Family millions, seasonally adjusted, annual rate



Data current as of July 20, 2023 Source: U.S. Census Bureau, National Association of Realtors Information is subject to change and is not a guarantee of future results.

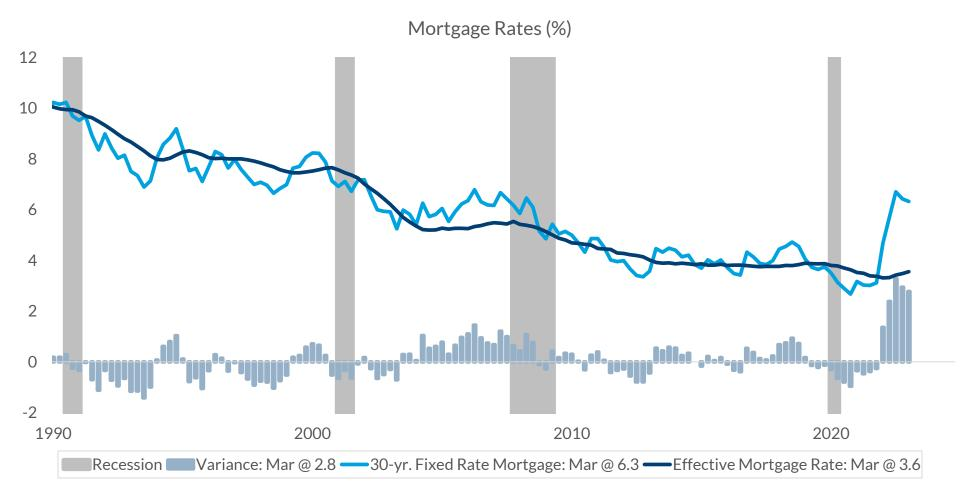






Data current as of July 20, 2023 Source: U.S. Census Bureau, National Association of Realtors Information is subject to change and is not a guarantee of future results.



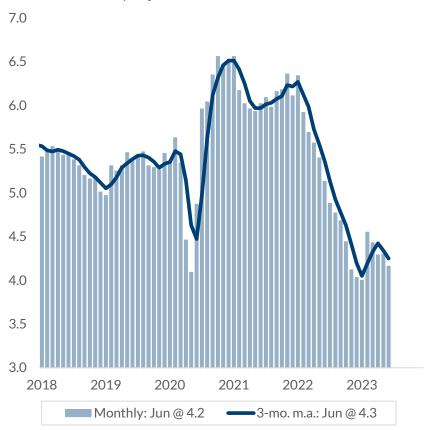


Data current as of July 20, 2023  $\,$ 

Source: Freddie Mac Commitment Rate, Bureau of Economic Analysis Information is subject to change and is not a guarantee of future results.



Existing Home Sales seasonally adjusted annual rate, millions of units



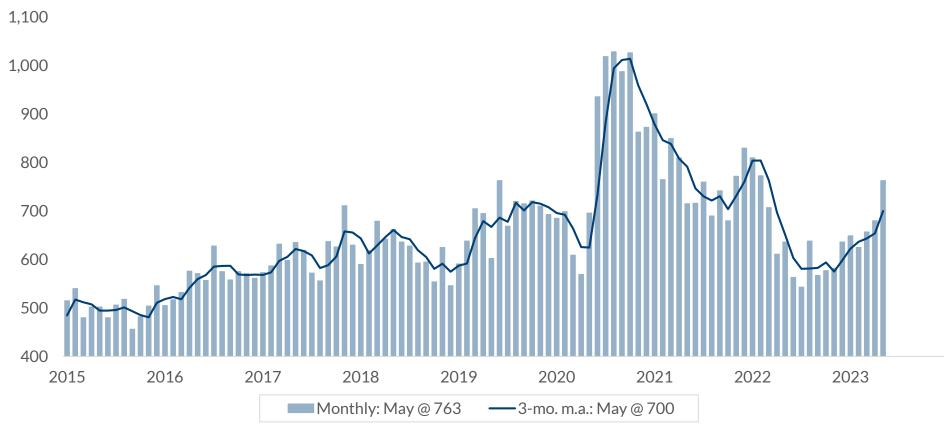
Inventory of Existing Homes for Sale millions, not seasonally adjusted



Data current as of July 20, 2023 Source: U.S. Census Bureau, National Association or Realtors Information is subject to change and is not a guarantee of future results.



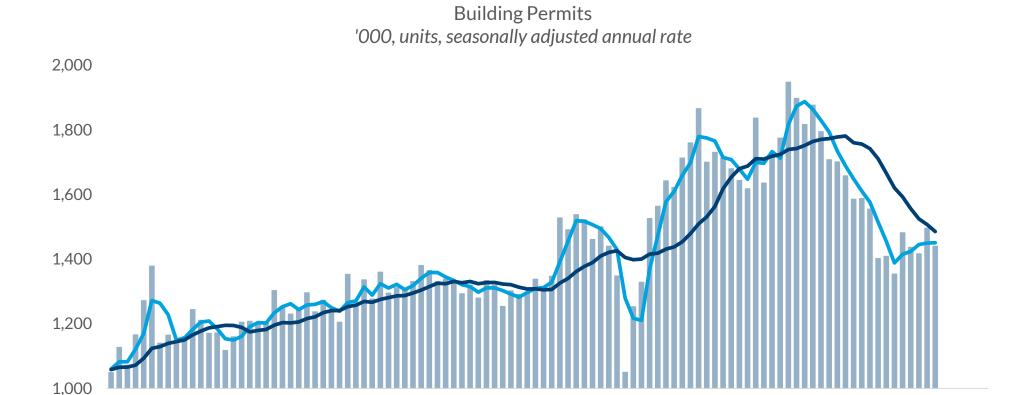




Data current as of July 20, 2023 Source: National Association or Realtors Information is subject to change and is not a guarantee of future results.



2015



Data current as of July 20, 2023 Source: U.S. Census Bureau Information is subject to change and is not a guarantee of future results.

2017

Monthly: Jun @ 1,440

2018

2016



2019

-3-mo. m.a.: Jun @ 1,451

2020

2021

—12-mo. m.a.: Jun @ 1,485

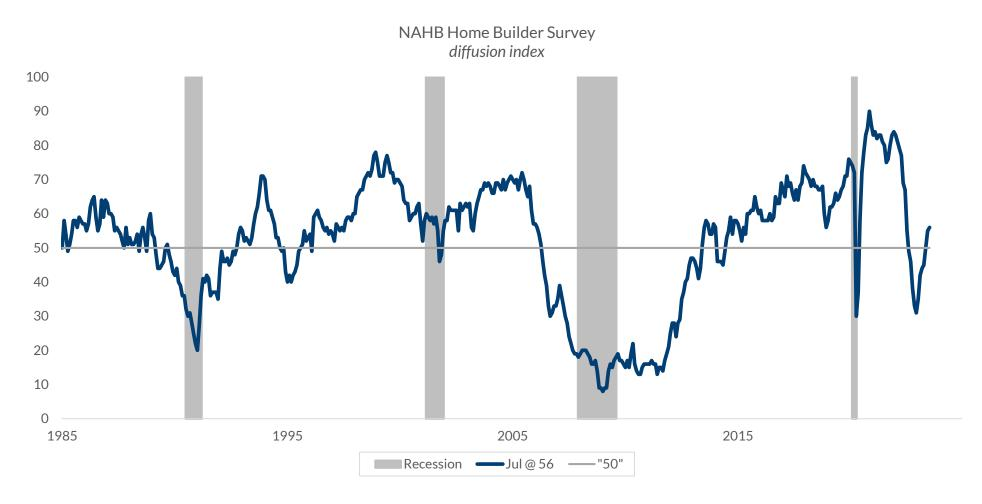
2022

2023



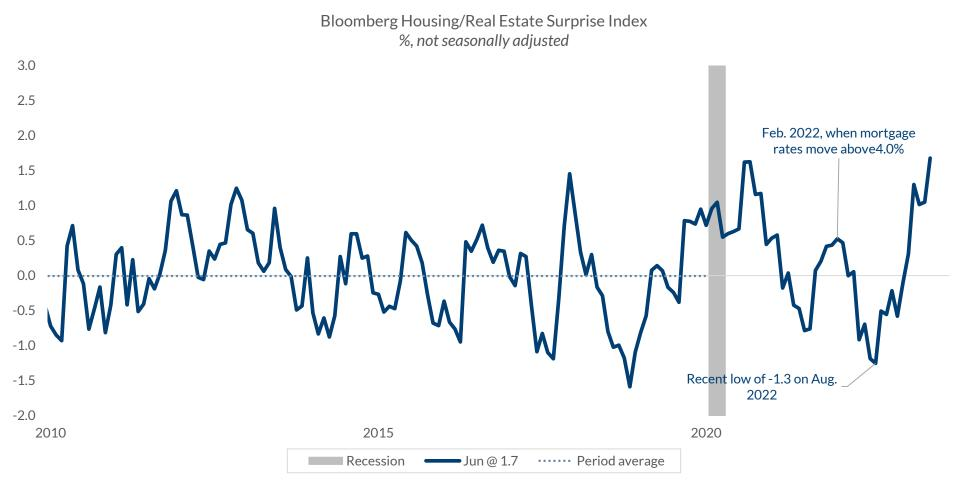
Data current as of July 20, 2023 Source: Chicago Mercantile Exchange Information is subject to change and is not a guarantee of future results.





Data current as of July 20, 2023 Source: National Association of Home Builders Information is subject to change and is not a guarantee of future results.

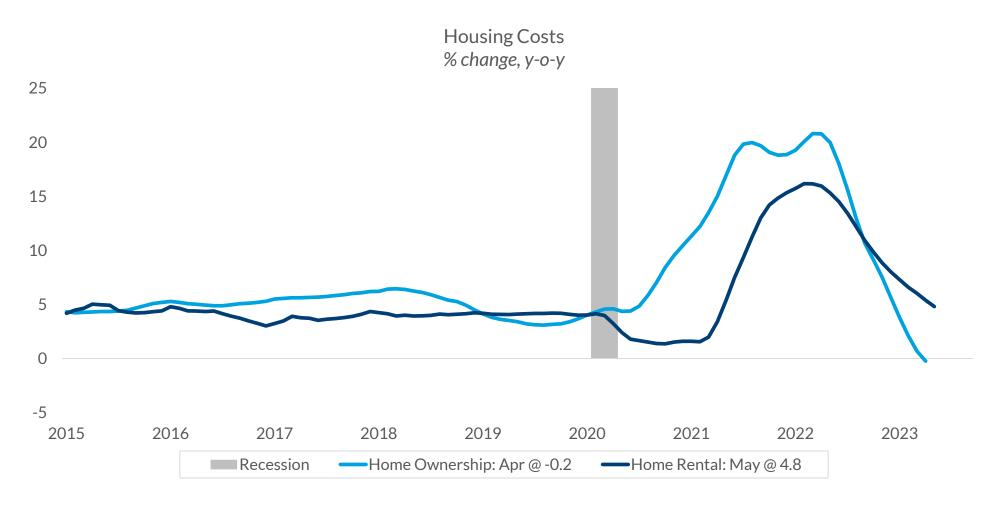




Data current as of July 20, 2023

Source: Bloomberg



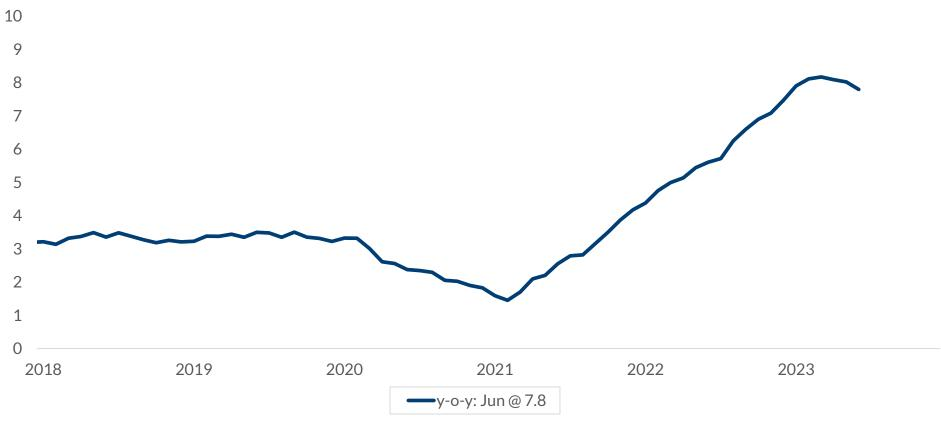


Data current as of July 20, 2023

Source: S&P CoreLogic Case-Shiller, Zillow, Inc.



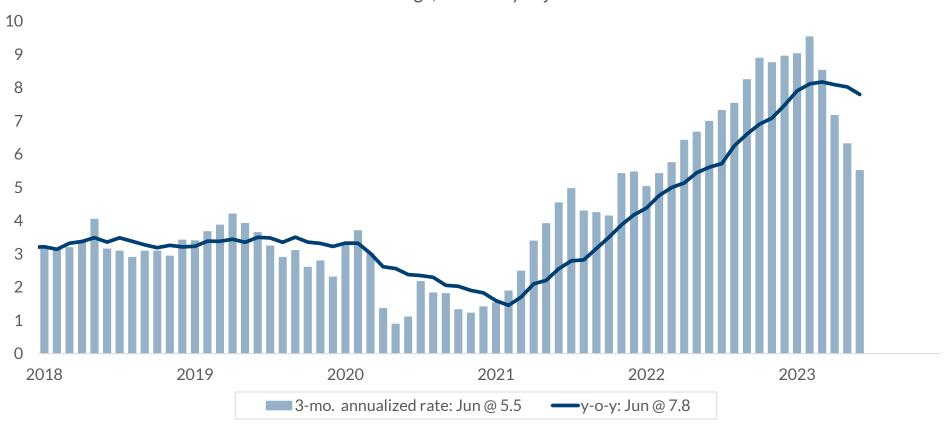




Data current as of July 20, 2023 Source: Bureau of Labor Statistics Information is subject to change and is not a guarantee of future results.



CPI - Shelter % change, seasonally adjusted



Data current as of July 20, 2023 Source: Bureau of Labor Statistics



### **Important Information**

The information presented does not involve the rendering of personalized investment, financial, legal, or tax advice. This presentation is not an offer to buy or sell, or a solicitation of any offer to buy or sell any of the securities mentioned herein.

Certain statements contained herein may constitute projections, forecasts and other forward-looking statements, which do not reflect actual results and are based primarily upon a hypothetical set of assumptions applied to certain historical financial information. Viewers are cautioned that such forward-looking statements are not a guarantee of future results, involve risks and uncertainties, and actual results may differ materially from those statements. Certain information has been provided by third-party sources and, although believed to be reliable, it has not been independently verified and its accuracy or completeness cannot be guaranteed.

Any opinions, projections, forecasts, and forward-looking statements presented herein are valid as of the date of this video's distribution and are subject to change.

Past performance or performance based upon assumptions is no guarantee of future results.

All investing is subject to risk, including the possible loss of the money you invest. As with any investment strategy, there is no guarantee that investment objectives will be met and investors may lose money. Diversification does not ensure a profit or protect against a loss in a declining market.

City National Rochdale, LLC, is a SEC-registered investment adviser and wholly owned subsidiary of City National Bank. Registration as an investment adviser does not imply any level of skill or expertise. City National Bank and City National Rochdale are subsidiaries of Royal Bank of Canada.





New York Headquarters 400 Park Avenue New York, NY 10022 212-702-3500

Beverly Hills Headquarters 400 North Roxbury Drive Beverly Hills, CA 90210 310-888-6000

